



ANNUAL REPORT

2021-22

Registered Office KIFS Housing Finance Limited

B-81, Pariseema Complex, C. G. Road, Ellisbridge, Ahmedabad -380006 Gujarat, India.

Corporate Office KIFS Housing Finance Limited

C-902, Lotus Park, Graham Firth Compound, Western Express Highway, Goregaon - E, Mumbai - 400063









Business meets







Celebrations















CUSTOMER SATISFACTION - OUR PRIDE



"A customer is the king and the most important visitor on our premises."



*pictures shown are for representation purpose only.

Your Company maintains high levels of transparency in its interactions with customers and this has helped it to increase customer satisfaction and loyalty. It aims to maintain high levels of customer service and its customer centric approach has been a key driver of its growth.



CONTENTS

Sr. No.	Topic	Page No.
1	Key Performance Highlights	5
2	Branch Network – Expanding footprint across India	6
3	Board of Directors	7
4	Corporate Information	9
5	Directors' Report	12
6	Extract of Annual Return (Annexure-I)	30
7	AOC-2 (Annexure-II)	41
8	Annual Report on Corporate Social Responsibility Activities (Annexure-III)	43
9	Disclosure as to remuneration (Annexure-IV)	48
10	Management Discussion & Analysis Report (Annexure-V)	50
11	Secretarial Audit Report in MR-3 (Annexure-VI)	54
12	Independent Auditors Report	58
13	Financial Statements for FY 2021-2022	71
14	Notice of 7 th Annual General Meeting	129



KEY PERFORMANCE HIGHLIGHTS

BRANCHES

FY 21-22 | FY 20-21 75 | 42

EMPLOYEES

FY 21-22 | FY 20-21 373 | 275

NET PROFIT

FY 21-22 | FY 20-21 12.83 Cr. | 17.68 Cr.

CAPITAL ADEQUACY RATIO

FY 21-22 | FY 20-21 90.54% | 81.60%

DISBURSEMENT

FY 21-22 | FY 20-21 134.52 Cr. | 212.08 Cr.

NON PERFORMING ASSET

FY 21-22 | FY 20-21 1.08% | 0.81%

CUMULATIVE DISBURSEMENT

FY 21-22 | FY 20-21 NUMBER 7997 | 6553 AMOUNT 745.47 Cr. | 610.95 Cr.

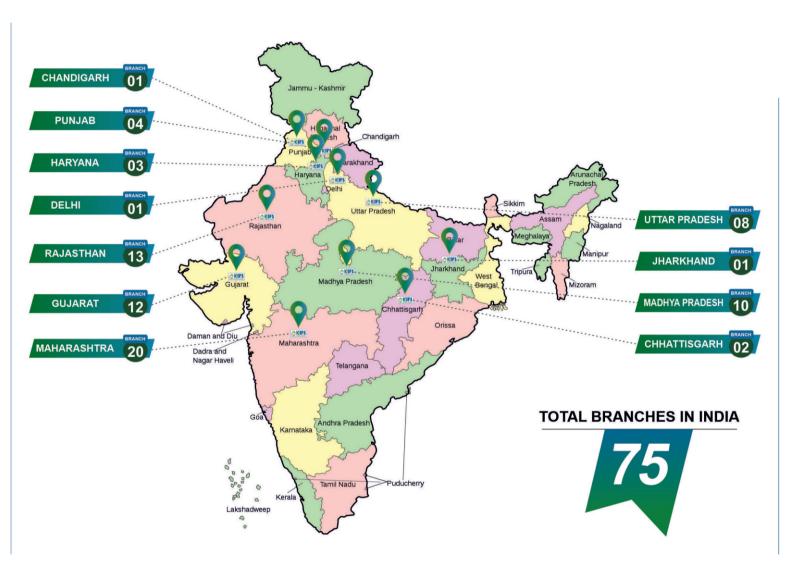
ASSET UNDER MANAGEMENT

FY 21-22 | FY 20-21 AMOUNT 491.31 Cr. | 451.22 Cr.



EXPANDING FOOTPRINT ACROSS INDIA

KIFS NETWORK





BOARD OF DIRECTORS



Shri. Rajesh Khandwala Managing Director and Chairman

Shri. Rajesh Khandwala is a visionary and founder of the Khandwala Group. He is a Commerce Graduate having experience of over three decades in Capital Market activities. He is a dominant figure in Gujarat Capital Market and has contributed greatly to the Group's rise. With his support in the business of housing finance, he is taking up the Company to the new heights.



Shri. Vimal Khandwala Managing Director

Shri. Vimal Khandwala is a Commerce Graduate and has deep operational knowledge of more than 20 years in Capital Market activities. Mr. Khandwala keeps providing the group with the much needed controls for efficient business operations and with his support the business of the Company is operating in an organized manner.



Shri. Padmanabh Vora Independent Director

Shri. Padmanabh Vora, holds a Bachelor's degree in Commerce and is a Chartered Accountant by profession. Mr. Vora is an eminent person in banking and financial markets. He is a member of the Institute of Chartered Accountants of India and Associate of Indian Institute of Bankers and has over 40 years experience in finance, banking and management. He had been a Chairman of National Housing Bank, the Regulatory body for Housing Finance Companies in India for 5 years (1996 – 2001). He evidently has an eminent background and experience which is suitable for NBFC's, mainly housing finance.





Smt. Bhavna Desai Independent Director

Smt. Bhavna Desai is a Bachelor in Commerce from Mumbai University having over two decades of experience in shares and security market activities. She was associated as a partner with a firm M/s G. B. Desai which is engaged in the business of dealing with securities and presently, she is associated with Companies like Godawari Power and Ispat Limited, Godawari Green Energy Limited, Ardent Steel Limited and Hirra Ferro Alloys Limited in the capacity of Independent Women Director.



Shri. Kartik Mehta Non- Executive Director

Shri. Kartik Mehta is a qualified Chartered Accountant from Institute of Chartered Accountants of India and a member of the Institute of Cost Accountant of India. He is also qualified Certified Financial Planner. He is a Career banker with more than 27 years of experience in the banking and the financial services industry in India. He has worked across various functions including corporate finance, treasury management, retail banking and distribution, agriculture credit and priority sector and micro finance during his banking career. Over the last couple of years, he has been associated as a Micro Finance practitioner and has extensively worked in the western geographies of India.



Smt. Purvi Bhavsar Non- Executive Director

Smt. Purvi Bhavsar has won several awards and accolades during her professional career including the "Leading women in Telecom" for the year 2010. She has over 25 years of diverse experience in the financial services and telecom industries. Starting her career with Kotak Mahindra Finance Ltd. She has worked in various functions including corporate finance, retail, banking, channel management, distribution and sale with Apple Industries, HDFC Bank, ICICI Bank and Vodafone. Ms. Bhavsar was one of the selected few within ICICI who was identified for a fast track career development. Prior to working in Micro Finance, she was also the regional head in Mumbai looking after the liability business of more than 5000 crores in her territory and handling over fifty branches and leading a team of over 500 employees.



CORPORATE INFORMATION

A. COMPANY DETAILS

CIN: U65922GJ2015PLC085079

Reg. No.: DOR-00145 dated August 12, 2020 issued by the Reserve Bank of India in lieu of

COR No. 10.0145.16 dated October 27, 2016 issued by the National Housing Bank

LEI No.: 335800358RJYD5ZDXQ31

Website: www.kifshousing.com

B. REGISTERED & CORPORATE OFFICE ADDRESS

Registered Office: B-81, Pariseema Complex, C. G. Road, Ellisbridge,

Ahmedabad - 380006, Gujarat, India

Corporate Office: C-902, Lotus Corporate Park, Graham Firth Compound,

Western Express Highway, Goregaon (East), Mumbai- 400063

C. BOARD OF DIRECTORS

Shri. Rajesh Khandwala, Chairman & Managing Director

Shri. Vimal Khandwala, Managing Director

Shri. Padmanabh Vora, Independent Director

Smt. Bhavna Desai, Independent Director

Shri. Kartik Mehta, Non-Executive Director

Smt. Purvi Bhavsar, Non- Executive Director

D. DETAILS OF COMMITTEES

Audit Committee

Shri. Padmanabh Vora, Chairman

Shri. Vimal Khandwala, Member

Smt. Purvi Bhavsar, Member

Shri, Kartik Mehta, Member

Smt. Bhavna Desai, Member

CSR Committee

Shri. Vimal Khandwala, Chairman

Shri. Rajesh Khandwala, Member

Shri. Padmanabh Vora, Member



Asset Liability Committee

Shri. Vimal Khandwala, Chairman

Shri. Rajesh Khandwala, Member

Shri. Padmanabh Vora, Member

Shri. Avinash Srivastava, Member

Shri. Gundopant Salokhe, Member

IT Strategy Committee

Shri. Padmanabh Vora, Chairman

Shri. Vimal Khandwala, Member

Shri. Gundopant Salokhe, Member

Shri. Avinash Srivastava, Member

Nomination and Remuneration Committee

Shri. Padmanabh Vora, Chairman

Shri. Kartik Mehta, Member

Shri. Rajesh Khandwala, Member

Shri. Vimal Khandwala, Member

Smt. Purvi Bhavsar, Member

Smt. Bhavna Desai, Member

Risk Management Committee

Shri. Vimal Khandwala, Chairman

Shri. Avinash Srivastava, Member

Shri. Binu Pillai, Member

Shri. Gundopant Salokhe, Member

Smt. Tejal Gala, Member

Customer Grievance Redressal Committee

Shri. Vimal Khandwala, Chairman

Shri. Kushal Khandwala, Member

Shri. Avinash Srivastava, Member

Shri. Binu Pillai, Member

Shri. Dharmendra Doshi, Member

Shri. Gundopant Salokhe, Member

Investment Committee

Shri. Vimal Khandwala, Chairman

Shri. Rajesh Khandwala, Member

Shri, PadmanabhVora, Member

Shri. Kartik Mehta, Member

Wilful defaulter Identification Committee

Shri. Vimal Khandwala, Chairman

Shri. Rajesh Khandwala, Member

Shri. Kushal Khandwala, Member

Shri. Avinash Srivastava, Member

Shri. Harish Dwivedi, Member

Wilful defaulter Review Committee

Shri. Rajesh Khandwala, Chairman

Shri. Vimal Khandwala, Member

Shri. PadmanabhVora, Member

Smt. Bhavna Desai, Member

E. KEY MANAGERIAL PERSONNEL

Shri. Deepak Kumar Ajmera, Chief Financial Officer (resigned with effect from March 07, 2022).

Smt. Tejal Gunjan Gala, Company Secretary and Compliance Officer.



F. BANKS

National Housing Bank	AU Small Finance Bank Limited
State Bank of India	South Indian Bank
Federal Bank Limited	Bank of Baroda
IDBI Limited	Canara Bank
Karur Vysya Bank Limited	Punjab National Bank

G. STATUTORY AUDITORS

M/s Manubhai& Shah LLP, Chartered Accountants

FRN: 106041W/W100136

H. INTERNAL/ OPEARTIONAL AUDITORS

M/s Sanjay Vastupal & Co, Chartered Accountants

FRN: 109187W

I. SECRETARIAL AUDITOR

M/s Kiran Doshi & Co., Company Secretaries

COP No: 9890

J. REGISTRAR & TRANSFER AGENT

NSDL Database Management Limited ("NDML")

CIN: U72400MH2004PLC147094

K. DEBENTURE TRUSTEE

Vistra ITCL (India) Limited

CIN: U66020MH1995PLC095507



DIRECTORS' REPORT

Dear Members,

The Board of Directors of your Company have great pleasure in presenting the 7th Annual Report together with the Audited Financial Statements for the financial year ended March 31, 2022.

FINANCIAL RESULTS

The summary of financial performance of the Company for the year are as under:

(Rupees in Crores except EPS)

Particulars	2021-22	2020-21
Total Revenue from Operations	65.35	58.16
Total Expenditure	49.16	36.03
Profit / (Loss) before provision for tax	16.19	22.13
Tax Expense	3.36	4.45
Net Profit / (Loss) after tax	12.83	17.68
Other comprehensive income/(loss)	0.22	0.01
Total Comprehensive Income	13.05	17.69
Earnings / (Loss) per Share (Basic & Diluted)	0.51	0.71

PERFORMANCE REVIEW

The Company's gross income for the financial year ended March 31, 2022 increased to Rs. 65.35 crore as compared to Rs. 58.16 crore in the previous financial year thereby registering an increase of 12%. The profit before tax of the Company is Rs. 16.19 crore during the year. The net profit for the year is Rs. 12.83 crore Asset Under Management (AUM) were at Rs. 491.31 crore as at March 31, 2022 as against Rs. 451.22 crore as at March 31, 2021.

DIVIDEND

In view of the planned business growth, your Directors deem it proper to preserve the resources of the Company for its activities and therefore, do not propose any dividend for the financial year ended March 31, 2022. The Directors also inform that the Company has not declared any interim dividend during the year.

ACCOUNTING METHOD

The Financial Statements of the Company have been prepared in accordance with the Indian Accounting Standards as per the Companies (Indian Accounting Standards) Rules, 2015 as amended and notified under Section 133 of the Companies Act, 2013 and other provisions of the Act. The details of the accounting treatment followed during the financial year are mentioned in Notes to Financial Statement.



MATERIAL CHANGES AND COMMITMENTS AFFECTING THE FINANCIAL POSITION OF THE COMPANY

No material changes and commitments affecting the financial position of the Company occurred during and at end of the financial year to which these financial statements relate on the date of this report.

CHANGE IN NATURE OF BUSINESS

There was no change in the nature of the business of the Company.

PUBLIC DEPOSITS

In accordance with the National Housing Bank Act, 1987, your Company is a non-deposit taking Housing Finance Company and had declared that it has not and shall not accept deposit as per the terms and conditions of the registration provided by National Housing Bank.

IMPACT OF COVID-19

The year gone by (FY 21-22) has been a mixed bag for us in terms of hits & misses. The stress on cash flows of borrowers caused by the pandemic also renewed demand for restructuring. The restructured book is expected to reduce slightly, driven by recoveries and slippages. Your Company had made improvement in cash flows through loan repayment from its borrowers, monetization of assets and further reduction in overhead expenditure. Pandemic's hard impact on the affordable buyer class and growing demand for additional space in homes due to Work from Home are the key reasons for the change in homebuyer's trend.

The Company referring to its 'Business Continuity Plan' and 'Risk Management Framework' managed to minimize the impact of the pandemic on its employees and ensured that the Company remains operational. The Company had implemented 'work from home policy' to ensure that employees stay safe and business remains operational. Our primary focus is the health and safety of our staff and ensuring the continuity of our operations. Pursuant to Notifications issued by the Reserve Bank of India (RBI) in respect of COVID-19 - Regulatory Package, the Company gave borrowers an option to defer their EMI's/Moratorium.

Despite all economic challenges faced by the Company, your Company continued to drive business/operations improvement through structured plans and digitization wherever possible. This enabled the Company to maintain its profitable growth even in the prevailing situation/conditions.

However, since opening up of the economy, all have seen their collection efficiencies gradually returning to pre-COVID levels. Adapting to the restrictions of the imposed lockdowns, Banks, NBFCs and HFCs are ramping up their digital initiatives in order to keep up the loan book growth and to attend to the customer requirements.

REVIEW OF BUSINESS & OPERATIONS OF THE COMPANY

Your Company is registered as a Housing Finance Company ("HFC") with National Housing Bank ("NHB") and Reserve Bank of India to carry out the housing finance activities in India. KHFL continues to focus on affordable housing segment, catering specially to the aspirations of low and middle-income Indian families who dream to own their homes. It is engaged in on-lending business for Retail housing loans to customers belonging to Middle Income Group (MIG) & Low Income Group (LIG). Company's 100% portfolio is retail and organic i.e. NIL bought portfolio and NIL builder loan.

The Business profile of KHFL is majorly tilted towards formal, salaried category as compared to informal and self- employed segment, which is low risk customer profile with an average ticket size of Rs. 9.04 Lakhs hence over all NPA risk for KHFL remains low.



FOIR & LTV Ratios Band

Average FOIR and LTV of all customers is 42% and 54% respectively.

Our product wise yield in home loan sector is 12.80% and Non Home Loan sector is 15.41%.

We received subsidy for 27% of Home Loan portfolio as on March 31, 2022.

Penetration towards direct sourcing with a healthy mix of Business Associates who made our presence strong in every hook & corner of the city is our driving force. Conscious Profile & Product mix of the portfolio helped us to keep our delinquency in control.

Your Company has recorded an income of Rs. 65.35 crore as against Rs. 58.16 crore in the previous year and the profit after tax is Rs. 12.83 crore.

HOLDING COMPANY

The Company does not have any holding Company, subsidiaries, Associates or Joint Ventures.

TRANSFER OF UNCLAIMED DIVIDEND TO INVESTOR EDUCATION AND PROTECTION FUND

Since your Directors have neither declared any interim dividend during the year under review nor recommended any final dividend, there is no unpaid dividend of earlier years which has been transferred or due to be transferred to Investor Education and Protection Fund during the year.

TRANSFER TO RESERVES

During the year under review, your Company has transferred Rs. 2.98 crore to Statutory Reserve as required under section 29C of National Housing Bank Act, 1987 equivalent to 20% of profit after tax or deduction claimed u/s 36(1)(viii) of Income Tax Act, 1961, whichever is higher.

CAPITAL STRUCTURE

During the year under review, there has been no change in authorized, subscribed and paid-up Capital of your Company.

The capital structure of the company is as follows:

Share Capital	Amount (in Rs.)
Authorized Share Capital (250,000,000 Equity Shares of Rs. 10 each) as on March 31, 2022	250,00,00,000
Issued, Subscribed and Paid- up Capital as on March 31, 2022 (249,986,452 Equity Shares of Rs. 10 each)	249,98,64,520
Less -Share issue cost	47,50,000
Total share capital after IND AS adjustments	249,51,14,520



DIRECTORS

The Composition of Board are as under:-

Sr. No.	Name of the Directors	DIN	Designation	Appointment Date	Tenure
1	Shri. Rajesh Parmanand Khandwala	00477673	Chairman & Managing Director (Executive)	November 16, 2015	5.5 years
2	Shri. Vimal Parmanand Khandwala	00477768	Managing Director (Executive)	November 16, 2015	5.5 years
3	Shri. Padmanabh Pundrikray Vora	00003192	Independent Director (Non-Executive)	March 04, 2016	5 years
4	Smt. Bhavna Govindbhai Desai	06893242	Independent Director (Non-Executive)	December 01, 2020	1.4 years
5	Shri. Kartik Shailesh Mehta	02083342	Non-Executive Director	March 04, 2016	5 years
6	Smt. Purvi Jayesh Bhavsar	02102740	Non-Executive Director	March 04, 2016	5 years

There was no appointment and resignation during the year under review.

In accordance with the provisions of the Companies Act, 2013 and Articles of Association of the Company, Smt. Purvi Bhavsar is liable to retire by rotation at the ensuing Annual General Meeting and the Director is eligible for re-appointment.

All the Directors of the Company have confirmed that they satisfy the fit and proper criteria as prescribed under the applicable regulations and that they are not disqualified from being appointed as Directors in terms of Section 164(2) of the Companies Act, 2013.

The Company has received necessary declaration from each Independent Director under Section 149(7) of the Companies Act, 2013 (Act) that they meets the criteria of independence laid down in the Act and SEBI (Listing Obligations and Disclosures Requirements), Regulations 2015 as amended.

The Board is of the opinion that the Independent Directors of the Company possess requisite qualifications, experience and expertise and both the Independent Directors of the Company have registered their names with the data bank created for Independent Directors

The details on the number of board/committee meetings held are provided in the Report of the Directors on Corporate Governance, which forms part of this report.

KEY MANAGERIAL PERSONNEL

Pursuant to the provisions of Section 203 of the Companies Act, 2013 read with Rules made thereunder, following are the Key Managerial Personnel of the Company-

Shri. Rajesh Khandwala - Managing Director

Shri. Vimal Khandwala - Managing Director

* Shri. Deepak Kumar Ajmera - Chief Financial Officer

Smt. Tejal Gala - Company Secretary and Compliance Officer

* During the year under review, Shri. Deepak Kumar Ajmera resigned from the post of Chief Financial Officer with effect from March 07, 2022.

Details of managerial remuneration as required under Rule 5(1) of the Companies (Appointment and Remuneration of Managerial Personnel) Rules, 2014 are forming part of MGT -9 in Annexure I.

EXTRACT OF ANNUAL RETURN

Pursuant to Section 92(3) of the Companies Act, 2013 read with Rule 12(1) of the Companies (Management and Administration) Rules, 2014, an extract of the Annual return as on March 31, 2022 as Annexure I forms part of this report.



The Extract of Annual Return is also available on the website of the Company at https://www.kifshousing.com/annualreturn.html.

PARTICULARS OF CONTRACTS OR ARRANGEMENTS MADE WITH RELATED PARTIES PURSUANT TO SECTION 188 OF THE COMPANIES ACT, 2013

In accordance with the provisions of Section 188 of the Act and rules made thereunder, the transactions entered with related parties are in the ordinary course of business. Some of the transactions are on an arm's length pricing basis and some are not at arm's length basis, the details of which are included in the notes forming part of the financial statements. The particulars of contracts or arrangements with related parties as prescribed in Form No. AOC-2 of the Companies (Accounts) Rules, 2014, is annexed to this report in Annexure II.

The Policy on Related Party Transactions can be accessed at https://www.kifshousing.com/policies.html.

EVALUATION OF PERFORMANCE OF BOARD, ITS COMMITTEES, AND INDIVIDUAL DIRECTORS:

Pursuant to provisions of section 134(3)(e) of the Companies Act, 2013 and Nomination, Remuneration & Evaluation Policy of the Company, the Board of your Company has carried out an annual evaluation of its own performance and that of its Committees as well as reviewed the performance of the Directors individually for financial year 2021-2022. The performance evaluation of the Non-Independent Directors and the Board as a whole, was carried out by the Independent Directors. The Independent Directors also carried out the evaluation of the Chairman of the Company, considering the views of Non-Executive Directors and also assessed the quality, quantity and timeliness of flow of information between the Company Management and the Board that is necessary for the Board to effectively and reasonably perform their duties. The Directors also carried out performance evaluation of the Managing Directors of the Company.

The evaluation was carried out through a rating based structured questionnaires prepared in accordance with guidance note issued by ICSI on performance evaluation, it covered various parameters which were different for different categories of Directors, in all it included questions/pointers with respect to appropriate expertise and experience, integrity, clear mission statements, policies, and strategy formulation and execution, effective organization structure, ensuring that there is management focus on key functions, working relationships, product/service knowledge, personal qualities, leadership, financial planning / performance, external relations, knowledge and skill, participation at Board/Committee Meetings etc.

The Directors have expressed their satisfaction with the parameters of evaluation, the implementation and compliance of the evaluation exercise done.

GENERAL MEETING

The 6th Annual General Meeting of your Company was held on July 01, 2021.

During the year under review, an Extra-ordinary General Meeting was held on November 11, 2021.

BOARD MEETINGS

The size of the Board is commensurate with the size and business of the Company. During the year under review, the Board Meetings were held on June 03, 2021, August 02, 2021, September 29, 2021, October 12, 2021, November 11, 2021, December 27, 2021, January 12, 2022, January 25, 2022, February 09, 2022, March 07, 2022 and March 17, 2022.



The attendance of the Board Members are as follows:

Sr. No.	Name of the Directors	DIN	Designation	No. of Meetings Attended out of 11
1	Shri. Rajesh Khandwala	00477673	Chairman & Managing Director (Executive)	11
2	Shri. Vimal Khandwala	00477768	Managing Director (Executive)	11
3	Shri. Padmanabh Vora	00003192	Independent Director (Non-Executive)	11
4	Smt. Bhavna Desai	06893242	Independent Director (Non-Executive)	04
5	Shri. Kartik Mehta	02083342	Non-Executive Director	03
6	Smt. Purvi Bhavsar	02102740	Non-Executive Director	03

COMMITTEES OF THE BOARD

The Board has constituted the various Committees with specific terms of reference to focus on specific issues and ensure expedient resolution of diverse matters. These inter alia includes Audit Committee, , Nomination and Remuneration Committee, Corporate Social Responsibility Committee, Asset Liability Management Committee, Investment Committee and IT Strategy Committee,

The Committees constituted on the Management level includes Risk Management Committee Customer Grievance Redressal Committee, Wilful Defaulter Identification Committee and Wilful Defaulter Review Committee.

Board level:

Audit Committee
Nomination & Remuneration Committee
Corporate Social Responsibility Committee
Asset Liability Management Committee
Investment Committee
IT Strategy Committee

Management level:

Customer Grievance Redressal Committee
Risk Management Committee
Wilful Defaulter Identification Committee
Wilful Defaulter Review Committee

AUDIT COMMITTEE

During the year under review, the Audit Committee met four times on June 03, 2021, September 29, 2021, November 11, 2021 and February 09, 2022.



The Composition of Committee and the attendance of the Members at the meetings were as under:

Sr. No.	Name of the Committee Members	Position	Designation	No. of Meetings Attended out of 04
1	Shri. Padmanabh Vora	Chairman	Independent Director (Non-Executive)	04
2	Shri. Vimal Khandwala	Member	Managing Director (Executive)	04
3	Smt. Bhavna Desai	Member	Independent Director (Non-Executive)	03
4	Shri. Kartik Mehta	Member	Non-Executive Director	02
5	Smt. Purvi Bhavsar	Member	Non-Executive Director	03

Nomination and Remuneration Committee (NRC)

During the year under review, the Nomination and Remuneration Committee met thrice on June 03, 2021, August 02, 2021 and March 07, 2022.

Sr. No.	Name of the Committee Members	Position	Designation	No. of Meetings Attended out of 03
1	Shri. Padmanabh Vora	Chairman	Independent Director (Non-Executive)	03
2	Shri. Rajesh Khandwala	Member	Chairman & Managing Director (Executive)	03
3	Shri. Vimal Khandwala	Member	Managing Director (Executive)	03
4	Smt. Bhavna Desai	Member	Independent Director (Non-Executive)	01
5	Shri. Kartik Mehta	Member	Non-Executive Director	00
6	Smt. Purvi Bhavsar	Member	Non-Executive Director	01

Corporate Social Responsibility Committee (CSR)

During the year under review, the CSR Committee met once on June 03, 2021.

The Composition of Committee and the attendance of the Members at the meeting were as under:-

Sr. No.	Name of the Committee Members	Position	Designation	No. of Meetings Attended out of 01
1	Shri. Vimal Khandwala	Chairman	Managing Director (Executive)	01
2	Shri. Rajesh Khandwala	Member	Chairman & Managing Director (Executive)	01
3	Shri. Padmanabh Vora	Member	Independent Director (Non-Executive)	01



Asset Liability Management Committee

During the year under review, the Asset Liability Management Committee met four times on June 03, 2021, September 29, 2021, November 11, 2021 and February 09, 2022.

The attendance of the Members at the meeting were as under:-

Sr. No.	Name of the Committee Members	Position	Designation	No. of Meetings Attended out of 04
1	Shri. Vimal Khandwala	Chairman	Managing Director (Executive)	04
2	Shri. Rajesh Khandwala	Member	Chairman & Managing Director (Executive)	04
3	Shri. Padmanabh Vora	Member	Independent Director (Non-Executive)	04
4	*Shri. Avinash Srivastava	Member	Chief Operating Officer	01
5	#Shri. Deepak Kumar Ajmera	Member	Chief Financial Officer	04
6	Shri. Gundopant Salokhe	Member	Chief Information and Technology Officer	04

^{*} inducted on November 11, 2021

Investment Committee

During the year under review, Investment Committee met once on January 12, 2022

Sr. No.	Name of the Committee Members	Position	Designation	No. of Meeting Attended out of 01
1	Shri. Vimal Khandwala	Chairman	Managing Director (Executive)	01
2	Shri. Rajesh Khandwala	Member	Chairman & Managing Director (Executive)	01
3	Shri. Padmanabh Vora	Member	Independent Director (Non-Executive)	01
4	Shri. Kartik Mehta	Member	Non-Executive Director	00

Information Technology Strategy Committee

During the year under review, IT Strategy Committee met two times on September 03, 2021 and March 02, 2022 and the attendance of the Members at the meeting was as under:

Sr. No.	Name of the Committee Members	Position	Designation	No. of Meetings Attended out of 02
1	Shri. Padmanabh Vora	Chairman	Independent Director (Non-Executive)	02
2	Shri. Vimal Khandwala	Member	Managing Director (Executive)	02
3	#Shri. Deepak Kumar Ajmera	Member	Chief Financial Officer	02
4	Shri. Gundopant Salokhe	Member	Chief Information and Technology Officer	02

[#] resigned on March 07, 2022



CORPORATE SOCIAL RESPONSIBILITY INITIATIVES

In accordance with the provisions of Section 135 of the Companies Act, 2013 and the rules framed thereunder, the Company has a Corporate Social Responsibility (CSR) Committee of directors comprising Shri. Vimal Khandwala, Shri. Rajesh Khandwala and Shri. Padmanabh Vora. Mr. Vimal Khandwala is the Chairman of the Committee.

The role of the CSR Committee is to review the CSR Policy, indicate activities to be undertaken by the Company towards CSR and formulate a transparent monitoring mechanism to ensure implementation of projects and activities undertaken by the Company towards CSR Activities.

KHFL was required to spend Rs. 32,66,940/- (rounded off to Rs. 32,67,000/-) towards CSR activities during the year under review. Your Company approved the same and incurred CSR Expenditure of Rs. 18,00,000/-towards Tata Memorial Hospital for treatment of cancer patients, Rs. 6,67,000/- was spent towards Hunger Free Palghar - an initiative by Govardhan Annakshetra, ISKON for free food distribution and Rs. 8,00,000/-was spent towards Bhaktivedanta Hospital & Research Institute for purchasing of necessary medical equipments for the treatment of patients.

Details of the composition of the CSR Committee and the CSR Policy have been provided in the Annual report on Corporate Social Responsibility disclosed in "Annexure III" which forms an integral part of this Board's Report.

The Company's CSR Policy can be accessed at https://www.kifshousing.com/policies.html

REMUNERATION OF DIRECTORS:

As required in the Master Direction - Non-Banking Financial Company - Housing Finance Company (Reserve Bank) Directions, 2021 issued by RBI dated February 17, 2021, the details of all pecuniary relationship or transactions of the non-executive directors vis-à-vis the Company are mentioned below:

During the year under review, sitting fees have been paid to Shri. Padmanabh Vora, Independent Director, Smt. Bhavna Desai, Independent Director, Shri. Kartik Mehta, Non-Executive Director and Smt. Purvi Bhavsar, Non-Executive Director for attending the Board and Committee Meetings. Details of the sitting fees have been provided in the Extract of annual return.

Shri. Rajesh Khandwala and Shri. Vimal Khandwala, Managing Directors do not receive any remuneration or sitting fees from the Company.

DISCLOSURE OF PARTICULARS OF EMPLOYEES AS REQUIRED UNDER RULE 5 (2) OF THE COMPANIES (APPOINTMENT AND REMUNERATION OF MANAGERIAL PERSONNEL) RULES 2014

Being a listed Company, provisions of Rule 5 of the Companies (Appointment and Remuneration of Managerial Personnel) Rules, 2014 are now applicable to your Company.

Disclosure as to Remuneration is attached herewith as Annexure IV and forms part of this report.



STATUTORY AUDITORS

In terms of Section 139 of the Act, M/s Manubhai & Shah LLP (FRN: 106041W/ W100136), Chartered Accountants, were appointed as statutory auditors of the Company to hold office from the conclusion of the 6th AGM of the Company till the conclusion of the 11th AGM. The statutory auditors have confirmed they are not disqualified from continuing as auditors of the Company.

M/s Manubhai & Shah LLP (FRN: 106041W/ W100136), the Statutory Auditors of the Company have audited the books of accounts of the Company for the financial year ended March 31, 2022 and have issued the Auditors Report thereon. The annual accounts of the Company have been prepared on a going concern basis.

As per the provisions of the NHB Notification No. NHB.HFC.CGDIR.1/MD&CEO/2016 and newly notified Master Direction - Non-Banking Financial Company - Housing Finance Company (Reserve Bank) Directions, 2021, partner of the audit firm is being rotated every three years.

Your Directors confirm that the Statutory Audit Report for Financial Year 2021-22 does not contain any qualifications or reservations or adverse remarks.

In terms of the Master Circular - Housing Finance Companies - Auditor's Report (NHB) Directions, 2016, the auditors have also submitted an additional report for FY 2021-22. There were no comments or adverse remarks in the said report.

REPORTING OF FRAUDS BY AUDITORS

During the year under review, the Statutory Auditors have not reported any instance of frauds committed in the Company as per Section 143 (12) of the Companies Act, 2013.

INTERNALFINANCIALCONTROLS

Your Company has an adequate system of internal control procedures which commensurate with the size and nature of business. Detailed procedural manuals are in place to ensure that all the assets are safeguarded, protected against loss and all transactions are authorised, recorded and reported correctly. The internal control systems of the Company are monitored and evaluated by internal auditors and their audit reports are periodically reviewed by the Audit Committee of the Board.

Further, the Company has policies and procedures in place for Internal Financial Control ensuring the orderly and efficient conduct of its business, including adherence to Company's policies, the safeguarding of its assets, the prevention and detection of frauds and errors, the accuracy and completeness of the accounting records, and the timely preparation of reliable financial information.

MANAGEMENT DISCUSSION AND ANALYSIS REPORT

Management's Discussion and Analysis Report, for the year under review, is presented in Annexure V forming part of this Report.

SECRETARIAL AUDITOR

Pursuant to the provisions of Section 204 of the Companies Act, 2013 and Rule 9 of the Companies (Appointment and Remuneration of Managerial Personnel) Rules 2014, your Company had appointed M/s Kiran Doshi & Co., Practicing Company Secretaries (CP. No.: 9890) as Secretarial Auditors to conduct the Secretarial Audit of the Company for the financial year 2021-22.

Your Company has provided all assistance and information to the Secretarial Auditors for conducting their audit. The report of Secretarial Auditors in the prescribed Form MR-3 does not contain any audit observations, and accordingly, explanations or comments by the Board are not required to be provided. The MR-3 is annexed in Annexure VI of this report.



INTERNALAUDITOR

Your Company has appointed Sanjay Vastupal & Co.Chartered Accountants holding Firm Registration No.: 109187W to carry out the financial and operational audit of the Company.

The Company has outsourced and has in place external system which is designed to ensure operational efficiency, accuracy and promptness in financial reporting and compliance with laws and regulations. The internal control system is supported by an Internal Audit team outsourced which is responsible for independently evaluating the adequacy and effectiveness of all internal controls, risk management, governance systems and processes and is manned by team of qualified personnel.

The Internal Audit team during the course of its audit also ascertains the extent of adherence to regulatory guidelines, legal requirements and operational processes and provides timely feedback to the Management for corrective action. Internal Audit Reports are obtained on a quarterly basis, which are reviewed by the Audit Committee and discussed with the Management.

The Risk Management Committee and the Audit Committee periodically review various risks associated with the business of the Company and ensure effectiveness of the internal controls in the Company. The Company's internal control system commensurate with the size and the nature of its operations.

The Financial and Operational Audit Report does not contain any qualifications or reservations or adverse remarks.

RISK MANAGEMENT FRAMEWORK

Your Company is in the lending business hence it faces various risks in its scale of operations. The Company has in place a Risk Management framework so that risks that the Company faces are identified, controlled and priced in a manner that the Company can continue its operations in a profitable and sustainable manner.

The Risk Management Policy is to identify and mitigate elements of risk which in the opinion of the Board may impact the Company and helps to promote risk awareness amongst employees and to integrate risk management within the corporate culture.

Business risk evaluation and management is an ongoing process within the Company. The assessment is periodically done and examined by the Board of Directors of the Company and has delegated responsibility of overseeing Risk Management Framework to the Audit Committee. In order to monitor the Risk in the business and operations, the Risk Management committee was duly constituted as per the provisions under the Companies Act, 2013 and National Housing Bank Guidelines. Your Company follows the best practice for management of credit risk, market risk and operational risk and has put in place a comprehensive Risk Management Policy envisaging a robust risk management programme.

VIGILMECHANISM/WHISTLE BLOWER POLICY

In compliance with the provisions of the Section 177 of the Companies Act, 2013 read with the rules made thereunder, the Whistle-Blower and Vigil Mechanism Policy is formulated as part of the Vigil Mechanism established by the Company for Directors and Employees to report genuine concerns, to provide a secure environment and to encourage employees to report unethical, unlawful or improper practices, acts or activities in the Company and to prohibit managerial personnel from taking any adverse action against those employees who report such practices in good faith.



KHFL is committed to developing a culture where it is safe for all employees to raise concerns about any wrongful conduct. The Company believes in conducting its affairs in a fair and transparent manner by adopting highest standards of professionalism, honesty, integrity and ethical behavior.

The Whistle-Blower and Vigil Mechanism Policy aims to provide a channel to the Directors and employees to report genuine concerns and grievances about victimization, unethical behavior, actual or suspected fraud, violation of the Codes of Conduct or policy. This Policy provides for adequate safeguards against victimization of Directors and employees and also provides direct access to the Chairman of the Audit and Risk Management Committee. The Whistle-Blower Policy/Vigil Mechanism is uploaded on the website of the Company at https://www.kifshousing.com/policies.html.

PARTICULARS OF INVESTMENTS, LOANS & GUARANTEES UNDER SECTION 186 OF COMPANIES ACT, 2013.

As the Company is a Housing Finance Company, the disclosure regarding particulars of the loans made, guarantee given and security provided in the ordinary course of business are exempted under the provisions of Section 186(1) of the Companies Act, 2013.

However, your Company has not given any loan or provided any guarantee or any security or made any investment during the year under review.

DISCLOSURE AS PER THE SEXUAL HARASSMENT OF WOMEN AT WORKPLACE (PREVENTION, PROHIBITION AND REDRESSAL) ACT, 2013

The Company is committed to uphold and maintain the dignity of all it's employees including women employees and it has a policy which provides for protection against sexual harassment of women at workplace and redressal of such complaints through the active Internal Complaint Committee to redress any complaints received in timely and systematic manner.

During the year under review, no such complaints were received.

The policy along with all other required details is placed on the notice board of the Company, the same can be accessed at https://www.kifshousing.com/policies.html.

REGISTRAR & TRANSFER AGENT

Your Company has appointed M/s. NSDL Database Management Limited as the Registrar and Share Transfer Agent.

The shares of your Company had been admitted for dematerialization with National Securities Depository Limited (NSDL) with International Securities Identification Number (ISIN) allotted to the Company is INE0CP101016.

CODE OF CONDUCT

The Board has laid down a Code of Conduct for all the Board members and designated employees of the Company. The Code of Conduct is posted on the website of the Company at https://www.kifshousing.com/policies.html. For the year under review, all Directors and members of management have affirmed their adherence to the provisions of the Code.



CONSERVATION OF ENERGY, TECHNOLOGY ABSORPTION AND FOREIGN EXCHANGE EARNINGS AND OUTGO

Conservation of energy

The Company's operations call for nominal energy consumption cost and there are no major areas where conservation measures could be applied on. However, the Company is making continuous efforts to conserve energy and optimize energy consumption practicable by economizing the use of power.

Technology Absorption

The Company has always been using the latest technology available in the industry. Accordingly, efforts are made to maintain and develop the quality of the product to meet the expectation of market.

Foreign Exchange Earnings and Outflow

- a) Foreign Exchange earnings NIL
- b) Foreign Exchange outgo NIL

DIRECTORS' RESPONSIBILITY STATEMENT

The Board acknowledges its responsibility for ensuring compliance with the provisions of Section 134(1)(c) read with Section 134(5) of the Companies Act, 2013 in the preparation of annual accounts for the year ended March 31, 2022 and states that-

- (I) In the preparation of the annual financial statements for the financial year ended March 31, 2022, the applicable Accounting Standards had been followed along with proper explanation relating to material departures, if any;
- (ii) Directors have selected such accounting policies and applied them consistently and made judgement and estimates that are reasonable and prudent so as to give a true and fair view of the state of affairs of the Company at the end of the financial year and of the Profit and Loss of the Company for that period;
- (iii) The Directors have taken proper and sufficient care for the maintenance of adequate accounting records in accordance with the provisions of the Companies Act, 2013 for safeguarding the assets of the Company and for preventing and detecting fraud and other irregularities;
- (iv) The Directors have ensured preparation of annual accounts on a going concern basis;
- (v) The Company has laid down internal financial controls. The Company has also assessed the adequacy of the Company's internal controls over financial reporting as of March 31, 2021 and have found them to be adequate and
- (vi) The Directors have revised and reviewed proper systems to ensure compliance with the provisions of all applicable laws and that such systems were adequate and operating effectively.



SANCTIONS

Loans Sanctioned during the year were Rs. 209.23 crore as against Rs. 289.51 crore in the previous year. Cumulative Sanction as on March 31, 2022 was Rs. 946.21 crore as against Rs. 656.70 crore in the previous year.

DISBURSEMENTS

Loan Disbursement during the year was Rs.134.52 crore as against Rs. 212.08 crore in the previous year. Cumulative Disbursements as on March 31, 2022 were Rs. 745.47 crore as against Rs. 610.95 crore in the previous year.

ASSETS UNDER MANAGEMENT (AUM)

As on March 31, 2022, Company had Home Loan & Loan against property AUM of Rs. 491.31 crore with a growing customer base of 6443.

NON-PERFORMING ASSETS (NPA)

62 Loan accounts out of 6443 loan accounts (1.08% gross NPA) were identified as Non-Performing Assets as on March 31, 2022. As per region wise analysis, Maharashtra had 27 cases which is 0.51% of the portfolio, Gujarat had 14 cases which is 0.22%, Rajasthan had 5 cases which is 0.14% and Madhya Pradesh had 16 cases which is 0.22% of the portfolio.

COLLECTION/RECOVERY

KHFL has a Collection and Recovery team headed by the experienced team members. Collection in the low-income housing segment is quite challenging but highly important. The Company has a robust collection management in-house team and also entire sales contributes to the collection drive across all the regions, supervised by regional officers and the head office of the Company. The team manages the life cycle of transactions and monitors the portfolio quality. KIFS's highly robust collection structure regularly monitors all the loan accounts - from the zero bucket accounts to 3rd bucket (collection of instalments in standard accounts) to NPAs. Company's internal process controls are set up whereby information on cheque bounces and returns are received on real-time-basis.

The Company is further streamlining this process through Collection mobilization to ensure unified approach and control on recovery. And if essential legal measures are taken against the defaulting customers with the help of the legal team who handles SARFAESI matters as well.

PRADHAN MANTRI AWAS YOJANA (PMAY)

Pradhan Mantri Awas Yojana (PMAY) is an initiative by Government of India in which affordable housing is provided to the Urban poor. KIFS Housing had signed the MOU with the Government of India for the Credit linked subsidy Scheme (CLSS) under the Pradhan Mantri Awas Yojana for EWS, LIG and MIG segments. KIFS Housing been into affordable housing sector has successfully availed various schemes under the government initiative - CLSS, KIFS has been an active contributor to the scheme during the year and availed subsidy for customers under the scheme in order to reduce the burden of Home loan amount. During the financial year 2021-22 KIFS Housing has received the claims of Rs. 10.17 crore for 422 cases.



Institution	Date	Amount (in Rs.)	Nos.
NHB - PMAY	20 -05 -2021	64,15,305	32
NHB - PMAY	30 -07 -2021	22,53,597	9
NHB - PMAY	29 -09 -2021	7,38,20,089	303
NHB - PMAY	04 -02 -2022	15,74,587	6
NHB - PMAY	22 -02 -2022	1,76,85,837	72
	Total	10,17,49,415	422

The Subsidy received under the scheme is credited in the respective customers loan account by way of prepayment.

WILFUL DEFAULTERS

Pursuant to the policy circular 74 and 83 by National Housing Bank, during the year Company had no wilful defaulters/customers. In compliance to policy circulars, the Company is a member of four Credit information Company namely CIBIL Information Bureau (India) Limited, Equifax Credit Information Services Private Limited, CRIF High Mark Credit information Services Private Limited and Experian Credit Information Company of India Private Limited.

GRIEVANCE REDRESSAL SYSTEM

The Company focuses on customer experience, we also strive to ensure transparency in our operations and communication. All customer complaints received across branches/ front channels are managed through a centralized complaints management system for tracking and timely resolution. We continue to take steps to ensure customer satisfaction.

The Company has a well-defined grievance handling mechanism. It ensures that the redressal is not only prompt but satisfactory to the customer. For this the redressal team is well trained and undergoes continuous coaching to ensure that they are not only clear in their redressal but are also patient and sensitive with customers who may not be tech savvy and require extra support.

The Company has a Grievance redressal Policy with escalation mechanism wherein complaints are escalated to the level of Branch heads, Head of Operations. Complaints forwarded by regulatory and supervisory authorities are tracked separately.

REPORT ON LEGALAND TECHNICAL RISK

The Company's primary function is to advance loans to customers by taking land or building as the primary security. Any legal defects in the underlying collateral may pose legal, financial and operational loss to the Company. The Company has high expertise and dedicated Operations team and is led by an experienced Head having significant experience in the retail asset and mortgage sector. KIFS has a robust process to undertake legal due diligence of the property documents involving in-house lawyers along with HOD's with expertise and experience of the sector. To ensure compliance with regional and local laws, detailed State-laws are studied and are placed in order to review and make note of the changes therein. The Company also engages subject matter consultants for independent due diligence in case of very specific regional matters and in some cases for cross valuation, end-to-end root cause and analysis. Legal opinions are taken and search for encumbrances are done through empanelled advocates.



TOTAL BORROWINGS

A. Debentures

During the year under review, no NCD's were issued.

Below are details of existing NCD's-

Sr. No.	Name of the Debenture Holders	Quantity	Face value (Rs.)	Issue Price	Tenor	BSE Listing Date
1	Canara Bank	125	10,00,000.00	12.50 crore	3 Years	August 17, 2020
2	Bank of Baroda	250	*6,66,666.664	25.00 crore	3 Years	September 14, 2020
3	#Punjab National Bank	100	10,00,000.00	10.00 crore	1.5 Years	November 25, 2020
	Total debt issued			Rs. 47.50 crore		

^{*}The face value post partial redemption on August 31, 2021 reduced from Rs. 10,00,000 to Rs. 6,66,666.664.

Your Company has been prompt and regular in making payment of principal and interest on the NCDs and the same has been reported to BSE Limited, the Trustees and Depositories. During the year under review, the NCDs were paid/redeemed by your Company on their respective due dates and there were no instances of any NCDs which have not been claimed by the investor or not paid by the Company after the date on which the NCDs became due for redemption. Hence, the amount of NCDs remaining unclaimed or unpaid beyond due date is nil. The NCDs are listed on BSE Limited.

The Company has complied with the provisions of the Housing Finance Companies issuance of Non-Convertible Debentures on Private Placement basis (NHB) Directions, 2014 and Master Direction - Non-Banking Financial Company - Housing Finance Company (Reserve Bank) Directions, 2021.

B. Loan Assets

Loan Assets as at March 31, 2022 are of Rs. 491.31 crore against Rs. 451.22 crore as at March 31, 2021.

C. Refinance from National Housing Bank

During the year under review, your Company has not received refinance from NHB.

D. Bank Term Loan

KHFL received sanctions and Disbursements from various banks during the year.

Total loan received from Banks in FY 21-22 amount to Rs. 70.00 crore which included Rs. 50.00 crore from the State Bank of India, Rs. 10.00 crore from IDBI Bank Limited and Rs. 10.00 crore from the Federal Bank Limited.

CAPITALADEQUACY RATIO

Pursuant to the Master Direction - Non-Banking Financial Company - Housing Finance Company (Reserve Bank) Directions, 2021 issued by RBI dated February 17, 2021, every Housing Finance Company shall, maintain a minimum capital ratio on an ongoing basis consisting of Tier-I and Tier-II capital which shall not be less than 13% as on March 31, 2020, 14% as on March 31, 2021 and 15% as on March 31, 2022.

The capital adequacy ratio maintained by your Company as at March 31, 2022 is 90.54% as compared to 81.60% as on March 31, 2021, which is far above than the minimum required level of 15% as on March 31, 2022.

[#] The non - convertible debentures issued to Punjab National Bank were fully redeemed on May 10, 2022.



CREDIT RATING

Following ratings are allotted to your Company for borrowings mentioned below:

Rating Agency	Instrument	Rating type	Amount	Rating(s) assigned
Acuite Ratings & Research Limited	Bank Loans	Long Term	292.50 crore	#ACUITE A-/ Outlook: Stable
Acuite Ratings & Research Limited	Non-Convertible Debentures	Long Term	37.50 crore	#ACUITE A-/ Outlook: Stable
Brickwork Ratings India Private Limited	Non-Convertible Debentures	Long Term	35.00 crore	*BWR BBB+/ Outlook Stable

#External credit rating "A- STABLE" assigned to Non-convertible Debenture and long term Bank facilities has been reviewed by Acuite on February 04, 2021.

STATUTORY, REGULATORY AND OTHER COMPLAINCES

The Company has complied with the applicable statutory provisions including inter alia the Companies Act, 2013 and Rules made thereunder, the Income Tax Act, 1961, Securities and Exchange Board of India (Listing Obligations and Disclosure Requirements) Regulations, 2015, Master Direction - Non-Banking Financial Company - Housing Finance Company (Reserve Bank) Directions, 2021 and all other various circulars, notifications, directions and guidelines issued by NHB from time to time and all other laws as may be applicable to the Company. The Company has finalized its financial statements for the year under review as per the Accounting standards issued by Institute of Chartered Accountants of India.

NOMINATION, REMUNERATION & EVALUATION POLICY

The Nomination and Remuneration Committee has formulated a policy on Nomination and Remuneration of Directors/KMP/Senior Management Personnel, following are the salient features of the Policy:

- Scope & functions
- Appointment criteria for the Board and Other Employees/Composition of Board
- Nomination process & Disqualifications
- Removal& Retirement
- Remuneration criteria for the Board and the Employees
- Evaluation criteria of the Board and the Employees

The detailed policy can be accessed at https://www.kifshousing.com/policies.html

INTERNAL GUIDELINES ON CORPORATE GOVERNANCE

During the financial year under review, your Company adhered to all Internal Guidelines on Corporate Governance in accordance with the Master Direction - Non-Banking Financial Company - Housing Finance Company (Reserve Bank) Directions, 2021 issued by RBI dated February 17, 2021, which lay down the Corporate Governance practices.

The policy on Internal Guidelines on Corporate Governance can be accessed at https://www.kifshousing.com/policies.html.

^{*}External credit rating "BBB + STABLE" assigned to Non-convertible has been reviewed by Brickworks on July 30, 2021. The balance amount of Rs. 2.50 crore was neither raised nor shall be raised, hence the amount for rating of NCD was reduced to Rs. 35.00 crore from Rs. 37.50 crore.



HUMAN RESOURCES DEVELOPMENT

The Human Resource team of your Company continued to remain focused on five key measures to drive business outcomes, namely-building critical skills and competencies, strengthening the current and future leadership bench, incorporating organisational design and change management, driving digital business transformation and enhancing employee experience.

The pandemic by itself forced the Company to quickly pivot when it comes to organisational business goals and cost optimization making them one of the main priority during the year in order to effectively adapt to today's fast-changing conditions.

The HR played a role of dedicated COVID Response Taskforce to agilely tackle the emerging situations during the pandemic and played a vital role, covering several fronts, such as ensuring the health of the workforce, implementing safety protocols for our employees who needed to operate out of our branches/offices, leading the communications between the business and the employees, developing workfrom-home policies as required, and in helping our staff cope with and adjust to their newly altered work environment.

PROVISIONS NOT APPLICABLE

- Disclosure under section 197(14) of the Companies Act, 2013 is not applicable as the Company does not have any Holding or Subsidiary Company.
- Maintenance of cost records under the provisions of Section 148(1) of Companies Act, 2013 are not applicable.

GENERAL DISCLOSURES

Your Directors make the following disclosures with respect to transactions/ events during the year under review:

- 1. There was no issue of equity shares with differential rights as to dividend, voting or otherwise.
- 2. There was no issue of Shares (Including Sweat Equity Shares) to employees of the Company under any Scheme.
- 3. No significant or material orders were passed by the Regulators or Courts or Tribunals which impact the going concern status and the Company's operations in future.

ACKNOWLEDGEMENTS

Your Directors take this opportunity to place on record their appreciation to all employees for their hard work, spirited efforts, dedication and loyalty to KIFS Housing. The employees have worked based on principles of honesty, integrity and fair play and this has helped KIFS Housing in maintaining its growth. The directors also wish to place on record their appreciation to shareholders, referral associates, National Housing Bank, the Reserve Bank of India, financial institutions, banks, auditors and such other entities/authorities for their continued support.

For and on behalf of

Board of Directors of KIFS Housing Finance Limited,

sd/-

Rajesh Khandwala

Managing Director & Chairman DIN: 00477673

Date: May 27, 2022 Place: Mumbai



ANNEXURE-I TO BOARDS REPORT

EXTRACT OF ANNUAL RETURN FOR THE FINANCIAL YEAR ENDED ON MARCH 31, 2022

As per the requirements of Section 92(3) and 134(3)(a) of the Act and Rules framed thereunder, the extract of the annual return for FY 2021-22 is given herewith in the prescribed Form No. MGT-9.

1. Registration and other details

1	CIN	U65922GJ2015PLC085079
2	Registration Date	November 16, 2015
3	Name of the Company	KIFS Housing Finance Limited (converted to a Public Limited Company on February 24, 2020)
4	Category / Sub-Category of the Company	Public Non-Government Company Limited by Shares
5	Address of the Registered Office and Contact Details	B- 81, Pariseema Complex, C. G. Road, Ellisbridge, Ahmedabad-380006 Gujarat, India. Phone: 022-61796409
6	Whether Listed Company Yes / No	Yes, It's a Debt Listed Company
7	Name, Address and Contact Details of Registrar and Transfer Agent, if any	NSDL Database Management Limited Address: Kamala Mills Compound, 4th Floor, Trade World, A Wing, Times Tower, Lower Parel, Mumbai, Maharashtra 400013

2. Principal Business activities of the Company

All the business activities contributing 10 % or more of the total turnover of the Company are given below:

Sr. No.	Name and Description of Main Products / Services	NIC Code of the Product / Service	% to Total Turnover of the Company
1	Residential mortgage loan services	99711310	100%

3. Particulars of Holding, Subsidiary and Associate Companies

Sr. No.	Name and Address of the Company	CIN / GLN	Holding / Subsidiary / Associate	% of Shares Held	Applicable Section
	NIL				



4. Shareholding Pattern (Equity Share Capital Breakup as Percentage of Total Equity) as at March 31, 2022

i. Category wise Shareholding

	No. of Share	es held	at the beginning	of the year			nares held at end o year - March 31,	_	% Change during the financial year
Category of Shareholders	Demat	Physical	Total	% of Total Shares	Demat	Physical	Total	% of Total Shares	
A. Promoters									
1. Indian									
a. Individual / HUF	-	-	-	-	-	-	-	-	-
b. Central Government	-	-	-	-	-	-	-	-	-
c. State Government(s)	-	-	-	-	-	-	-	-	-
d. Body Corporate	24,94,85,752	-	24,94,85,752	99.79971 %	24,94,85,752	-	24,94,85,752	99.79971 %	0
e. Bank / FI	-	-	-	-	-	-	-	-	-
f. Any Other	-	-	-	-	-	-	-	-	-
Sub-Total-A-(1)	24,94,85,752		24,94,85,752	99.79971 %	24,94,85,752		24,94,85,752	99.79971 %	0
2. Foreign									
a. NRI-Individuals	-	-	-	-	-	-	-	-	-
b. Other Individuals	-	-	-	-	-	-	-	-	-
c. Body Corporate	-	-	-	-	-	-	-	-	-
d. Bank / FI	-	-	-	-	-	-	-	-	-
e. Any Other	-	-	-	-	-	-	-	-	-
Sub-Total-A-(2)	=	-	-	-	-	-	-	-	-
Total Share Holder of Promoters (1+2)	24,94,85,752	-	24,94,85,752	99.79971 %	24,94,85,752	-	24,94,85,752	99.79971 %	0



	No. of Sha	res held	at the beginning	of the year		No. of Shares held at end of the financial year - March 31, 2022			
Category of Shareholders	Demat	Physical	Total	% of Total Shares	Demat	Physical	Total	% of Total Shares	during the financial year
A. Public Shareholding 1. Institution a. Mutual Funds b. Banks/FI c. Central Govt d. State Govt(s) e. Venture Capital Fund f. Insurance Companies g. FIIs h. Foreign Venture Capital Funds i. Others (specify)	-	-	-	-	-	-	-	-	-
Sub Total (B) (1) :-	-	-	-	-	-	-	-	-	-
2. Non – Institutions	-	-	-	-	-	-	-	-	-
a) Bodies Corp	-	-	-	-	-	-	-	-	-
i) Indian	-	-	-	-	-	-	-	-	-
ii) Overseas	-	-	-	-	-	-	-	-	-
b) Individuals	-	-	-	-	-	-	-	-	-
i) Individual shareholders holding nominal share capital upto Rs. 1 Lakh	700	-	700	0.00028%	700	-	700	0.00028%	0



	No. of Shares held at the beginning of the year				No. of Shares held at end of the financial year - March 31, 2022				% Change
Category of Shareholders	Demat	Physical	Total	% of Total Shares	Demat	Physical	Total	% of Total Shares	during the financial year
ii) Individual shareholders holding nominal share capital in excess of Rs. 1 lakh	5,00,000	-	5,00,000	0.20002 %	5,00,000	-	5,00,000	0.20002 %	0
-c) Others (specify)	-	-	-	-	-	-	-	-	-
Sub-Total (B) (2)	-	-	-	-	-	-	-	-	-
Total Public Shareholding (B)=(B) (1) + (B) (2)	5,00,700	-	5,00,700	0.2003%	5,00,700	-	5,00,700	0.2003 %	-0.001336
C. Shares held by custodian for GDRs & ADRs	-	-	-	-	-	-	-	-	-
Grand Total (A + B+ C)	24,99,86,452	-	24,99,86,452	100 %	24,99,86,452	-	24,99,86,452	100 %	0



ii. Shareholding of Promoters

		Shareholdin	g at the beginning	of the year	Sharehold			
Sr. No.	Shareholder's Name	No. of Shares	% of Total Shares of the Company	% of Shares Pledged / encumbered to Total Shares	No. of Shares	% of Total Shares of the Company	% of Shares Pledged / encumbered to Total Shares	% change in Shareholding during the financial year
1	KIFS International LLP	24,94,85,752	99.79971%	-	24,94,85,752	99.79971%	-	0%
	Total	24,94,85,752	99.79971%	-	24,94,85,752	99.79971%	-	0%

iii. Change in in Promoters Shareholding

Sr. No.	Name of the Shareholder	Shareholding at the Beginning of the year		Cumulative Shareholding during the year	
		No. of Shares	% of Total Share Capital of the Company	No. of Shares	% of Total Share Capital of the Company
1	-	-	-	-	-



iv. Shareholding Pattern of top ten Shareholders (other than Directors, Promoters and Holders of GDRs and ADRs):

Sr. No	Name of the Shareholder	Shareholding at the Beginning of the year		Cumulative Shareholding during the year	
		No. of Shares	% of Total Share Capital of	No. of Shares	% of Total Share Capital of the
			the Company		Company
1	Vijay Kantilal Bhatt	100	0.00004	100	0.00004
2	Kamlesh U. Dhandhukiya	100	0.00004	100	0.00004
3	Nikul Bhikhalal Dave	100	0.00004	100	0.00004
4	Sandip C Kadam	100	0.00004	100	0.00004
5	Dipti Jayantilal Thakkar	100	0.00004	100	0.00004
6	Deepak Kantibhai Chauhan	100	0.00004	100	0.00004
7	Vaibhav Vasant Shrivastav	100	0.00004	100	0.00004

v. Shareholding of Directors and Key Managerial Personnel

Sr. No.	Name of the Director	Shareholding at the Beginning of the year		Cumulative Shareholding during the year	
		No. of Shares	% of Total Share Capital of the Company	No. of Shares	% of Total Share Capital of the Company
	Shri. Rajesh Khandwala				
1	At the beginning of the year	-	-	-	-
	At the end of the Financial Year			-	-
2	Shri. Vimal Khandwala				



Sr.	Name of the Director	Shareholding at the Beginning of the year		Cumulative Shareholding during the year	
No.		No. of Shares	% of Total Share Capital of the Company	No. of Shares	% of Total Share Capital of the Company
	At the beginning of the year	-	-	-	-
	At the end of the Financial Year			-	-
	Smt. Purvi J. Bhavsar				
3	At the beginning of the year	2,50,000	0.10001%	2,50,000	0.10001%
	At the end of the Financial Year			2,50,000	0.10001%
	Shri. Kartik S. Mehta				
4	At the beginning of the year	2,50,000	0.10001%	2,50,000	0.10001%
	At the end of the Financial Year			2,50,000	0.10001%
	Shri. Padmanabh Pundrikray Vora				
5	At the beginning of the year	-	-	-	-
	At the end of the Financial Year			-	-
	Smt. Bhavna Govindbhai Desai				
6	At the beginning of the year	-	-	-	-
	At the end of the Financial Year			-	-
	Shri. Deepak Kumar Ajmera				
7	At the beginning of the year	-	-	-	-
	At the end of the Financial Year			-	-
8	Smt. Tejal Gunjan Gala				
	At the beginning of the year	-	-	-	-
	At the end of the Financial Year			-	-



vi. Indebtedness (Rs. in Lakhs)

Particulars	Secured Loans excluding Deposits	Unsecured Loans	Deposits	Total Indebtedness	
Indebtedness at the beginning of the	ne financial year - April 01,	2021		1	
1) Principal amount	25872.84	0	0	25872.84	
2) Interest due but not paid	0	0	0	0	
3) Interest accrued but not due	275.97	0	0	275.97	
Total of (1+2+3)	26148.81	0	0	26148.81	
Change in Indebtedness during the	Change in Indebtedness during the financial year				
+Addition	7000.00	0	0	7000.00	
- Reduction	5961.48	0	0	5961.48	
Net change	1038.52	0	0	1038.52	
Principal Change at the end of the	financial year - March 31,	2022			
1) Principal amount	26911.36	0	0	26911.36	
2) Interest due but not paid	0	0	0	0	
3) Interest accrued but not due	224.30	0	0	224.30	
Total of (1+2+3)	27135.66	0	0	27135.66	



vii.Remuneration of Directors and Key Managerial Personnel a. Remuneration to Managing Director, Whole-Time Directors and /or Manager

Sr.	D 4: 1 CD 4:	Shri. Rajesh Khandwala	Shri. Vimal Khandwala
No ·	Particulars of Remuneration	(Managing Director & Chairman)	(Managing Director)
	Gross Salary		
1	(a) Salary as per provisions contained in Section 17(1) of the Income Tax Act	-	-
1	(b) Value of perquisites u/s 17(2) Income Tax Act, 1961	-	-
	(c) Profits in lieu of salary under Section 17(3) Income Tax Act, 1961	-	-
2	Stock Option	-	-
3	Sweat Equity	-	-
	Commission		
4	-as % of profit	-	-
	- others, specify	-	-
5	Others, Reimbursements	-	-
	Total (A)	-	-
	Ceiling as per the Act		



b. Remuneration to Other Directors (Non-Executive Directors)

(Amount in Rs)

	Name of Directors Non-Executive Director				
Particulars of Remuneration	Shri. Padmanabh Pundrikray Vora	Shri. Kartik S. Mehta	Shri. Purvi J. Bhavsar	Shri. Bhavna Govindbhai Desai	Amount
Sitting fee for attending Board / Committee meetings	2.60,000	50,000	70,000	90,000	470000
Commission	-	-	-	-	-
Others	-	-	-	-	-
Total (B)	-	-	-	-	470000
Total Managerial Remuneration	-	-	-	-	-
Overall ceiling as per the Act	-	-	-	-	NA



c. Remuneration to Key Managerial Personnel other than MD / Manager / WTD:

(Amount in Rs.)

		Key Managerial Personnel		
Sr.	Particulars of Remuneration	CFO	Company Secretary	
No.	1 at ticulars of Actinuiter actor	Shri. Deepak Kumar Ajmera	Smt. Tejal Gala	Total
	Gross Salary	61,29,307	9,00,101	70,29,408
1	(a) Salary as per provisions contained in Section 17(1) of the Income Tax Act	-	-	-
	(b) Value of perquisites u/s 17(2) Income Tax Act, 1961	-	-	-
	(c) Profits in lieu of salary under Section 17(3) Income Tax Act, 1961	-	-	-
2	Stock Option	NA	NA	NA
3	Sweat Equity	NA	NA	NA
	Commission			
4	-as % of profit	NA NA		NA
	- other, specify			
5	Others, Reimbursements	4,32,000	-	4,32,000
	Total Ceiling as per the Act	65,61,307	9,00,101	74,61,408

VIII. Penalties / Punishment / Compounding of Offences: NIL For and on behalf of Board of Directors of KIFS Housing Finance Limited,

sd/-

Rajesh Khandwala Managing Director & Chairman

DIN: 00477673



ANNEXURE - II

FORM NO. AOC-2

[Pursuant to Section 134(3)(h) of the Companies Act, 2013 and Rule 8(2) of the Companies (Accounts) Rules, 2014]

Form for disclosure of particulars of contracts/arrangements entered into by the company with related parties referred to in sub-section (1) of section 188 of the Companies Act, 2013 including certain arm's length and not at arm's length transactions under third proviso thereto.

Details of contracts or arrangements or transactions <u>not at arm's length basis</u>

(a) Name (s) of the related party and nature of relationship	KIFS International LLP
(b) Nature of contracts/ arrangements/ transactions	Lease Deed for property at Vadodara for Branch Office of the Company
(c) Duration of the contracts/ arrangements/ transactions	Continuing and Ongoing
(d) Salient terms of the contracts or arrangements or transactions including the value, if any	NA
(e) Justification for entering into such contracts or arrangements or transactions	The rent was waived by KIFS International LLP considering that KIFS Housing Finance Limited is a group entity
(f) Date(s) of approval by the Board, if any	June 03, 2021
(g) Amount paid as advances, if any	NA
(h) Date on which the special resolution was passed in general meeting as required under first proviso to section 188	NA

Details of contracts or arrangements or transactions not at arm's length basis

(a) Name (s) of the related party and nature of relationship	KIFS Trade Capital Private Limited
(b) Nature of contracts/ arrangements/ transactions	Lease Deed for property at Mumbai (Corporate Office) of the Company
(c) Duration of the contracts/ arrangements/ transactions	Continuing and Ongoing
(d) Salient terms of the contracts or arrangements or transactions including the value, if any	NA
(e) Justification for entering into such contracts or arrangements or transactions	The rent was waived by KIFS Trade Capital Private Limited considering that KIFS Housing Finance Limited is a group entity
(f) Date(s) of approval by the Board, if any	June 03, 2021
(g) Amount paid as advances, if any	NA
(h) Date on which the special resolution was passed in general meeting as required under first proviso to section 188	NA



Details of contracts or arrangements or transactions <u>not at arm's length basis</u>

(a) Name (s) of the related party and nature of relationship	KIFS International LLP
(b) Nature of contracts/ arrangements/ transactions	Lease Deed for property at Ahmedabad for Regional Office of the Company
(c) Duration of the contracts/ arrangements/ transactions	Continuing and Ongoing
(d) Salient terms of the contracts or arrangements or transactions including the value, if any	NA
(e) Justification for entering into such contracts or arrangements or transactions	The rent was waived by KIFS International LLP considering that KIFS Housing Finance Limited is a group entity
(f) Date(s) of approval by the Board, if any	June 03, 2021
(g) Amount paid as advances, if any	NA
(h) Date on which the special resolution was passed in general meeting as required under first proviso to section 188	NA

Details of contracts or arrangements or transactions <u>not at arm's length basis</u>

(a) Name (s) of the related party and nature of relationship	KIFS Trade Capital Private Limited
(b) Nature of contracts/ arrangements/ transactions	IT related services
(c) Duration of the contracts/ arrangements/ transactions	Continuing and Ongoing
(d) Salient terms of the contracts or arrangements or transactions including the value, if any	NA
(e) Justification for entering into such contracts or arrangements or transactions	The fee was waived by KIFS Trade Capital Private Limited since KIFS Housing Finance Limited is a group entity.
(f) Date(s) of approval by the Board, if any	June 03, 2021
(g) Amount paid as advances, if any	NA
(h) Date on which the special resolution was passed in general meeting as required under first proviso to section 188	NA

Details of contracts or arrangements or transactions at arm's length basis

(a) Name (s) of the related party and nature of relationship	KIFS Trade Capital Private Limited
(b) Nature of contracts/ arrangements/ transactions	Acting as Broker for investment in Mutual Fund
(c) Duration of the contracts/ arrangements/ transactions	_
(d) Salient terms of the contracts or arrangements or transactions including the value, if any:	As stated by the broker in the engagement letter, it is not mandatory to charge the brokerage or commission.
(e) Date(s) of approval by the Board, if any:	June 03, 2021
(f) Amount paid as advances, if any:	NA



ANNEXURE-III

ANNUAL REPORT ON CORPORATE SOCIAL RESPONSIBILITY ("CSR") ACTIVITIES

1. Brief outline on CSR policy of the Company.

The Companies Act, 2013 ("Act") has made it compulsory for Companies to carry out Corporate Social Responsibility Activities. The Government of India, on February 27, 2014, notified provisions and corresponding rules pertaining to CSR. Corporate Social Responsibility is a Company's sense of responsibility towards the community and environment in which it operates. It is the continuing commitment by business to behave ethically and contribute to economic development of the society at large. KIFS is committed to remain a responsible corporate entity mindful of its social responsibilities and to make a positive impact in the society.

The CSR Policy applies to the formulation, execution, monitoring, evaluation and documentation of CSR activities in the target locations in and around the Company's office.

2. Composition of CSR Committee:

Sr. No.	Name of the Director	Designation/ Nature of Directorship	Number of meetings of CSRCommittee held during the year	Number of meetings of CSR Committee attended during the year
1	Shri. Vimal Khandwala	Chairman/ Managing Director	1	1
2	Shri. Rajesh Khandwala	Member/ Managing Director	1	1
3	Shri. Padmanabh Vora	Member/ Independent Director	1	1

- 3. Web link for composition of CSR Committee, CSR policy and CSR projects disclosed on the website: https://www.kifshousing.com/policies.html
- 4. Details of Impact assessment of CSR projects carried out in pursuance of sub-rule (3) of rule 8 of the Companies (Corporate Social responsibility Policy) Rules, 2014, if applicable: Not Applicable
- 5. Details of the amount available for set off in pursuance of sub-rule (3) of rule 7 of the Companies (Corporate Social responsibility Policy) Rules, 2014 and amount required for set off for the financial year, if any:

Sr. No.	Financial Year	Amount available for set-off from preceding financial year (in Rs.)	Amount required to be set – off for the financial year, if any (in Rs.)
1	2021-2022	NIL	NIL

6. Average net profit of the Company as per section 135(5): Rs. 16, 33,46,981/-



- 7. (a) Two percent of average net profit of the Company as per section 135(5): Rs. 32,66,940/-(Company has spent amount of Rs. 32,67,000/- as against 2% of average profit i.e. Rs. 32,66,940/-)
- (b) Surplus arising out of the CSR projects or programmes or activities of the previous financial years: NIL
- (c) Amount required to be set off for the financial year, if any: NIL
- (d) Total CSR obligation for the financial year (7a+7b+7c): Rs. 32,66,940/-

8. (a) CSR amount spent or unspent for the financial year:

	Amount Unspent (in Rs.)						
Total Amount Spent for the Financial Year. (in Rs.)	to Unspent (nt transferred CSR Account tion 135(6)	Amount transferred to any fund specified under Schedule VII as per second proviso to section 135(5)				
(111 143.)	Amount	Date of Transfer	Name of the fund	Amount	Date of transfer		
Company has spent amount of Rs. 32,67,000/- as against 2% of average profit i.e. Rs. 32,66,940	NIL	NIL	NIL	NIL	NIL		

(b) Details of CSR amount spent against ongoing projects for the financial year:

1	2	3	4	5	6	7	8	9	10		11
Sr. No	Name of the Project	Item from the list of activities in Schedule VII to the Act	Local area (Yes/No)	Location of the project.	Project duration	Amount allocated for the project (in Rs.)	Amount spent in the current financial Year (in Rs.).	Amount transferred to Unspent CSR Account for the project as per Section 135(6) (in Rs.).	Mode of Implemen tation - Direct (Yes/No).	Imple T In	Aode of mentation - hrough nplemen ting Agency
				State	District					Name	Registration No
1		ı	Not Appli	cable as ther	e no ongoing	projects for the	ne financial ye	ear			



(c). Details of CSR amount spent against other than ongoing projects for the financial year:

1	2	3	4	4	5	7	8	9	10		11
Sr. No.	Name of the Project	Item from the list of activities in Schedule VII to the Act	Local area (Yes/ No)	Locatio proj		Amount allocated for the project (in Rs.)	Amount spent in the current financial Year (in Rs.).	Amount transfer red to Unspent CSR Account for the project as per Section 135(6) (in Rs.).	Mode of Impleme ntation - Direct (Yes/No)		nplementation - lementing Agency
				State	District					Name	CSR Registration No
1	Treatment of Cancer Patients	promoting health care including preventive health care	Yes	Maharashtra	Mumbai City	18,00,000/-	18,00,000/-	NIL	No	Tata Memorial Centre	CSR00001287
2	"The Hunger Free Palghar" - Govardhan Annakshetra	Eradicating hunger	Yes	Maharashtra	Mumbai City	6,67,000/-	6,67,000/-	NIL	No	International Society for Krishna Consciousness	CSR00005241
3	Purchase of Medical Equipment for the treatment of patients	promoting health care including preventive health care	Yes	Maharashtra	Mumbai City	8,00,000/-	8,00,000/-	NIL	No	Bhaktivedanta Hospital and Research Institute	CSR00001017



- (d) Amount spent in Administrative Overheads: None
- (e) Amount spent on Impact Assessment, if applicable: Not Applicable
- (f) Total amount spent for the Financial Year (8b+8c+8d+8e): Rs. 32,66,940/-
- (g) Excess amount for set off, if any

Sr. No	Particulars	Amounts (in Rs.)
1	Two percent of average net profit of the Company as per section 135(5)	32,66,940/-
2	Total amount spent for the Financial Year	32,67,000/-
3	Excess amount spent for the financial year [(ii)-(i)]	60/-
4	Surplus arising out of the CSR projects or programmes or activities of the previous financial years, if any	Nil
5	Amount available for set off in succeeding financial years [(iii)-(iv)]	Nil

9. (a) Details of Unspent CSR amount for the preceding three financial years:

Sr. No.	Preceding Financial Year	Amount transferred to Unspent CSR Account under section 135 (6) (in Rs.)	Amount spent in the reporting Financial Year (in Rs.)	fund spe	nt transferred (ecified under Se r section 135(6	chedule	Amount remaining to be spent in succeeding financial years (in Rs.)
				Name of the Fund	Amount (in Rs)	Date of transfer	
	NIL						

(b) Details of CSR amount spent in the financial year for ongoing projects of the preceding financial year(s):

Sr. No	Project ID	Name of the Project	Financial Year in which the project was commenced	Project duration	Total amount allocated for the project (in Rs.)	Amount spent on the project in the reporting Financial Year (in Rs)	Cumulative amount spent at the end of reporting Financial Year. (in Rs.)	Status of the project - Comple ted / Ongoing
1	NIL							



- 10. In case of creation or acquisition of capital asset, furnish the details relating to the asset so created or acquired through CSR spent in the financial year: None
- a) Date of creation or acquisition of the capital asset(s): Nil
- b) Amount of CSR spent for creation or acquisition of capital asset: Nil
- c) Details of the entity or public authority or beneficiary under whose name such capital asset is registered, their address etc.: Nil
- d) Provide details of the capital asset(s) created or acquired (including complete address and location of the capital asset): Nil
- 11. Specify the reason(s), if the Company has failed to spend two per cent of the average net profit as per section 135(5): None

For KIFS Housing Finance Limited,

sd/-

Rajesh Khandwala Managing Director & Chairman

DIN: 00477673

sd/-

Vimal Khandwala (Chairman of CSR Committee) Managing Director DIN: 00477768

Date: May 27, 2022 Place: Mumbai



ANNEXURE-IV DISCLOSURE AS TO REMUNERATION

The ratio of the remuneration of each director to the median remuneration of employees and other details in terms of Section 197(12) of the Companies Act, 2013 read with Rule 5(1) of the Companies (Appointment and Remuneration of Managerial Personnel) Rules, 2014 is as follows:

Sr. No.	Requirements	Disclosures
		Shri. Rajesh Khandwala, Chairman & Managing Director – Nil
	The ratio of the remuneration of	Shri. Vimal Khandwala, Managing Director - Nil
1	each director to the median remuneration of the employees	Shri. Padmanabh Vora, Independent Director - Nil
	for the financial year 2021-22	Smt. Bhavna Desai, Independent Director - Nil
		Shri. Kartik Mehta, Non- Executive Director - Nil
		Smt. Purvi Bhavsar, Non- Executive Director - Nil
		Shri. Rajesh Khandwala, Chairman & Managing Director – Nil
		Shri. Vimal Khandwala, Managing Director - Nil
		Shri. Padmanabh Vora, Independent Director - Nil
	The percentage increase in	Smt. Bhavna Desai, Independent Director - Nil
2	remuneration of each Director, Chief Financial Officer and	Shri. Kartik Mehta, Non- Executive Director - Nil
	Company Secretary in the financial year 2021-22	Smt. Purvi Bhavsar, Non- Executive Director - Nil
		Key Managerial Personnel other than Directors
		Shri. Deepak Kumar Ajmera - Chief financial officer - 22%
		Smt. Tejal Gunjan Gala - Company Secretary -14%
3	The percentage increase in the median remuneration of employees in the financial year 2021-22	16%
4	The number of permanent employees on the rolls of Company	The Company had 372 employees on the rolls as on March 31, 2022



	5	Average percentile increase already made in the salaries of employees other than the managerial personnel in the last financial year and its comparison with the percentile increase in the managerial remuneration and justification thereof and point out if there are any exceptional circumstances for increase in the managerial remuneration.	The median percentage increase made in the salaries of employees other than the Key Managerial Personnel was 14% while the median increase in the salaries of the Key Managerial Personnel was 15%. The increase in the remuneration is in line with the Company's Performance appraisal policy.
(6	Affirmation that the remuneration is as per the Nomination and Remuneration Policy of the Company	It is hereby affirmed that the remuneration is as per the Nomination and Remuneration Policy of the Company.

Details of employee remuneration as required under the provisions of Section 197(12) of the Act read with Rule 5(2) and 5(3) of the Companies (Appointment and Remuneration of Managerial Personnel) Rules, 2014, forms part of this report. However, as per the second proviso to Section 136(1) of the Companies Act, 2013 and second proviso of Rule 5(3) of the Companies (Appointment and Remuneration of Managerial Personnel) Rules, 2014, the Report and Financial Statements are being sent to the Members of the Company excluding the said statement. Any Member interested in obtaining a copy of the said statement may write to the Company Secretary at the Registered Office of the Company.



ANNEXURE V MANAGEMENT DISCUSSION AND ANALYSIS REPORT

We are on a journey called PROGRESS.

Indian Economic Review

According to the economic survey 21-22, Investment, as measured by Gross Fixed Capital Formation (GFCF) is expected to see strong growth of 15 per cent in 2021-22 and achieve full recovery of pre-pandemic level. It notes that inflation has reappeared as a global issue in both advanced and emerging economies. The surge in energy prices, non-food commodities, input prices, disruption of global supply chains, and rising freight costs stoked global inflation during the year.

It is not just about the immediate disruptions and uncertainty caused by repeated waves of the pandemic, but also the longer-term uncertainty about the post-Covid world due to accelerated shifts in technology, consumer behaviour, supply-chains, geo-politics, climate change and a host of other factors. Not only are these individual factors difficult to forecast, the impact of their interactions are fundamentally unpredictable.

The Survey pointed out that the last two years have been difficult for the world economy on account of the COVID-19 pandemic. Repeated waves of infection, supply-chain disruptions and more recently, global inflation have created particularly challenging times for policy-making. In conclusion, it is quite optimistic that overall macro-economic stability indicators suggest that the Indian Economy is well placed to take on the challenges of 2022-23 and one of the reasons that the Indian Economy is in good position is its unique response strategy.

COVID Impact

Housing Finance companies and Non-Bank Finance Companies have been impacted by COVID-19 by way of operational disruptions, subdued collections and requirement of creating additional provisions to meet the post-COVID uncertainties.

Vaccine rollout in major world economies has raised hopes of higher economic growth. However, the bounce back will also be largely dependent on controlling the pandemic in low-income and emerging market economies. The future of global economic growth will depend on three major factors: the evolution path of the health crisis, including whether the new COVID-19 strains prove susceptible to vaccines or they prolong the pandemic; the effectiveness of policy actions to limit persistent economic damage; and the evolution of financial conditions across countries and the adjustment capacity of their economies.

Industry Overview

The housing credit market in India has soared over the years to 23 trillion in Fiscal year 2021, clocking a CAGR of 18% over the years from fiscal 2014 to fiscal 2021. The contribution of housing credit to the country's GDP was 11.4% in fiscal 2021.

As per ICRA, the overall housing portfolio of banks/HFCs stood at 24 lakh crore at September 30, 2021, of which HFCs contributed around 33%.

The report said the stress on cash flows of borrowers caused by the pandemic also renewed demand for restructuring. The industry's outstanding restructured portfolio increased to around 2.3 per cent of assets under management (AUM) as of September 30, 2021.



As the second wave of COVID pandemic hit at the beginning of fiscal 2022, the government along with RBI announced scheme of measures with the purpose to inject liquidity and ease the burden of priority sectors.

HFCs are likely to witness a growth of 8-10 per cent in fiscal year 2022 due to rise in economic and higher demand. The second wave of the pandemic impacted disbursements collection efficiency of the HFC industry, and the industry's on-book portfolio remained flat at end of first quarter of fiscal 2022 vis-à-vis fourth quarter of fiscal 2021. However, the collection efficiency started bouncing back by the end of June 2021 and improved further in the second quarter of the financial year 2022.

Nevertheless, despite nil sequential growth in Q1 FY2022, aforementioned favourable factors provide hope for better growth prospects in FY2022 with an estimated growth rate of 8-10 per cent. The collection efficiency for the industry has returned to pre-COVID levels.

Financial Performance of KHFL

Despite an extremely challenging year due to the ongoing pandemic, the Company ably navigated the difficult macroeconomic environment and ended FY 2021-22 on strong financial footing. The Company's balance sheet stood at 617.85 Crores as at end of FY 2021-22. Total loan book stood at Rs. 491.31 Crores. The Company's revenues for the year ended March 31, 2022 were Rs. 65.35 Crores and profits for the year were Rs.12.83 Crores. Asset quality remained stable with Gross NPAs of 1.08% and Net NPAs of 0.62%. Total provisions stood at Rs. 8.77 Crores, almost 4 times the regulatory requirement and equivalent to a healthy 1.79% of loan book. The Company is also one of the best capitalized amongst peers with capital adequacy ratio of 90.54% on a standalone basis.

Operational Highlights

Despite challenging macro-economic conditions, the Company's focus on building a strong balance sheet through FY 2021-22 yielded results with augmented capital adequacy levels, stable asset quality, high provision buffers and comfortable liquidity on its balance sheet.

As at March 31, 2022, on a standalone basis, the product-wise break-up of loans consisted 86% as housing loans and 14% as non-housing loans. The Company's asset quality is stable with a high provision buffer. Gross NPAs at a consolidated level were at 1.08% and Net NPAs at 0.62% of total loan assets managed. Total provision buffer of Rs. 8.77 Crores at a consolidated level, represents 1.79% of loan book.

Branch Network

Your Company had expanded its footprint with focus on affordable housing finance business, with a total of 75branches/offices as on March 31, 2022.

Resource Mobilization

Share Capital

Share Capital	Amount (in Rs.)
Authorized Share Capital (250,000,000 Equity Shares of Rs. 10 each) as on March 31, 2022	250,00,00,000
Issued, Subscribed and Paid - up Capital as on March 31, 2022 (249,986,452 Equity Shares of Rs. 10 each)	249,98,64,520
Less - Share issue cost	47,50,000
Total share capital after IND AS adjustments	249,51,14,520



Borrowed Funds

During the year, Your Company received the total loan from Banks in FY 2021-2022 amounting to Rs. 70.00 crore which included Rs. 50.00 crore from the State Bank of India, Rs. 10.00 crore from IDBI Bank Limited and Rs. 10.00 crore from the Federal Bank Limited.

Credit Rating

The Company has been assigned the following ratings:

Rating Agency	Instrument	Rating type	Amount	Rating(s) assigned
Acuite Ratings & Research Limited	Bank Loans	Long Term	292.50 crore	#ACUITE A-/ Outlook: Stable
Acuite Ratings & Research Limited	Non-Convertible Debentures	Long Term	37.50 crore	#ACUITE A-/ Outlook: Stable
Brickwork Ratings India Private Limited	Non-Convertible Debentures	Long Term	35.00 crore	*BWR BBB+/ Outlook Stable

#External credit rating "A- STABLE" assigned to Non-convertible Debenture and long term Bank facilities has been reviewed by Acuite on February 04, 2021.

*External credit rating "BBB+ STABLE" assigned to Non-convertible Debentures has been reviewed by Brick works on July 30, 2021. The balance amount of Rs. 2.50 crore has neither been raised nor shall be raised, hence the amount for rating of NCD was reduced to Rs. 35.00 crore from Rs. 37.50 crore.

Human Resource

KHFL believes that its competitive advantage lies in its people. The Company's people bring to the stage multi-sectoral experience, technological experience and domain knowledge. The Company always takes decisions in alignment with the professional and personal goals of employees, achieving an ideal work-life balance and enhancing pride in association. The Company's employee count stood at 372 as of March 31, 2022.

NHB Guidelines and Prudential Norms

KIFS Housing has complied with the guidelines issued by NHB regarding accounting guidelines, prudential norms for asset classification, income recognition, provisioning, capital adequacy, concentration of credit, credit rating, Know Your Customer (KYC) guidelines and Anti Money Laundering (AML) Standards, Fair Practices Code, grievance redressal mechanism, valuation of properties, recovery of dues, channel partners and real estate and capital market exposures. KIFS Housing had no investment in excess of the limits prescribed by NHB with any one company or any single group of companies. KIFS Housing has not made investment in any of the promoter group companies during the year.

The Company is making extra provision beyond NHB norms.



Risk Management

KHFL has a Risk Management framework approved by the Board of Directors. Risk Management Framework provides the mechanism for risk assessment the Company has an Asset Liability Management (ALM) policy approved by the Board. During the year, the Risk Management Committee reviewed the risks associated with the business of Company, its root causes and the efficacy of the measures taken to mitigate the same. The observations of the Risk Management Committee if any, on the key risks associated with the business and ALM are reported to the board from time to time. KIFS Housing manages various risks like financial risk, operational risk, marketing risk, external risk and regulatory risks associated with the mortgage business. The Board of Directors also reviews the key risks associated with the business and ALM of the Company, the procedures adopted to assess the risks, efficacy and mitigation measures.

Internal Audit Control, Internal Financial Control and their Adequacy

KIFS Housing has an adequate system of internal control in place which has been designed to provide a reasonable assurance with regard to maintaining of proper accounting controls, monitoring of operations, protecting assets from unauthorized use or losses, compliance with regulations and for ensuring reliability of financial reporting. KIFS Housing has robust internal audit programme, where the internal auditors, an independent firm of chartered accountants, conduct a audits with a view to not only test adherence to laid down policies and procedures but also to suggest improvements in processes and systems which are further discussed with the management and appropriate measures and actions are taken thereafter. Internal audit observations and recommendations are reported to the Audit Committee, which monitors the implementation of such recommendations

The Company's internal financial control over financial reporting is a process designed to provide reasonable assurance regarding the reliability of financial reporting and the preparation of financial statements for external purposes in accordance with generally accepted accounting principles. The Company's internal financial control over financial reporting includes those policies and procedures that-

- Pertains to the maintenance of records that in reasonable detail accurately and fairly reflect the transactions and dispositions of the assets of the Company
- Provide reasonable assurance that transactions are recorded as necessary to permit preparation of financial statements in accordance with generally accepted accounting principles and that receipts and expenditures of the Company are being made only in accordance with authorizations of Management and Directors of the Company and
- Provide reasonable assurance regarding prevention or timely detection of unauthorized acquisition, use or disposition of the Company's assets that could have a material effect on the financial statements.

Information System Audit

In terms of the Information Technology Framework for HFCs dated 15 June 2018, HFCs are required to have an information system audit at least once in 2 years.

During the year under review, a system audit was conducted by M/s. Gattani Jajoo and Company, Chartered Accountants, an empanelled audit firm. The areas audited were IT General Controls, Cyber Security Controls and Information Security. Necessary continuous improvement actions have been taken in line with the audit observations.



ANNEXURE VI

Form No. MR-3

SECRETARIAL AUDIT REPORT

[Pursuant to Section 204 (1) of the Companies Act, 2013 and Rule no. 9 of the Companies (Appointment and Remuneration of Managerial Personnel) Rules, 2014]

To The Members, KIFS HOUSING FINANCE LIMITED B-81, Pariseema Complex, C. G. Road, Ellisbridge, Ahmedabad Gujarat- 380006.

We have conducted the Secretarial Audit of the compliance of applicable statutory provisions and the adherence to good corporate practices by **KIFS Housing Finance Limited(CIN: U65922GJ2015PLC085079)** (hereinafter called 'the Company') for the year ended on 31st March, 2022 (the 'audit period'). Secretarial Audit was conducted in a manner that provided us a reasonable basis for evaluating the corporate conducts/statutory compliances and expressing our opinion thereon.

Based on our verification of the Company's books, papers, minute books, forms and returns filed and other records maintained by the Company and also the information provided by the Company, its officers, agents and authorized representatives during the conduct of Secretarial Audit; we hereby report that in our opinion, the Company has, during the audit period complied with the statutory provisions listed hereunder and also that the Company has proper Board processes and compliance mechanism in place to the extent, in the manner and subject to the reporting made hereinafter.

We have examined the books, papers, minute books, forms and returns filed and other records maintained by the Company for the financial year ended on 31st March, 2022 according to the provisions of:

- 1. The Companies Act, 2013 (the 'Act') and the Rules made thereunder;
- 2. The Securities Contracts (Regulation) Act, 1956 (SCRA) and the rules made thereunder [Not Applicable during the Audit period]
- 3. The Depositories Act, 1996 and the Regulations and Bye-laws framed thereunder;
- **4.** Foreign Exchange Management Act, 1999 and the Rules and Regulations made thereunder to the extent of Foreign Direct Investment, Overseas Direct Investment and External Commercial Borrowings[Not Applicable during the Audit period]
- **5.** The following Regulations and Guidelines prescribed under the Securities and Exchange Board of India Act, 1992 ('SEBI Act'):
- (a) The Securities and Exchange Board of India (Prohibition of Insider Trading) Regulations, 2015. [Applicable Limited to the extent of Listed Debt Securities];
- (b) The Securities and Exchange Board of India (Substantial Acquisition of Shares and Takeovers) Regulations, 2011 [Not Applicable during the Audit period];
- (c) The Securities and Exchange Board of India (Issue of Capital and Disclosure Requirements) Regulations, 2009 [Not Applicable during the Audit Period];
- (d) The Securities and Exchange Board of India (Registrars to an Issue and Share Transfer Agents) Regulations, 1993 regarding the Companies Act and dealing with client [Not Applicable during the Audit period];



- (e) The Securities and Exchange Board of India (Listing Obligations and Disclosure Requirements) Regulations, 2015. [Applicable Limited to the extent of Listed Debt Securities];
- (f) The Securities and Exchange Board of India (Issue and Listing of Debt Securities) Regulations, 2008. [Not Applicable during the Audit period];
- (g) The Securities and Exchange Board of India (Delisting of Equity Shares) Regulations, 2009 [Not Applicable during the Audit period];
- (h) The Securities and Exchange Board of India (Buyback of Securities) Regulations, 1998 [Not Applicable during the Audit period];
- **6.** We further report that based on the information received and records maintained by the Company, in our opinion the Company has complied with the provisions of:
- (a) Master Direction Non-Banking Financial Company Housing Finance Company (Reserve Bank) Directions, 2021, issued by Reserve Bank of India.
- (b) The National Housing Banking Act, 1987;
- (c) The Housing Finance Companies (NHB) Directions, 2010 as amended from time to time.
- (d) National Housing Bank Circulars, Notifications and guidelines as applicable.

We have also examined compliance with the applicable clauses of the Secretarial Standards issued by the Institute of Company Secretaries of India (ICSI).

During the period under review, the Company has complied with the provisions of the Act, Rules, Regulations, Guidelines, Standards etc. mentioned above.

7. We further report that –

The Board of Directors of the Company is duly constituted with proper balance of Executive Directors, Non-Executive Directors, Women Director and Independent Director. The changes in the composition of the Board of Directors that took place during the period under review were carried out in compliance with the provisions of the Act.

Adequate notice is given to all directors to schedule the Board Meetings, agenda and detailed notes on agenda were sent at least seven days in advance, and where the same were given at shorter notice than seven days, prior consent thereof were obtained and a system exists for seeking and obtaining further information and clarifications on the agenda items before the meeting and for meaningful participation at the meeting.

Decisions at the meetings of the Board of Directors of the Company and at Committees were carried through on the basis of majority and views of the members are captured and recorded as part of the minutes.

We further report that -

There are adequate systems and processes in the Company commensurate with the size and operations of the Company to monitor and ensure compliance with the applicable laws, rules, regulations and guidelines.



8. We further report that during the Audit Period:

- (a) Mr. Rajesh P. Khandwala (DIN:00477673) was re-appointed as Managing Director of the Company for the period of 5 years with effect from 4th March, 2021 till 03rd March, 2026 at the 6th Annual General Meeting dated 1st July, 2021.
- (b) Mr. Vimal P. Khandwala (DIN:00477768) was re-appointed as Managing Director of the Company for the period of 5 years with effect from 4th March, 2021 till 03rd March 2026 at the 6th Annual General Meeting dated 1st July,2021.
- (c) Mr. Deepak Kumar Ajmera, CFO of the Company resigned from the post w.e.f 7th March, 2022. As on the financial year end dated 31st March, 2022, the office of CFO is vacant and the Company is in process to fill the same.

FOR KIRAN DOSHI & CO

Company Secretaries

Sd/-KIRAN P. DOSHI (Proprietor)

CP. No.: 9890 ACS No: 23985 Peer Reviewed Firm: 1977/2022 UDIN No.: A023985D000408523

Place: Mumbai Date: May 27, 2022.

Note: This report is to be read with our letter of even date which is annexed to this report as Annexure -1 and forms an integral part of this report.



Annexure I

To The Members, KIFS HOUSING FINANCE LIMITED B-81, Pariseema Complex, C. G. Road, Ellisbridge, Ahmedabad Gujarat- 380006.

- 1. Our report of even date is to be read along with this letter. Maintenance of secretarial record is the responsibility of the management of the company. Our responsibility is to express an opinion on these secretarial records based on our audit.
- 2. We have followed the audit practices and processes as were appropriate to obtain reasonable assurance about the correctness of the contents of the Secretarial records. The verification was done on test basis to ensure that correct facts are reflected in secretarial records. We believe that the processes and practices, we followed provide a reasonable basis for our opinion.
- 3. We have not verified the correctness and appropriateness of financial records and Books of Accounts of the company.
- 4. Where ever required, we have obtained the Management representation about the compliance of laws, rules and regulations and happening of events etc.
- 5. The compliance of the provisions of Corporate and other applicable laws, rules, regulations, standards is the responsibility of management. Our examination was limited to the verification of procedures on test basis.
- 6. The Secretarial Audit report is neither an assurance as to the future viability of the company nor of the efficacy or effectiveness with which the management has conducted the affairs of the company.

FOR KIRAN DOSHI & CO

Company Secretaries

Sd/KIRAN P. DOSHI
(Proprietor)

CP. No.: 9890 ACS No: 23985 Peer Reviewed Firm: 1977/2022 UDIN No.: A023985D000408523

Place: Mumbai Date: 27th May, 2022.



INDEPENDENT AUDITOR'S REPORT ON FINANCIAL STATEMENTS

To The Members of KIFS Housing Finance Limited

Report on the financial statements

Opinion

We have audited the accompanying financial statements of **KIFS Housing Finance Limited** ('the Company'), which comprise the Balance Sheet as at 31stMarch2022, the Statement of Profit and Loss (including Other Comprehensive Income), the Statement of Changes in Equity andthe Statement of Cash Flows for the year then ended, and notes to the financial statements, including a summary of significant accounting policies and other explanatory information (herein after referred to as 'the financial statements').

In our opinion and to the best of our information and according to the explanations given to us, the aforesaid financial statements give the information required by the Companies Act, 2013 ("the Act") in the manner so required and give a true and fair view in conformity with the Indian Accounting Standards prescribed under section 133 of the Act read with the Companies (Indian Accounting Standards) Rules, 2015, as amended, ("Ind AS") and other accounting principles generally accepted in India, of the state of affairs of the Company as at 31st March 2022, the profit and total comprehensive income, changes in equity and its cash flows for the year ended on that date.

Basis for Opinion

We conducted our audit in accordance with the Standards on Auditing (SAs) specified under Section 143(10) of the Act. Our responsibilities under those Standards are further described in the Auditors Responsibilities for the Audit of the financial statements section of our report. We are independent of the Company in accordance with the Code of Ethics issued by the Institute of Chartered Accountants of India together with the ethical requirements that are relevant to our audit of the financial statements under the provisions of the Act and the Rules thereunder, and we have fulfilled our other ethical responsibilities in accordance with these requirements and the Code of Ethics. We believe that the audit evidence we have obtained is sufficient and appropriate to provide a basis for our opinion.

Key Audit Matters

Key audit matters are those matters that, in our professional judgment, were of most significance in our audit of the financial statements of the current period. These matters were addressed in the context of our audit of the financial statements as a whole, and in forming our opinion thereon, and we do not provide a separate opinion on these matters. We have determined that the matters described below to be the Key Audit Matters to be communicated in the Report:

Sr. No.	Key Audit Matters	How was the matter addressed in our audit
	Impairment of Loans as at Balance Sheet Date (Expected Credit Losses): (Refer Note No. 7 & 39 to the financial statements) Ind AS 109 requires the Company to provide for impairment of its loans designated at amortised cost using the expected credit loss (ECL) approach. ECL involves an estimation of probability weighted loss on loans receivable over their life, considering reasonable and supportable information about past events, current conditions and forecast of future economic conditions which could	We have performed following audit procedures: (a) Assessed Company's accounting policies for impairment of loans and their compliance with Ind AS. (b) Assessed Company's policies with respect to moratorium pursuant to the Reserve Bank of India circular dated 27th March, 2020 ("RBI circular") allowing lending institutions to offer moratorium to borrowers.



Sr. No.	Key Audit Matters	How was the matter addressed in our audit
	impact the credit quality of the Company's loan receivables. In the process, significant degree of judgment has been applied by the management for; (a) Staging of the loan receivable (i.e., classification in significant increase in credit risk ("SICR") and default categories) (b) Grouping of borrowers based on category of loans. (c) Estimation of life of loans under various stages for each category, recoverable amounts in case of defaults etc. (d) Determining macro-economic factors impacting the credit quality of loans (e) Estimation of losses for loans receivable with no/minimal historical defaults. (f) Determination of whether restructuring of principal/interest to a borrower under regulatory directions resulting in restructuring conclusion under Ind AS is subject to interpretation/judgment. In financial year 2021-22, the Company hascontinued additionalfloating provision made in financial year 2020-21 on account of Covid-19 amounting to Rs 36.35 lakhs. Since the loan receivable form major portion of Company's assets and due to the significance of judgments used in classifying loans into various stages as stipulated in Ind AS 109 and determining related impairment provision requirements as accentuated by Covid-19 pandemic, this is considered to be area of key focus of overall Company audit and thus a key audit matter.	(c) Evaluated reasonableness of management estimates by understanding the process of ECL estimation and related assumptions and tested the controls around data extraction and validation. (d) Assessed the criteria for staging of financial assets based on their past-due status to check compliance with the requirement of Ind AS 109. Tested a sample of stage 1 assets to assess whether any SICR or loss indicators were present requiring them to be classified under stage 2 and stage 3. (e) Tested the ECL model, including assumptions and underlying computation. Assessed the floor / minimum rates of provisioning applied by the Company for loans receivable with inadequate historical defaults. (f) Assessed the additional considerations applied by the management for staging of loans as SICR or default categories in view of factors caused by Covid-19. (g) Tested a sample of exposures, the appropriateness of determining exposure at default ("EAD"), calculation of probability of default ("EAD") and Loss given default ("LGD") in calculation.

Information Other than the financial statements and Auditor's Report Thereon

The Company's Board of Directors is responsible for the preparation of the other information. The other informationcomprises the information included in the Management Discussion and Analysis, Board's Report including Annexures to Board's Report but does not include the financial statements and our auditor's report thereon. Our opinion on the financial statements does not cover the other information and we do not express any formof assurance conclusion thereon.



In connection with our audit of the financial statements, our responsibility is to read the other informationand, in doing so, consider whether the other information is materially inconsistent with the financial statements or our knowledge obtained during the course of our audit or otherwise appears to be materially misstated. If, based on the work we have performed, we conclude that there is a material misstatement of this other information, we are required to report that fact. We have nothing to report in this regard.

Management's Responsibility for the financial statements

The Company's Board of Directors is responsible for the matters stated in section 134(5) of the Act, with respect to the preparation of these financial statements that give a true and fair view of the financial position, financial performance, changes in equityand cash flows of the Company in accordance with the accounting principles generally accepted in India, including the Indian Accounting Standards specified under Section 133 of the Act. This responsibility also includes maintenance of adequate accounting records in accordance with the provisions of the Act for safeguarding the assets of the Company and for preventing and detecting frauds and other irregularities; selection and application of appropriate implementation and maintenance of accounting policies; making judgments and estimates that are reasonable and prudent; and design, implementation and maintenance of adequate internal financial controls, that were operating effectively for ensuring the accuracy and completeness of the accounting records, relevant to the preparation and presentation of the financial statements that give a true and fair view and are free from material misstatement, whether due to fraud or error.

In preparing the financial statements, management is responsible for assessing the Company's ability to continue as a going concern, disclosing, as applicable, matters related to going concern and using the going concern basis of accounting unless management either intends to liquidate the Company or to cease operations, or has no realistic alternative but to do so.

The Board of Directors are responsible for overseeing the Company's financial reporting process.

Auditor's Responsibility for the Audit of the Financials Statements

Our objectives are to obtain reasonable assurance about whether the financial statements as a wholeare free from material misstatement, whether due to fraud or error, and to issue an auditor's reportthat includes our opinion. Reasonable assurance is a high level of assurance but is not a guaranteethat an audit conducted in accordance with SAs will always detect a material misstatement when itexists. Misstatements can arise from fraud or error and are considered material if, individually or in theaggregate, they could reasonably be expected to influence the economic decisions of users taken onthe basis of these financial statements.

As part of an audit in accordance with SAs, we exercise professional judgment and maintainprofessional skepticism throughout the audit. We also:

- Identify and assess the risks of material misstatement of the financial statements, whether due to fraud or error, design and perform audit procedures responsive to those risks, and obtain audit evidence that is sufficient and appropriate to provide a basis for our opinion. The risk of not detecting a material misstatement resulting from fraud is higher than for one resulting from error, as fraud may involve collusion, forgery, intentional omissions, misrepresentations, or the override of internal control.
- Obtain an understanding of internal control relevant to the audit in order to design audit procedures that are appropriate in the circumstances. Under section 143(3)(i) of the Act, we are also responsible for expressing our opinion on whether the company has adequate internal financial controls system in place and the operating effectiveness of such controls.



- Evaluate the appropriateness of accounting policies used and the reasonableness of accounting estimates and related disclosures made by management.
- Conclude on the appropriateness of management's use of the going concern basis of accounting and, based on the audit evidence obtained, whether a material uncertainty exists related to events or conditions that may cast significant doubt on the Company's ability to continue as a going concern. If we conclude that a material uncertainty exists, we are required to draw attention in our auditor's report to the related disclosures in the financial statements or, if such disclosures are inadequate, to modify our opinion. Our conclusions are based on the audit evidence obtained up to the date of our auditor's report. However, future events or conditions may cause the Company to cease to continue as a going concern.
- Evaluate the overall presentation, structure and content of the financial statements, including the disclosures, and whether the financial statements represent the underlying transactions and events in a manner that achieves fair presentation.

Materiality is the magnitude of misstatements in the financial statements that, individually or in aggregate, makes it probable that the economic decisions of a reasonably knowledgeable user of the financial statements may be influenced. We consider quantitative materiality and qualitative factors in (i) planning the scope of our audit work and in evaluating the results of our work; and (ii) to evaluate the effect of any identified misstatements in the financial statements.

We communicate with those charged with governance regarding, among other matters, the plannedscope and timing of the audit and significant audit findings, including any significant deficiencies in the internal control that we identify during our audit.

We also provide those charged with governance with a statement that we have complied with relevantethical requirements regarding independence, and to communicate with them all relationships and other matters that may reasonably be thought to bear on our independence, and where applicable, related safeguards.

From the matters communicated with those charged with governance, we determine those mattersthat were of most significance in the audit of the financial statements of the current period and aretherefore the key audit matters. We describe these matters in our auditor's report unless law orregulation precludes public disclosure about the matter or when, in extremely rare circumstances, we determine that a matter should not be communicated in our report because the adverse consequences of doing so would reasonably be expected to outweigh the public interest benefits of such communication.

Report on Other Legal and Regulatory Requirements

- 1) As required by the Companies (Auditor's Report) Order, 2020 ("the Order") issued by the CentralGovernment of India in terms of section 143(11) of the Act, we give in the **Annexure A**, a statement on the matters specified in the paragraphs 3 and 4 of the order, to the extent applicable.
- 2) As required by Section 143(3) of the Act, we report that:
 - (a) We have sought and obtained all the information and explanations which to the best of our knowledge and belief were necessary for the purposes of our audit;
 - (b) In our opinion, proper books of account as required by law have been kept by the Company so far as it appears from our examination of those books;
 - (c) The Balance Sheet, the Statement of Profit and Loss including Other Comprehensive Income, Statement of Changes in Equity and the Statement of Cash Flows dealt with by this Report are in agreement with the books of account;



- (d) In our opinion, the aforesaidfinancial statements comply with the Indian Accounting Standards specified under Section 133 of the Act read with Rule 7 of the Companies (Accounts) Rules, 2014;
- (e) On the basis of the written representations received from the directors as on 31stMarch,2022 taken on record by the Board of Directors, none of the director is disqualified as on 31st March, 2022 from being appointed as a director in terms of Section 164(2) of the Act;
- (f) With respect to the adequacy of the internal financial controls over financial reporting of the Company and the operating effectiveness of such controls refer to our separate report in "Annexure B";
- (g) With respect to the other matters to be included in the Auditor's Report in accordance with the requirements of section 197(16) of the Act, as amended, we report that, in our opinion and to the best of our information and according to the explanations given to us, the remuneration paid by the Company to its directors during the year is in accordance with the provisions of section 197 of the Act.
- (h) With respect to the other matters to be included in the Auditor's Report in accordance with Rule 11 of the Companies (Audit and Auditors) Rules, 2014, as amended in our opinion and to the best of our information and according to the explanations given to us:
 - (i) The Company does not have any pending litigations which can have an impact on its financial position in its financial statements.
 - (ii) The Company did not have any long term contracts including derivative contracts for which there were any material foreseeable losses;
 - (iii) There are no such amounts, required to be transferred to the Investor Education and Protection Fund by the Company.
 - (iv) (a) The Management has represented that, to the best of its knowledge and belief, as disclosed in the notes to accounts, no funds have been advanced or loaned or invested (either from borrowed funds or share premium or any other sources or kind of funds) by the Company to or in any other person or entity, including foreign entity ("Intermediaries"), with the understanding, whether recorded in writing or otherwise, that the Intermediary shall, whether, directly or indirectly lend or invest in other persons or entities identified in any manner whatsoever by or on behalf of the Company ("Ultimate Beneficiaries") or provide any guarantee, security or the like on behalf of the Ultimate Beneficiaries:
 - (b) The Management has represented, that, to the best of its knowledge and belief, as disclosed in the notes to accounts, no funds have been received by the Company from any person or entity, including foreign entity ("Funding Parties"), with the understanding, whether recorded in writing or otherwise, that the Company shall, whether, directly or indirectly, lend or invest in other persons or entities identified in any manner whatsoever by or on behalf of the Funding Party ("Ultimate Beneficiaries") or provide any guarantee, security or the like on behalf of the Ultimate Beneficiaries;
 - (c) Based on the audit procedures that have been considered reasonable and appropriate in the circumstances, nothing has come to our notice that has caused us to believe that the representations under sub-clause (i) and (ii) of Rule 11(e), as provided under h (iv) (a) and (b) above, contain any material misstatement.
 - (v) During the current year, the Company has neither declared nor paid any dividend.

For Manubhai & Shah LLP Chartered Accountants FRN: 106041W/W100136

sd/-

CA. Laxminarayan Yekkali

Partner

Membership No.: 114753

Place: Mumbai Date: May 27, 2022

UDIN: 22114753AJSZXZ5071



ANNEXURE - A TO THE INDEPENDENT AUDITOR'S REPORT

(Referred to in paragraph 1 under 'Report on Other Legal and Regulatory Requirements' section of our report of even date)

- (i) (a) i. The Company has maintained proper records showing full particulars, including quantitative details and situation of property, plant and equipment and relevant details of right-of-use assets;
 - ii. The Company has maintained proper records showing full particulars of Intangible Assets.
 - (b) The Company has a program of verification to cover all items of property, plant and equipment in a phased manner which, in our opinion, is reasonable having regard to the size of the Company and the nature of its property, plant and equipment. In our opinion, and according to the information and explanations given to us, no material discrepancies have been noticed on such verification.
 - (c) According to the information and explanations given to us and on the basis of our examination of the records, the Company does not have anyimmovable properties (other than immovable properties where the Company is the lessee and the lease agreements are duly executed in favour of the Company) disclosed in the financial statements included in Property, Plant and Equipment.
 - (d) The company has not revalued its Property, Plant and Equipment (including right of use assets) or intangible assets during the year.
 - (e) No proceedings have been initiated during the year or are pending against the Company as at 31stMarch 2022 for holding any benami property under the Benami Transactions (Prohibition) Act, 1988 (as amended in 2016) and rules made thereunder.
- (ii) (a) The Company is in the business of providing loans and does not have any physical inventories. Accordingly, the provision of clause 3(ii)(a) of the Orderis not applicable to the Company.
 - (b) According to the information and explanations given to us, the Company has been sanctioned working capital limits in excess of Rs.five crores in aggregate, from banks or financial institutions on the basis of security of Loans. Based on our examination of the records of the Company, the quarterly returns/ statements filed by the Company with the said banks / financial institutions are in agreement with books of accounts maintained.
- (iii) (a) The Company is primarily engaged in lending activities and hence reporting under clause 3(iii)(a), of the Order is not applicable to the Company.
 - (b) The Company beinga Non-Banking Financial Company ('NBFC'), registered under RBI, Act 1934., in our opinion and according to the information and explanations given to us, the investments made, security given and the terms and condition of the grants of loans and advances in the nature of loans, during the year areprimafacienot prejudicial to the interest of the Company. The Company has not provided any guarantees during the year.
 - (c) In respect of loans given and advances in the nature of loans, the Company has stipulated the schedule of repayment of principal and payment of interest. However, given the nature of business of the Company being NBFC, there are some cases during the year and as at March 31, 2022 wherein the amounts were overdue vis-a-vis stipulated terms.
 - (d) In respect of loans granted and advances in the nature of loans provided by the Company, there is no overdue amount for more than ninety days as at March 31, 2022 except for the following cases:

Rs. in Lakhs

Number of Cases	Principal Amount overdue	Interest amount overdue	Total Amount due
62	528.59	42.66	571.25



According to the information and explanation made available to us, reasonable steps are taken by the Company for recovery of the principal and interest.

- (a) The Company is primarily engaged in lending activities and hence reporting under clause 3(iii)(e), of the Order is not applicable to the Company.
- (b) Based on the information and explanations provided to us, the Company has not granted any loans or advances in the nature of loans either repayable on demand or without specifying any terms or period of repayment during the year.
- (I) In our opinion and according to the information and explanations given to us, there are no loans, investments, guarantees and securities given in respect of which provisions of Sections 185 and 186 of the Companies Act, 2013 are applicable.
- (ii) According to the information and explanations given to us, the Company has not accepted any deposits from the public as per the provisions of section 73, 74, 75 and 76 or any other relevant provisions of the Act and the Rules framed there under to the extent notified.
- (iii) We are informed that maintenance of cost records prescribed by the Central Government of India under section 148(1) of the Act, is not applicable in respect of Company's business.
- (iv) (a) According to the information and explanations given to us and based on the records of the Company examined by us, in our opinion, the Company is generally regular in depositing the undisputed statutory dues, including Provident Fund, Employees' State Insurance, Income-tax, Excise Duty, Custom Duty, Goods and Service Tax, Cess and other material statutory dues, as applicable, with the appropriate authorities.
 - (b) According to the information and explanations given to us and based on the records of the Company examined by us, in our opinion, no undisputed amounts payable in respect of Provident Fund, Employees' State Insurance, Income-tax, Excise Duty, Custom Duty, Goods and Service Tax, Cess and other material statutory dues, as applicable were in arrears as at 31st March 2022 for a period of more than six months from the date they became payable.
 - (c) According to the information and explanations given to us and based on the records of the Company examined by us, there are no dues of Income Tax, Service Tax, Sales Tax, Excise Duty, Custom Duty, Value Added Tax, Goods and Service Tax, Cess and other statutory dues as at 31st March 2022 which have not been deposited on accounts of any disputes.
- (v) There were no transactions relating to previously unrecorded income that have been surrendered or disclosed as income during the year in the tax assessments under the Income Tax Act, 1961 (43 of 1961).
- (vi) (a) According to the records of the Company examined by us and the information and explanations given to us, the Company has not defaulted in repayment of loans and interest on loansfrom financial institution, bank, and dues to debenture holders.
 - (b) The Company has not been declared wilful defaulter by any bank or financial institution or other lender.
 - (c) In our opinion and according to the information and explanations given to us, the Company has utilized the term loans obtained from banks during the year for the purposes for which they were obtained, other than temporary deployment pending application of proceeds.
 - (d) On an overall examination of the financial statements of the Company, funds raised on short-term basis do not seem to have used during the year for long term purposes.
 - (e) The Company does not have any subsidiaries, associates, or joint ventures. Accordingly, reporting requirements of clause 3(ix)(e) of the Order is not applicable to the Company.



- (f) The Company does not have any subsidiaries, associates, or joint ventures. Accordingly, reporting requirements of clause 3 (ix)(f) of the Order is not applicable to the Company.
- (I) (a) In our opinion, and according to the information and explanations given to us, the Company did not raise any money by way of initial public offer or further public offer (including debt instruments) during the year.
 - (b) According to the information and explanations given to us and based on our examination of the records of the Company, the Company has not made any preferential allotment or private placement of shares or fully or partly convertible debentures during the year.
- (ii)(a) To the best of our knowledge, no material fraud on or by the Company has been noticed or reported during the year nor have we been informed of any such case by the Management.
 - (b) No report under sub-section (12) of section 143 of the Companies Act has been filed in Form ADT-4 as prescribed under rule 13 of Companies (Audit and Auditors) Rules, 2014 with the Central Government, during the year and up to the date of this report
 - (c) As represented by the management, there are no whistle blower complaints received by the company during the year.
- (iii) In our opinion and according to the information and explanations given to us, the Company is not a Nidhi Company. Accordingly, reporting as per clause3 (xii) of the Order is not required.
- (iv) According to the information and explanations given to us and based on our examination of the records of the Company, transactions with related parties are in compliance with sections 177 and 188 of the Act where applicable and details of such transactions have been disclosed in the financial statements as required by the applicable Indian Accounting Standards.
- (v) (a) In our opinion the Company has an internal audit system commensurate with the size and nature of its business.
 - (b) We have considered, the internal audit reports for the year under audit, issued to the Company, in determining nature, timing and extent of our audit procedure.
- (vi) According to the information and explanations given to us and based on our examination of the records of the Company, the Company has not entered into any non-cash transactions with its directors or persons connected with them. Accordingly, reporting as per clause 3(xy) of the Order is not required.
- (xvi) (a) In our opinion, the company is not required to be registered under section 45-IA of the Reserve Bank of India Act, 1934, hence reporting requirement of clause 3(xvi) (a) of the Order is not applicable to the Company.
 - (b) The Company is a registered Housing Finance Company (HFC) and holds a valid Certificate of Registration from National Housing Bank and hence reporting under clause 3(xvi) (b)of the Order is not applicable to the Company.
 - (c) The Company is not a Core Investment Company (CIC) as defined in the regulations made by the Reserve Bank of India and hence reporting under clause 3(xvi) (c) of the Order is not applicable to the Company.
 - (d) According to the information and explanations given to us, there is no CIC in the group.



- (xvii) The Company has not incurred cash losses in the financial year and in the immediately preceding financial year.
- (xviii) There has been no resignation of the statutory auditors of the Company during the year.
- (xix) On the basis of the financial ratios, ageing and expected dates of realization of financial assets and payment of financial liabilities, other information accompanying the financial statements and our knowledge of the Board of Directors and Management plans and based on our examination of the evidence supporting the assumptions, nothing has come to our attention, which causes us to believe that any material uncertainty exists as on the date of the audit report indicating that Company is not capable of meeting its liabilities existing at the date of balance sheet as and when they fall due within a period of one year from the balance sheet date. We, however, state that this is not an assurance as to the future viability of the Company. We further state that our reporting is based on the facts up to the date of the audit report and we neither give any guarantee nor any assurance that all liabilities falling due within a period of one year from the balance sheet date, will get discharged by the Company as and when they fall due.
- (xx)(a) There are no unspent amounts towards Corporate Social Responsibility (CSR) requiring a transfer to a Fund specified in Schedule VII to the Companies Act in compliance with second proviso to sub-section (5) of Section 135 of the said Act.
 - (b) According to the information and explanation given to us, no amount is remaining unspent towards Corporate Social Responsibility (CSR) ongoing project, which was required to be transferred to special account in compliance with provision of sub-section (6) of Section 135 of the said Act.

For Manubhai & Shah LLP Chartered Accountants FRN: 106041W/W100136

sd/-

CA. Laxminarayan Yekkali Partner

Membership No.: 114753

Place: Mumbai Date: May 27, 2022

UDIN: 22114753AJSZXZ5071



ANNEXURE - B TO THE INDEPENDENT AUDITOR'S REPORT

The Annexure referred to in paragraph 2(f) under "Report on Other Legal and Regulatory Requirements" section of our report of even date,

Report on the Internal Financial Controls under Clause (i) of Sub-section 3 of Section 143 of the Companies Act, 2013 ("the Act")

We have audited the internal financial controls over financial reporting of **KIFS Housing Finance Limited**("the Company") as of 31stMarch,2022 in conjunction with our audit of the financial statements of the Company for the year ended on that date.

Management's Responsibility for Internal Financial Controls

The Board of Directors of the Companyare responsible for establishing and maintaining internal financial controls based on the internal control over financial reporting criteria established by the Company considering the essential components of internal control stated in the Guidance Note on Audit of Internal Financial Controls over Financial Reporting issued by the Institute of Chartered Accountants of India ('ICAI'). These responsibilities include the design, implementation and maintenance of adequate internal financial controls that were operating effectively for ensuring the orderly and efficient conduct of its business, including adherence to company's policies, the safeguarding of its assets, the prevention and detection of frauds and errors, the accuracy and completeness of the accounting records, and the timely preparation of reliable financial information, as required under the Companies Act, 2013.

Auditor's Responsibility

Our responsibility is to express an opinion on the Company's internal financial controls over financial reporting based on our audit. We conducted our audit in accordance with the Guidance Note on Audit of Internal Financial Controls over Financial Reporting issued by ICAI (the "Guidance Note") and the Standards on Auditing prescribed under section 143(10) of the Act, to the extent applicable to an audit of internal financial controls. Those Standards and the Guidance Note require that we comply with ethical requirements and plan and perform the audit to obtain reasonable assurance about whether adequate internal financial controls over financial reportingwas established and maintained and if such controls operated effectively in all material respects.

Our audit involves performing procedures to obtain audit evidence about the adequacy of the internal financial controls system over financial reporting and their operating effectiveness. Our audit of internal financial controls over financial reporting included obtaining an understanding of internal financial controls over financial reporting, assessing the risk that a material weakness exists, and testing and evaluating the design and operating effectiveness of internal control based on the assessed risk. The procedures selected depend on the auditor's judgment, including the assessment of the risks of material misstatement of the financial statements, whether due to fraud or error.

We believe that the audit evidence we have obtained is sufficient and appropriate to provide a basis for our audit opinion on the Company's internal financial controls system over financial reporting.



Meaning of Internal Financial Controls over Financial Reporting

A company's internal financial control over financial reporting is a process designed to provide reasonable assurance regarding the reliability of financial reporting and the preparation of financial statements for external purposes in accordance with generally accepted accounting principles. A company's internal financial control over financial reporting includes those policies and procedures that (1) pertain to the maintenance of records that, in reasonable detail, accurately and fairly reflect the transactions and dispositions of the assets of the company; (2) provide reasonable assurance that transactions are recorded as necessary to permit preparation of financial statements in accordance with generally accepted accounting principles, and that receipts and expenditures of the company are being made only in accordance with authorizations of management and directors of the company; and (3) provide reasonable assurance regarding prevention or timely detection of unauthorized acquisition, use, or disposition of the company's assets that could have a material effect on the financial statements.

Inherent Limitations of Internal Financial Controls Over Financial Reporting

Because of the inherent limitations of internal financial controls over financial reporting, including the possibility of collusion or improper management override of controls, material misstatements due to error or fraud may occur and not be detected. Also, projections of any evaluation of the internal financial controls over financial reporting to future periods are subject to the risk that the internal financial control over financial reporting may become inadequate because of changes in conditions, or that the degree of compliance with the policies or procedures may deteriorate.

Opinion

In our opinion, the Company has, in all material respects, an adequate internal financial controls system over financial reporting and such internal financial controls over financial reporting were operating effectively as at 31st March, 2022, based on the internal control over financial reporting criteria established by the Company considering the essential components of internal control stated in the Guidance Note on Audit of Internal Financial Controls Over Financial Reporting issued by the Institute of Chartered Accountants of India.

For Manubhai & Shah LLP Chartered Accountants FRN: 106041W/W100136

sd/-

CA. Laxminarayan Yekkali Partner

Membership No.: 114753

Place: Mumbai Date: May 27, 2022

UDIN: 22114753AJSZXZ5071



INDEPENDENT AUDITOR'S REPORT

Report on Compliance with the Non-Banking Financial Company - Housing Finance Company (Reserve Bank) Directions, 2021

To
The Board of Directors of
KIFS HOUSING FINANCE LIMITED

Background

Pursuant to the Non-Banking Financial Company - Housing Finance Company(Reserve Bank) Directions, 2021 ("the Directions") which became effective from February 17, 2021, we have examined the matters specified in the Paragraph 70 of the said directions in respect of KIFS Housing Finance Limited (the "Company") for the year ended 31st March 2022.

Management's Responsibility

The Management is responsible for the design and implementation of the internal procedures, systems, processes and controls to ensure compliance with the Directions on an ongoing basis. This responsibility also includes reporting non-compliances, if any, to the National Housing Bank ("the Bank"), Board of the Company and its Audit Committee.

Auditors' Responsibility

Our responsibility is to report on the matters specified in Paragraph 70 of the Directions based on our audit. We conductedour audit in accordance with the Standards on Auditing issued by the Institute of Chartered Accountants of India (ICAI). Those involves performing procedures to obtain audit evidence about the compliance with the Directions. The procedures selected depend on the auditor's judgment, including the assessment of the risks of material misstatement of the information and records, whether due to fraud or error. In making those risk assessments, the auditor considers internal controls relevant to the Company's compliance with the Directions in order to design audit procedures that are appropriate in the circumstances. We believe that the audit evidence we have obtained is sufficient and appropriate to provide a basis for our report. We conducted our examination in accordance with the Guidance Note on Audit Reports and Certificates issued for Special Purpose by the Institute of Chartered Accountants of India.

Conclusion

Based on our examination of the books and records of the Company as produced for our examination and the information and explanations provided to us, we report that:

- (1) The Company had applied for registration as required under Section 29A of the National Housing Bank Act, 1987and has been granted the certificate of registration dated October 27, 2016. In Financial Year 2019-20, the Company has been converted from private limited to public limited (through revised certificate of incorporation dated 24thFebruary, 2020) and thus, it has applied to Reserve Bank of India for fresh certificate of registration vide their application letter dated 27th February, 2020. The fresh certificate of registration is received dated 12th August, 2020.
- (2) The Company is meeting the required Net Owned Fund as prescribed under Section 29A of the National Housing Bank Act, 1987.
- (3) The Company has complied with Section 29C of the National Housing Bank Act, 1987.
- (4) The total borrowings of the Company are within the limits prescribed under paragraph 27.2 of the Directions.



- (5) The Company has complied with the prudential norms on income recognition, accounting standards, asset classification, loan-to-value ratio, provisioning requirements, disclosure in the balance sheet, investment in real estate, exposure to capital market, engagement of brokers and concentration of credit / investments as specified in the Directions.
- (6) The capital adequacy ratio as disclosed in the return submitted to the National Housing Bank has been correctly determined and such ratio is in compliance with the minimum capital to risk weighted asset ratio as prescribed by the Directions.
- (7) The Company has furnished to the Bank within stipulated period the schedule II return for the half year ended on 30thSeptember, 2021 as specified in Directions. The Company has furnished provisional Schedule II return to the Bank for the half year ended on 31stMarch, 2022 as at the date of our report.
- (8) The Company has furnished to the National Housing Bank within stipulated period the schedule III returns on Statutory Liquid Assets as specified in the Directions.
- (9) The Company has complied with the requirements relating to opening of new branches / offices or closure of existing branches / offices as specified in the Directions.
- (10) The Company has not given any loans against security of shares, loans against security of single product (Gold/Jewellery) and loans against Company's own shares.
- (11) The Board of Directors of the Company has passed a resolution for non-acceptance of any public deposits.
- (12) The Company has not accepted any public deposits during the year ended and as at 31 st March 2022.

Restriction of use

This report is issued pursuant to the requirement as per Paragraph 70 of the Directions and should not be used by anyother person or for any other purpose. We neither accept nor assume any duty or liability for any other purpose or to any other party to whom our report is shown or into whose hands it may come without our prior consent in writing.

For Manubhai & Shah LLP Chartered Accountants

FRN: 106041W/W100136

sd/-

CA. Laxminarayan Yekkali Partner

Membership No.: 114753

Place: Mumbai Date: May 27, 2022

UDIN: 22114753AJSZXZ5071



Balance Sheet as at March 31, 2022		A ~	Rs. In Lakh
Particulars	Note No.	March 31, 2022	March 31, 202
ASSETS			
(1) Financial Assets			
(a) Cash and cash equivalents	4	19.35	7.32
(b) Bank balance other than (a) above	5	4,045.79	3,793.58
(c) Derivative financial instruments		-	-
(d) Receivables			
(i) Trade receivables	6	-	-
(ii) Other receivables	6.1	3.88	103.72
(e) Loans	7	48,254.26	44,392.96
(f) Investments	8	7,799.03	11,413.65
(g) Other financial assets	9	125.44	96.75
Total Financial Assets	_	60,247.75	59,807.98
(2) Non-Financial Assets			
(a) Current tax assets (Net)		94.70	-
(b) Deferred tax assets (Net)		365.19	313.49
(c) Property, Plant and Equipment	10	893.45	385.32
(d) Other intangible assets	11	30.41	2.52
(e) Intangible assets under development	11.1	33.08	22.23
(f) Other non-financial assets	12	120.10	120.38
Total Non-Financial Assets	_	1,536.93	843.94
Total Assets	_	61,784.68	60,651.92
LIABILITIES AND EQUITY			
LIABILITIES			
(1) Financial liabilities			
(a) Payables			
Trade Payables	13		
Total outstanding dues to micro enterprises and small enterprises		1.03	-
ii) Total outstanding dues to creditors other			
than micro enterprises and small enterprise	es	183.71	316.16



Other Payables	13.1		
 i) Total outstanding dues to micro enterprises and small enterprises 		-	-
ii) Total outstanding dues to creditors other than micro enterprises and small enterprises		4.29	4.63
(b) Debt securities	14	3,899.55	4,715.48
(c) Borrowings (other than debt securities)	15	26,144.08	25,058.65
(d) Subordinated liabilities		-	-
(e) Other financial liabilities	16	1,229.25	1,578.58
Total Financial Liabilities	_	31,461.91	31,673.50
(2) Non-Financial Liabilities			
(a) Current tax liabilities (Net)		-	14.03
(b) Provisions	17	98.13	114.34
(c) Other non - financial liabilities	18	374.82	305.57
Total Non-Financial Liabilities	_	472.95	433.94
(3) Equity			
(a) Equity share capital	19	24,951.14	24,951.14
(b) Other equity	20	4,898.68	3,593.34
Total Equity		29,849.82	28,544.48
Total Liabilities and Equity		61,784.68	60,651.92

The accompanying notes form an integral part of the Financial Statements 1 to 98

As per our report of even date For Manubhai & Shah LLP Chartered Accountants ICAI Firm Reg. No. 106041W/W100136 For and on behalf of the Board of Directors of KIFS Housing Finance Limited

sd/-	sd/-	sd/-
CA. Laxminarayan P. Yekkali	Rajesh P. Khandwala	Padmanabh Vora
Partner	Chairman and Managing Director	Director
M. No. 114753	DIN: 00477673	DIN: 00003192
	sd/-	
	Tejal Gala Company Secretary M. No. ACS-54456	

Place: Mumbai Date: May 27, 2022 Place: Mumbai Date: May 27, 2022



Statement of Profit and Loss for the year ended March 31, 2022

Rs. In Lakhs

		For the year ended			
Particulars	Note No.	March 31, 2022	March 31, 2021		
Revenue from operations					
(I) Interest Income	21	5,761.19	5,100.49		
(ii) Fees and commission income	22	67.73	159.03		
(iii) Net gain on fair value changes	23	285.10	131.25		
(iv) Net gain on derecognition of financial instruments under amortised cost category		-	-		
(v) Other operating revenue	24	421.19	425.45		
(I) Total Revenue from Operations		6,535.21	5,816.22		
(II) Other Income			-		
(III) Total Income (I - II)		6,535.21	5,816.22		
Expenses:			- ,		
(i) Finance cost	25	1,926.91	1,355.15		
(ii) Impairment on financial instruments under amortised cost	26	526.19	339.97		
(iii) Employee benefits expense	27	1,851.00	1,473.72		
(iv) Depreciation and amortisation expenses	10,11	186.75	119.88		
(v) Other expenses	28	424.98	314.23		
(IV) Total expenses		4,915.83	3,602.95		
(V) Profit before tax (III - IV)		1,619.38	2,213.27		
Tax Expense:			<u> </u>		
Current tax		397.69	525.00		
Excess provision of tax for earlier year		(2.10)	-		
Deferred tax		(59.22)	(80.00)		
(VI) Total tax expense		336.37	445.00		
(VII) Profit for the Year (V - VI)		1,283.01	1,768.27		
(VIII) Other comprehensive income					
Items that will not be reclassified to profit or loss		29.84	1.15		
Income tax relating to items that will not be reclassified to pro	fit or loss	(7.51)	(0.29)		
Items that will be reclassified to profit or loss		-	-		
Income tax relating to items that will be reclassified to profit of	or loss	-	-		
(IX) Total Comprehensive Income (VII + VIII)		1,305.34	1,769.13		
(X) Earnings per Equity Share (for continuing operations)	: 30		<u> </u>		
Basic (Rs.)		0.51	0.71		
Diluted (Rs.)		0.51	0.71		
The accompanying notes form an integral part of the Financia	1 Statements	s 1 to 98			

As per our report of even date For Manubhai & Shah LLP **Chartered Accountants** ICAI Firm Reg. No. 106041W/W100136 For and on behalf of the Board of Directors of **KIFS Housing Finance Limited**

sd/-CA. Laxminarayan P. Yekkali Partner M. No. 114753

sd/-Tejal Gala Place: Mumbai Company Secretary Date: May 27, 2022 M. No. ACS-54456

sd/sd/-Rajesh P. Khandwala Padmanabh Vora Chairman and Managing Director Director DIN: 00477673 DIN: 00003192

> Place: Mumbai Date: May 27, 2022



Statement of Changes in Equity for the year ended March 31, 2022

A. Equity Share Capital

Rs. In Lakhs

					KS. III Lakiis
Particulars	Balance as at 01 April 2021	Changes in Equity Share Capital due to Prior Period errors	Restated balance as at 01 April 2021	Changes in Equity Share Capital during the current year	Balance as at 31 March 2022
Equity Share Capital	24,951.14	-	-	-	24,951.14
					Rs. In Lakhs
Particulars	Balance as at 01 April 2020	Changes in Equity Share Capital due to Prior Period errors	Restated balance as at 01 April 2020	Changes in Equity Share Capital during the current year	Balance as at 31 March 2021
Equity Share Capital	24,951.14	-	-	-	24,951.14

B. Other Equity

Rs. In Lakhs

	Reserves a	and Surplus	Items of OCI	
Particulars	Statutory reserve	Retained earnings	Other comprehensive income (OCI)	Total
Balance as at April 1, 2020	573.08	1,251.13	-	1,824.20
Profit for the year	-	1,768.27	-	1,768.27
Transfer from retained earnings	437.10	(437.10)	-	-
Remeasurement benefit of defined benefit plans	-	-	0.86	0.86
Balance as at March 31, 2021	1,010.18	2,582.30	0.86	3,593.34
Profit for the year	-	1,283.01	-	1,283.01
Transfer from retained earnings	297.55	(297.55)		-
Remeasurement benefit of defined benefit plans	-	-	22.33	22.33
Balance as at March 31, 2022	1,307.73	3,567.76	23.19	4,898.68

Retained earnings

This represents surplus in profit and loss account after appropriations.

Statutory Reserve

As required by section 45-IC of the RBI Act 1934, the company maintains a reserve fund and transfers there in a sum not less than twenty per cent of its netprofit every year as disclosed in the profit and loss account and before any dividend is declared. The company cannot appropriate any sum from the reserve fund except for the purpose specified by Reserve Bank of India from time to time. Till date RBI has not specified any purpose for appropriation of Reserve fund maintained under section 45-IC of RBI Act, 1984.

Other comprehensive income - Employee benefits

This represents remeasurement gain/(loss) on post employement benefit obligations.

The accompanying notes form an integral part of the Financial Statements (Note No. 1 to 98)

As per our report of even date For Manubhai & Shah LLP Chartered Accountants ICAI Firm Reg. No. 106041W/W100136

CA. Laxminarayan P. Yekkali Partner M. No. 114753

Place: Mumbai Date: May 27, 2022 For and on behalf of the Board of Directors of KIFS Housing Finance Limited

Rajesh P. Khandwala
Chairman and Managing Director

DIN: 00477673

an and Managing Director
DIN: 00003192

Tejal GalaCompany Secretary
M. No. ACS-54456

Padmanabh Vora



Cash Flow Statement for the year ended March 31,2022

Rs. In Lakhs

Particulars A. Cash flow from operating activities	For the Year ended March 31, 2022	For the Year ended March 31, 2021
Profit before tax	1,619.38	2,213.27
Adjustments for :	,	,
Depreciation and amortization	186.75	119.88
Net gain on fair value changes	(285.10)	(131.25)
nterest income on loans	(5,761.19)	(5,100.49)
nterest expenses on borrowings	1,926.91	1,355.15
mpairment on financial instruments	526.19	339.97
Operating profit before working capital changes	(1,787.05)	(1,203.47)
Movement in working capital :		
ncrease/(decrease) in other financial liabilities	(730.24)	435.82
ncrease/(decrease) in provisions	(16.21)	47.12
ncrease/(decrease) in other non-financial liabilities	99.09	136.36
ncrease/(decrease) in trade payables	(131.76)	281.07
Increase)/decrease in trade receivables	99.84	148.66
Increase)/decrease in loans	(4,361.33)	(11,484.52)
Increase)/decrease in other financial assets	(28.69)	(3.64)
Increase)/decrease in other non-financial assets	0.28	(50.13)
Movement in working capital - total	(5,069.02)	(10,489.27)
nterest income on loan received	5,735.03	5,038.61
nterest expenses on borrowings paid	(1,978.58)	(1,086.77)
Cash used in operations	(3,099.62)	(7,740.90)
Direct taxes paid (net of refunds)	(504.33)	(547.98)
Net cash used in operating activities (A)	(3,603.95)	(8,288.89)
B. Cash flow from investing activities:		
Purchase of PPE (Net)	(198.17)	(24.82)
Proceeds from / (Purchase of) Mutual Funds (Net)	3,899.70	(9,372.34)
Fixed Deposits matured / (placed) (Net)	(252.21)	(1,086.08)
Net cash generated from / (used in) investing activities (B)	(3,449.32)	(10,483.25)
C. Cash flow from financing activities:		
(Repayment) / proceeds from issuance of Debt Securities	(815.93)	4,715.48
Proceeds from Other Borrowings	1,085.43	13,904.15
<u> </u>	(102.85)	13,904.13
Repayment of lease liabilities Net cash generated from financing activities (C)	166.65	18,619.63
	12.03	· · · · · · · · · · · · · · · · · · ·
Net increase/(decrease) in cash and cash equivalents (A)+(B)+(C) Cash and cash equivalents as at the beginning of the year	7.32	(152.50) 159.83
Cash and cash equivalents as at end of the year	19.35	7.32
Notes:		
T) Components of cash & cash equivalents at the year end	March 31, 2022	March 31,2021
Cash on hand	6.80	7.17
Balance with banks in current accounts	12.55	0.15
Deposits with maturity less than 3 months	-	-
	Total 19.35	7.32

(ii) Cash Flow Statement has been prepared using Indirect Method prescribed under Ind AS 7.



(iii) Reconciliation between the opening and closing balances in the balance sheet for liabilities arising from financing activities are as below:

Rs. In Lakhs

	As at March 31, 2021	Cash flow	Fair Value Charges	Current / Non-Current Classification	As at March 31, 2022
Borrowings - Non Current Borrowings - Current	20,703.63 9,070.50	1,085.43 (815.93)	-	-	21,789.06 8,254.57

The accompanying notes form an integral part of the Financial Statements (Note No. 1 to 98)

As per our report of even date For Manubhai & Shah LLP **Chartered Accountants** ICAI Firm Reg. No. 106041W/W100136 For and on behalf of the Board of Directors of **KIFS Housing Finance Limited**

sd/sd/sd/-CA. Laxminarayan P. Yekkali Rajesh P. Khandwala Padmanabh Vora Director

Partner M. No. 114753 Chairman and Managing Director DIN: 00477673

DIN: 00003192

sd/-

Place: Mumbai Date: May 27, 2022

Tejal Gala Company Secretary M. No. ACS-54456



Notes forming part of Financial Statements for the year ended on March 31, 2022

1. Corporate Information

KIFS Housing Finance Limited (the Company) is a public limited company domiciled in India and incorporated under the provisions of the Companies Act. The Company is a non-deposit taking Housing Finance Company registered with the National Housing Bank (NHB) and is governed by the regulatory framework for Housing Finance Companies (HFCs) as issued by Reserve Bank of India (RBI) and other directions, regulations and circulars issued by NHB. The Company's registered office is at B-81, Pariseema Complex, C.G. Road, Ellisbridge, Ahmedabad, India. The principal place of business of the Company is at C-902, Lotus Corporate Park, Graham Firth Compound, Western Express Highway, Goregaon (East), Mumbai. The principal business is providing finance to individuals, corporates and developers for the purchase, construction, development and repair of houses, apartments and commercial properties in India. The Company also provides loans for specified purposes against the security of immovable property. The Board of Directors approved the financial statements on May 27, 2022.

2. Basis of Preparation & Presentation of Financial Statements

2.1 Statement of Compliance

The financial statements comply in all material aspects with Indian Accounting Standards (Ind AS) as notified under section 133 of the Companies Act, 2013 ('the Act') read with Companies (Indian Accounting Standards) Rules, 2015 and amendments issued thereafter and the provisions of the RBI on the historical cost basis except for certain financial instruments that are measured at fair values. The financial statements have been prepared on a going concern basis.

Effective April 1, 2020, the Company adopted Ind AS and the adoption was carried out in accordance with Ind AS 101, 'First-time Adoption of Indian Accounting Standards', with April 1, 2019 as the transition date. The transition was carried out from Indian Accounting Principles generally accepted in India as prescribed under Section 133 of the Act, read with Rule 7 of the Companies (Accounts) Rules, 2014 as amended (IGAAP).

The Balance Sheet, the Statement of Profit and Loss and the Statement of Changes in Equity are prepared and presented in the format prescribed in the Division III of Schedule III to the Act. The Statement of Cash Flows is prepared and presented as per the requirements of Ind AS 7 'Statement of Cash Flows'.

The Company presents its Balance Sheet in the order of liquidity. An analysis regarding recovery or settlement within 12 months after the reporting date and more than 12 months after the reporting date is presented in Note 29.

Accounting policies have been consistently applied except where a newly issued Ind AS is initially adopted or a revision to an existing Ind AS requires a change in the accounting policy hitherto in use.

2.2 Functional and presentation currency

The Company prepares its financial statements in Indian rupees (Rs) which is the functional and presentation currency. The Company presents its balance sheet in the order of liquidity. Amounts in the financial statements are presented in Indian Rupees in lakhs rounded off to two decimal places as permitted by Schedule III to the Act. Per share data are presented in Indian Rupee to two decimal places.

2.3 Basis of measurement

The Financial Statements have been prepared on the historical cost basis except for certain financial instruments that are measured at fair values.

Fair value is the price that would be received to sell an asset or paid to transfer a liability in an orderly transaction between market participants at the measurement date. The fair value measurement assumes that the transaction to sell the asset or transfer the liability takes place either:



- In the principal market for the asset or liability, or
- In the absence of a principal market, in the most advantageous market for the asset or liability

The company uses valuation techniques that are appropriate in the circumstances and for which sufficient data are available to measure fair value, maximizing the use of relevant observable inputs and minimizing the use of unobservable inputs.

All assets and liabilities for which fair value is measured or disclosed in the financial statements are categorized within the fair value hierarchy. The fair value hierarchy is based on the degree to which the inputs to the fair value measurements are observable and the significance of the inputs to the fair value measurement in its entirety, which are described as follows:

- Level 1 Quoted prices (unadjusted) in active markets for identical assets or liabilities.
- Level 2 Inputs, other than quoted prices included within level 1, that are observable for the asset or liability either directly or indirectly.
- Level 3 where unobservable inputs are used for the valuation of assets or liabilities.

2.4 Use of estimates and judgements

The preparation of the financial statements in conformity with Ind AS requires management to make estimates, judgments and assumptions affect the application of accounting policies and the reported amounts of assets and liabilities, the disclosures of contingent assets and liabilities at the date of the financial statements and reported amounts of revenues and expenses during the year. Accounting estimates could change from period to period. Actual results could differ from those estimates. Appropriate changes in estimates are made as management becomes aware of changes in circumstances surrounding the estimates. Revisions to accounting estimates are recognised prospectively. The Management believes that the estimates used in preparation of the financial statements are prudent and reasonable.

Application of accounting policies that require critical accounting estimates involving complex and subjective judgments and the use of assumptions in these financial statements are:

- Valuation of financial instruments
- Measurement of expected credit loss
- Provisions and contingencies
- Income tax and deferred tax
- Useful lives of property, plant and equipment and intangible assets
- Measurement of defined employee benefit obligations

3. Significant Accounting Policies

3.1 Revenue Recognition

Revenue is recognized to the extent that it is probable that the economic benefits will flow to the Company, the revenue can be reliably measured, and there exists reasonable certainty of its recovery.

3.1.1. Interest income

Interest income on financial instruments is recognised on a time proportion basis taking into account the amount outstanding and the effective interest rate ('EIR') applicable. The effective interest rate is the rate that exactly discounts estimated future cash receipts through expected life of the financial asset to the gross carrying amount of the financial asset. When calculating the effective interest rate, the company estimates the expected cash flows by considering all the contractual terms of the financial instrument but does not consider the expected credit losses. Penal Interest/late payment interest and cheque bounce charges are recognized on receipt basis.

The calculation of the EIR includes all fees paid or received between parties to the contract that are incremental and directly attributable to the specific lending arrangement, transaction costs, and all other premiums or discounts. For financial assets measured at Fair Value through Profit and Loss ("FVTPL"), transaction costs are recognised in the statement of profit and loss at initial recognition.



The Company calculates interest income by applying EIR to gross carrying amount of financial assets other than credit-impaired assets. For credit impaired financial assets, the Company calculates interest income by applying the EIR to the amortized cost (i.e. gross carrying amount less allowance for expected credit losses) of the financial asset. If the financial assets cures and is no longer credit-impaired, the Company reverts to calculating interest income on a gross basis.

3.1.2 Dividend

Dividend income is recognised when the Company's right to receive the dividend is established.

3.1.3 Fee and Commission Income

Fee and commission income include fees other than those that are an integral part of EIR. The Company recognises the fee and commission income in accordance with the terms of the relevant contracts/ agreement and when it is probable that the Company will collect the consideration.

3.1.4 Other Income

Other Income represents income earned from the activities incidental to the business and is recognised when the right to receive the income is established as per the terms of the contract.

3.2 Property, plant and equipment

Property, plant and equipment (PPE) is recognised when it is probable that future economic benefits associated with the item is expected to flow to the Company and the cost of the item can be measured reliably. PPEs are stated at cost less accumulated depreciation and accumulated impairment losses, if any. The cost comprises the purchase price (net of trade discounts and tax/duty credits availed) and directly attributable cost of bringing the asset to its working condition for its intended use. All other expenses on existing fixed assets, including day-to-day repair and maintenance expenditure and cost of replacing parts, are charged to the statement of profit and loss for the period during which such expenses are incurred.

PPEs not ready for the intended use on reporting date are disclosed as "Capital work-in-progress".

An item of PPE is derecognised upon disposal or when no future economic benefits are expected to arise from its continued use. Any gain or loss arising on the disposal or retirement of PPE is determined as the difference between the sales proceeds and its carrying amount and is recognised in the statement of profit and loss.

3.3 Intangible assets

An intangible asset is recognised, only where it is probable that future economic benefits attributable to the asset will accrue to the Company and the cost can be measured reliably. Intangible assets are stated at cost, less accumulated amortisation and impairment losses, if any. Intangible assets are stated at original cost net of tax/duty credits availed, if any, less accumulated amortisation and cumulative impairment. Administrative and other general overhead expenses that are specifically attributable to acquisition of intangible assets are allocated and capitalised as a part of the cost of the intangible assets.

Intangible assets not ready for the intended use on reporting date are disclosed as 'Intangible Assets under Development'.

An intangible asset is derecognised on disposal, or when no future economic benefits are expected from use or disposal. Any gain or loss arising on the disposal or retirement of intangible asset is determined as the difference between the sales proceeds and its carrying amount and is recognised in the statement of profit and loss.

3.4 Depreciation and amortization

Depreciation on PPE is recognised on straight-line basis over the useful life prescribed under Schedule II to the Companies Act, 2013. Depreciation for additions/deductions during the year is calculated pro-rata to the period of use. Assets costing up to Rs. 5000 each is depreciated fully in the year of purchase. The residual value and useful life and method of depreciation are reviewed at each financial year-end with the effect of changes recognised prospectively.



Improvements of immovable nature at the leasehold properties are depreciated over the initial lease period.

Intangible assets are amortized over the expected duration of benefit on a straight-line basis. Amortisation for additions/deductions during the year is calculated pro-rata to the period of use. Software cost related to computers is capitalized and amortised using the straight-line method over a period of three years. The residual value and useful live and method of amortisation are reviewed at each financial year-end with the effect of changes recognised prospectively.

3.5 Impairment of PPE/Intangible assets

The Company assesses at each reporting date whether there is an indication that an asset may be impaired. If any indication exists, the company estimates the asset's recoverable amount. An asset's recoverable amount is the higher of an asset's net selling price and its value in use. The recoverable amount is determined for an individual asset, unless the asset does not generate cash inflows that are largely independent of those from other assets or groups of assets. Where the carrying amount of an asset exceeds its recoverable amount, the asset is considered impaired and is written down to its recoverable amount. The impairment loss is recognised in the statement of profit and loss.

In assessing value in use, the estimated future cash flows are discounted to their present value using a pre-tax discount rate that reflects current market assessments of the time value of money and the risks specific to the asset. In determining net selling price, recent market transactions are taken into account, if available. If no such transactions can be identified, an appropriate valuation model is used.

3.6 Cash and cash equivalent

Cash and cash equivalents for the purposes of cash flow statement comprise cash at bank (including demand deposits) and in hand and short-term, highly liquid investments with original maturities of three months or less that are readily convertible to known amounts of cash and which are subject to an insignificant risk of changes in value.

3.7 Statement of cash flow

Statement of Cash flows is reported using indirect method whereby profit for the period is adjusted for the effects of the transactions of non-cash items, such as depreciation, amortisation, provisions, unrealised gains and losses, any deferrals or accruals of past or future operating cash receipts and payments and items of income or expenses associated with investing and financing cash flows. The cash flows from operating, investing and financing activities of the Company are segregated.

3.8 Earnings per share

Basic earnings per share are calculated by dividing the net profit or loss attributable to equity shareholders by the weighted average number of equity shares outstanding during the year. For calculating diluted earnings per share, the net profit or loss for the year attributable to equity shareholders and the weighted average number of shares outstanding during the year are adjusted for the effects of all dilutive potential equity shares, except where the result would be anti-dilutive.

3.9 Borrowing costs

Borrowing costs include interest expense calculated using the EIR on respective financial instruments measured at amortised cost. The calculation of the EIR includes all fees paid or received between parties to the contract that are incremental and directly attributable to the specific lending arrangement, transaction costs, and all other premiums or discounts.

3.10 Goods and Services Input Tax Credit

Goods and Services tax input credit is recognised in the period in which the supply of goods or service received is recognised and when there is no uncertainty in availing/utilising the credits.



3.11 Income taxes

Current Tax

Current tax is recognised in profit or loss, except when it relates to items that are recognised in other comprehensive income or directly in equity, in which case, the current tax is also recognised in other comprehensive income or directly in equity, respectively.

Deferred Tax

Deferred tax is recognised in profit or loss, except when it relates to items that are recognised in other comprehensive income or directly in equity, in which case, the deferred tax is also recognised in other comprehensive income or directly in equity, respectively. Deferred tax assets and liabilities are recognized for the future tax consequences of temporary differences between the carrying values of assets and liabilities and their respective tax bases, and unutilized business loss and depreciation carry-forwards and tax credits. Deferred tax assets are recognised to the extent that it is probable that taxable profit will be available against which the deductible temporary differences, unused tax losses, depreciation carry-forwards and unused tax credits could be utilized.

Deferred tax assets and liabilities are measured at the tax rates that are expected to apply to the period when the asset is realized or the liability is settled, based on the tax rules and tax laws that have been enacted or substantively enacted by the end of the reporting period. Deferred tax assets and deferred tax liabilities are offset when there is legally enforceable right to set off current tax assets against current tax liabilities and when they relate to income taxes levied by the same taxation authority and the Company intends to settle its current tax assets and liabilities on a net basis.

Deferred tax assets are reviewed at each reporting date and are reduced to the extent that it is no longer probable that the related tax benefit will be realized. Unrecognised deferred tax assets are re-assessed at each reporting date, and are recognised to the extent that it has become probable that future taxable profits will allow the deferred tax asset to be recovered.

3.12 Employee Benefits

Short-term employee benefits

The undiscounted amount of short-term employee benefits expected to be paid in exchange for the services rendered by employees are recognised during the year when the employees render the service. These benefits includes performance incentive and compensated absence that are expected to be settled wholly within 12 months after the end of the reporting period in which employees render the related service.

Long-term Employee Benefits

Compensated absences which are not expected to occur within twelve months after the end of the period in which the employee renders the related service are recognised as a liability at the present value of the defined benefit obligation as at the balance sheet date, based on actuarial valuation.

Provident fund

Retirement benefit in the form of provident fund is a defined contribution scheme. All employees of the Company are entitled to receive benefits under the Provident Fund. The Company has no obligation, other than the contribution payable to the provident fund. The company recognizes contribution payable to the provident fund scheme as an expenditure, when an employee renders the related service.

Gratuity

The costs of providing benefits under the plan is determined based on actuarial valuation at each year-end. Independent actuary using the projected unit credit method carries out valuation at the end of each reporting date. Re-measurement are recognised in other comprehensive income and is reclassified to profit or loss in a subsequent period. The retirement benefit obligation recognised in the Balance Sheet represents the present value of the defined benefit obligation as adjusted for unrecognised past service cost, as reduced by the fair value of planned assets.



3.13 Provisions, Contingent Liabilities and Contingent Assets

A provision is recognized when the company has a present obligation as a result of past event and it is probable that an outflow of resources embodying economic benefits will be required to settle the obligation and a reliable estimate can be made of the amount of the obligation.

Provision is measured using the cash flows estimated to settle the present obligation and if the effect of the time value of money is material, provisions are discounted using a pre-tax rate that reflects current market assessments of the time value of money and the risks specific to the liability. When discounting is used, the increase in the provision due to the passage of time is recognised as a finance cost.

Contingent Liability

A contingent liability is a possible obligation that arises from past events whose existence will be confirmed by the occurrence or non-occurrence of one or more uncertain future events beyond the control of the company or a present obligation that is not recognized because it is not probable that an outflow of resources will be required to settle the obligation. A contingent liability also arises in extremely rare cases where there is a liability that cannot be recognized because it cannot be measured reliably. The company does not recognize a contingent liability but discloses its existence in the financial statements.

Contingent asset

A contingent asset is a possible asset that arises from past events and whose existence will be confirmed only be occurrence or non-occurrence of one or more uncertain future events not wholly within the control of the company. The company does not recognize a contingent asset but discloses its existence in the financial statements.

3.14 Commitments

Commitments are future liabilities for contractual expenditure, classified and disclosed as follows:

- a) Loans sanctioned but not disbursed and undisbursed amount of sanctioned loans;
- b) Estimated amount of contracts remaining to be executed on capital account and not provided for;
- c) Uncalled liability on shares and other investments partly paid;
- **d)** Other non-cancellable commitments, if any, to the extent they are considered material and relevant in the opinion of management.

3.15 Segment Reporting

The Company's main business is financing by way of loans for the purchase or construction of residential houses, commercial real estate and certain other purposes. The Company operates with in India only. All other activities of the Company revolve around the main business. This in the context of 'Ind AS 108 – Operating Segments' reporting is considered to constitute one reportable segment.

3.16 Foreign currencies

Transactions in currencies other than the Company's functional currency are recorded on initial recognition using the exchange rate at the transaction date. At each Balance Sheet date, foreign currency monetary items are reported at the rates prevailing at the year-end. Exchange differences that arise on settlement of monetary items or on reporting of monetary items at each Balance Sheet date at the closing spot rate are recognised in the Statement of Profit and Loss in the period in which they arise.

3.17 Lease

The Company has various lease arrangement for many assets including properties. The Company assesses whether a contract contains a lease, at inception of a contract. A contract is, or contains, a lease if the contract conveys the right to control the use of an identified asset for a period of time in exchange for consideration. At the commencement of the lease, the Company recognises a Right-of-Use (ROU) asset and a corresponding lease liability for all lease arrangements, except for leases with a term of twelve months or less (short-term leases) and low value leases. As a lessee, the company recognises a right-of-use asset and a lease liability at the lease commencement date. The ROU is initially measured at cost, which comprises the initial amount of the lease liability adjusted for any lease payments made at or before the commencement date, plus any initial direct cost incurred and an estimate of cost to dismantle and remove the underlying asset or to restore the underlying asset/site on which it is located, less any lease incentives received.



The ROU asset is subsequently depreciated using the straight-line method from the commencement date to the earlier of the end of the useful life of the right-of-use asset or the end of the lease term. The estimated useful lives of right-of-use assets are determined on the same basis as those of property, plant and equipment. In addition, the right-of-use asset is periodically reduced by impairment losses, if any, and adjusted for certain remeasurements of the lease liability.

The lease liability is initially measured at the present value of the future lease payments, discounted using the incremental borrowing cost. Lease payments included in the measurement of the lease liability comprise the Fixed payments, including in-substance fixed payments. The lease liability is measured at amortised cost using the effective interest method.

When the lease liability is remeasured, a corresponding adjustment is made to the carrying amount of the right-of-use asset, or is recorded in profit or loss if the carrying amount of the right-of-use asset has been reduced to zero. The company presents right-of-use assets as part of PPE and lease liabilities as part of 'other financial liabilities' in the balance sheet.

Short-term leases and leases of low-value assets

For low-value assets and short-term leases, lease rentals are recognised in the statement of profit and loss on accrual basis.

3.18 Financial Instruments

3.18.1 Recognition and initial measurements

Loans are recognised when fund transfer is initiated or disbursement cheque is issued to the customer. The Company recognises debt securities, deposits and borrowings when funds are received by the Company. The company recognizes all other financial assets and financial liabilities when it becomes a party to the contractual provisions of the instrument.

All financial assets and liabilities are recognized at fair value on initial recognition. Transaction costs and revenue that are directly attributable to the acquisition or issue of financial assets and financial liabilities that are not at fair value through profit or loss are added to or deducted from the fair value of financial assets or financial liabilities on initial recognition. Transaction costs and revenue directly attributable to the acquisition of financial assets or financial liabilities at fair value through profit or loss are recognised immediately in profit or loss.

If the transaction price differs from fair value at initial recognition, the Company will account for such difference as follows:

- If fair value is evidenced by a quoted price in an active market for an identical asset or liability or based on a valuation technique that uses only data from observable markets, then the difference is recognised in the statement of profit and loss on initial recognition (i.e. day 1 profit or loss);
- In all other cases, the fair value will be adjusted to bring it in line with the transaction price (i.e. day 1 profit or loss will be deferred by including it in the initial carrying amount of the asset or liability).

After initial recognition, the deferred gain or loss will be recognised in the statement of profit and loss on a rational basis, only to the extent that it arises from a change in a factor (including time) that market participants would take into account when pricing the asset or liability.

3.18.2 Classification and subsequent measurement of Financial Assets and Liabilities

3.18.2.1 Financial Assets

The Company classifies and measures all its financial assets based on the business model for managing the assets and the asset's contractual terms, either at:

- Amortised cost
- Fair Value through Other Comprehensive Income
- Fair Value through Profit and Loss



3.18.2.1.1 Amortized cost

The Company classifies and measures Cash and Bank balances, Loans, Trade Receivable and other financial assets at amortised cost if

- these are held within a business model whose objective is to hold the asset in order to collect contractual cash flows and
- the contractual terms of the financial assets give rise on specified dates to cash flows that are solely payments of principal and interest.

3.18.2.1.2 Financial assets at fair value through other comprehensive income (FVOCI)

A financial asset is subsequently measured at fair value through other comprehensive income if it is held within a business model whose objective is achieved by both collecting contractual cash flows and selling financial assets and the contractual terms of the financial asset give rise on specified dates to cash flows that are solely payments of principal and interest.

3.18.2.1.3 Financial assets at fair value through profit or loss (FVTPL)

Financial assets at FVTPL are

- Assets with contractual cash flows that are not SPPI; and/or
- Assets that are held in a business model other than held to collect contractual cash flows or held to collect and sell; or
- Assets designated at FVTPL using the fair value option.

These assets are measured at fair value, with any gains/losses arising on remeasurement recognised in the statement of profit and loss.

3.18.2.1.4 Business Model Test

The Company determines the business model at a level that reflects how financial assets are managed together to achieve a particular business objective. The Company's business model does not depend on management's intentions for an individual instrument, therefore the business model assessment is performed at a higher level of aggregation rather than on an instrument-by-instrument basis.

At initial recognition of a financial asset, the Company determines whether newly recognised financial assets are part of an existing business model or whether they reflect a new business model. The Company reassesses it's business model at each reporting period to determine whether the business model has changed since the preceding period. For the current and prior reporting period the Company has not identified a change in its business model.

3.18.2.1.5 Solely Payments of Principal and Interest ("SPPI") on the principal amount outstanding

For an asset to be classified and measured at amortised cost or at FVOCI, its contractual terms should give rise to cash flows that meet SPPI test. For the purpose of SPPI test, principal is the fair value of the financial asset at initial recognition. That principal amount may change over the life of the financial asset (e.g. if there are repayments of principal). Interest consists of consideration for the time value of money, for the credit risk associated with the principal amount outstanding during a particular period of time and for other basic lending risks and costs, as well as a profit margin. The SPPI assessment is made in the currency in which the financial asset is denominated. Contractual terms that introduce exposure to risks or volatility in the contractual cash flows that are unrelated to a basic lending arrangement, such as exposure to changes in equity prices or commodity prices, do not give rise to contractual cash flows that are SPPI.

3.18.2.1.6 Subsequent Measurement and Gain and Losses

Financial Assets at Amortised Cost

These assets are subsequently measured at amortised cost using the effective interest method. The amortised cost is reduced by impairment losses. Interest income and impairment loss are recognised in statement of profit and loss. Any gain or loss on derecognition is recognised in statement of profit and loss.



Debt Instrument at FVOCI

These assets are subsequently measured at fair value. Interest income and impairment loss are recognised in statement of profit and loss. Any gain or loss on subsequent measurement is recognised in OCI and on derecognition the cumulative gain or loss recognised in OCI will be recycled to statement of profit and loss.

Equity Instrument at FVOCI

Gains and losses on equity instruments at FVOCI are never recycled to the statement of profit and loss. Dividends are recognised in profit or loss as dividend income when the right of the payment has been established. Equity instruments at FVOCI are not subject to an impairment assessment. Profit or loss on sale of investments is determined on First in First out (FIFO) basis.

Financial assets at FVTPL

These assets are subsequently measured at fair value. Net gain and losses, including any interest or dividend income, are recognised in statement of profit and loss. Profit or loss on sale of investments is determined on

3.18.2.1.7 Reclassifications

If the business model under which the Company holds financial assets changes, the financial assets affected are reclassified. The classification and measurement requirements related to the new category apply prospectively from the first day of the first reporting period following the change in business model that result in reclassifying the Company's financial assets. During the current financial year and previous accounting period

3.18.2.2 Financial liabilities and equity instruments

The Company classifies these instruments as financial liabilities or equity instruments in accordance with the substance of the contractual terms of the instruments.

Equity

An equity instrument is any contract that evidences a residual interest in the assets of an entity after deducting all of its liabilities. Equity instruments issued by the Company are recognised at the face value and proceeds received in excess of the face value are recognised as securities premium.

Financial liabilities

The Company's borrowings include debentures, borrowings from banks, etc. Borrowings are initially measured at fair value plus directly attributable transaction costs and subsequently measured at their amortised cost using the effective interest rate method.

3.18.3 Impairment and write-off

The Company recognises loss allowances for Expected Credit Losses (ECL) on the financial instruments that are not measured at FVTPL. ECL is required to be measured through a loss allowance at an amount equal to:

- 12-month ECL, i.e. loss allowance on default events on the financial instrument that are possible within 12 months after the reporting date, (referred to as Stage 1); or
- Lifetime ECL, i.e. lifetime ECL that results from all possible default events over the life of the financial instrument, (referred to as Stage 2 and Stage 3).

A loss allowance for lifetime ECL is required for a financial instrument if the credit risk on that financial instrument has increased significantly since initial recognition. For all other financial instruments, ECL is measured at an amount equal to the 12-month ECL.

The Company has established policy to perform an assessment at the end of each reporting period whether a financial instrument's credit risk has increased significantly since initial recognition by considering the change in the risk of default occurring over the remaining life of the financial instruments .The Company applies a three-stage approach to measure ECL.



Stage 1: 12-months ECL

For exposures where there has not been a significant increase in credit risk since initial recognition and that are not credit impaired upon origination, the portion of the lifetime ECL associated with the probability of default events occurring within the next 12 months is recognized. Exposures with days past due (DPD) less than or equal to 30 days are classified as stage 1.

Stage 2: Lifetime ECL – not credit impaired

For credit exposures where there has been a significant increase in credit risk since initial recognition but that are not credit impaired, a lifetime ECL is recognized. Exposures with DPD greater than 30 days but less than or equal to 90 days are classified as stage 2.

Stage 3: Lifetime ECL – credit impaired

Financial asset is assessed as credit impaired when one or more events that have a detrimental impact on the estimated future cash flows of that asset have occurred. For financial asset that have become credit impaired, a lifetime ECL is recognized on principal outstanding as at period end. Exposures with DPD more than 90 days are classified as stage 3.

A loan that has been renegotiated due to a deterioration in the borrower's condition is usually considered to be credit-impaired unless there is evidence that the risk of not receiving contractual cash flows has reduced significantly and there are no other indicators of impairment.

Methodology for calculating ECL

The Company determines ECL based on a probability-weighted outcome of factors indicated below to measure the shortfalls in collecting contractual cash flows. The Company does not discount such shortfalls considering relatively shorter tenure of loan contracts.

Probability of default (PD) - The probability of default is an estimate of the likelihood of default over a given time horizon (12-month or lifetime, depending upon the stage of the asset).

Exposure at default (EAD) - It represents an estimate of the exposure of the Company at a future date after considering repayments by the counterparty before the default event occurs.

Loss given default (LGD) - It represents an estimate of the loss expected to be incurred when the event of default occurs.

The measurement of ECL is calculated using three main components: (i) probability of default (PD) (ii) loss given default (LGD) and (iii) the exposure at default (EAD). The 12 month ECL is calculated by multiplying the 12 month PD, LGD and the EAD. The 12 month and lifetime PDs represent the PD occurring over the next 12 months and the remaining maturity of the instrument respectively. The EAD represents the expected balance at default, taking into account the repayment of principal and interest from the balance sheet date to the default event together with any expected drawdowns of committed facilities. The LGD represents expected losses on the EAD given the event of default, taking into account, among other attributes, the mitigating effect of collateral value at the time it is expected to be realised and the time value of money.

ECL is recognized on EAD as at period end. If the terms of a financial asset are renegotiated or modified due to financial difficulties of the borrower, then such asset is moved to stage 3, lifetime ECL under stage 3 on the outstanding amount is applied.

The Company assesses when a significant increase in credit risk has occurred based on quantitative and qualitative assessments. Exposures are considered to have resulted in a significant increase in credit risk and are moved to Stage 2 when:

Quantitative test: Accounts that are more than 30 days past due move to Stage 2 automatically. Accounts that are more than 90 days past due move to Stage 3 automatically.



The definition of default for the purpose of determining ECLs has been aligned to the Reserve Bank of India definition of default, which considers indicators that the debtor is unlikely to pay and is no later than when the exposure is more than 90 days past due.

The measurement of all expected credit losses for financial assets held at the reporting date are based on historical experience, current conditions and reasonable and supportable forecasts. The measurement of ECL involves increased complexity and judgement, including estimation of PDs, LGD, a range of unbiased future economic scenarios, estimation of expected lives and estimation of EAD and assessing significant increases in credit risk.

Considering the prudence, the Company recognizes impairment on financial asset on higher of the provision required as per the directions issued by Reserve Bank of India or using expected credit loss (ECL) model as prescribed in Ind AS for the financial assets which are not fair valued. The expected credit losses (ECLs) is recognized based on forward-looking information for all financial assets at amortized cost, no impairment loss is applicable on equity investments.

At the reporting date, an allowance is required for the 12 month ECLs. If the credit risk has significantly increased since initial recognition (Stage 1), an allowance (or provision) should be recognized for the lifetime ECLs for financial instruments for which the credit risk has increased significantly since initial recognition (Stage 2) or which are credit impaired (Stage 3).

Forward looking information

While estimating the expected credit losses, the Company reviews macro-economic developments occurring in the economy and market it operates in. On a periodic basis, the Company analyses if there is any relationship between key economic trends like GDP, unemployment rates, benchmark rates set by the RBI, inflation, etc. with the estimate of PD, LGD determined by the Company based on its internal data. While the internal estimates of PG, LGD rates by the Company may not be always reflective of such relationships, temporary overlays are embedded in the methodology to reflect such macro-economic trends reasonably.

Write off

Impaired loans and receivables are written off, against the related allowance for loan impairment on completion of the Company's internal processes and when the Company concludes that there is no longer any realistic prospect of recovery of part or all of the loan. A write-off constitutes a de-recognition event. The Company has a right to apply enforcement activities to recover such written off financial assets. Subsequent recoveries of amounts previously written off are credited to the income statement.

3.18.4 Modification and derecognition of financial assets

A modification of a financial asset occurs when the contractual terms governing the cash flows of a financial asset are renegotiated or otherwise modified between initial recognition and maturity of the financial asset. A modification affects the amount and/or timing of the contractual cash flows either immediately or at a future date. The Company renegotiates loans to customers in financial difficulty to maximize collection and minimize the risk of default. A loan forbearance is granted in cases where although the borrower made all reasonable efforts to pay under the original contractual terms, there is a high risk of default or default has already happened and the borrower is expected to be able to meet the revised terms. The revised terms in most of the cases include an extension of the maturity of the loan, changes to the timing of the cash flows of the loan (principal and interest repayment), reduction in the amount of cash flows due (principal and interest forgiveness).

Not all changes in terms of loans are considered as renegotiation and changes in terms of a class of obligors that are not overdue is not considered as renegotiation and is not subjected to deterioration in staging.

The company derecognizes a financial asset when the contractual rights to the cash flows from the financial asset expire or it transfers the financial asset and the transfer qualifies for derecognition under Ind AS 109. A financial liability is derecognized when obligation specified in the contract is discharged or cancelled or expires.



3.18.5 Collateral Valuation and Repossession

The Company physically repossess properties and engages external agents to recover funds, generally at auction, to settle outstanding debt. Any surplus funds are returned to the customers/obligors. As a result of this practice, the residential properties under legal repossession processes are not recorded on the balance sheet and not treated as non–current assets held for sale.

3.18.6 Derecognition of financial liabilities

The Company derecognises financial liabilities when, and only when, the Company's obligations are discharged, cancelled or have expired. The difference between the carrying amounts of the financial liability derecognised and the consideration paid and payable is recognised in the statement of profit and loss.

3.19 Off-setting

Financial assets and financial liabilities are offset and the net amount is presented in the balance sheet when the company currently has a legally enforceable right to offset the recognised amount and intends either to settle on a net basis or to realize the asset and settle the liability simultaneously.



Notes to the Financial Statements for the year ended March 31, 2022

Rs. In Lakhs

Note	Particulars	As at			
no.	rarticulars	March 31, 2022	March 31, 2021		
4	Cash and cash equivalents				
4.1	Cash on hand	6.80	7.17		
4.2	Balances with banks				
	In current accounts	12.55	0.15		
	In term deposit accounts with original maturity of 3 months or le	ss -	-		
	_	12.55	0.15		
	Total	19.35	7.32		
5	Bank balance other than cash and cash equivalent				
	Balance with banks in fixed deposits held as margin money (Refer Note 5.1)	4,045.79	3,793.58		
	Total	4,045.79	3,793.58		
5.1	Represents margin money placed against term loans from banks	and others.			
6	Trade Receivables				
	Receivables considered good - Unsecured	-	-		
	Less - Provision for expected credit loss	-	-		
	Total	-	-		
6.1	Other ReceivablesRs.				
	Receivables considered good - Unsecured	3.88	103.72		
	Less - Provision for expected credit loss				
	Total	3.88	103.72		
	-				

^{6.2} There are no dues from directors or other officers of the Company or any firm or private company in which any director is a partner, a director or a member.



Notes to the Financial Statements for the year ended March 31, 2022 6.3 Other Receivables Ageing Schedule

Other Receivables	Not Due	Outstanding for following periods from due date of Payment			Payment	Rs. In Lakhs	
(for F.Y 2021-22)	Not Duc	Less than 6 Months	6 Months - 1 Year	1-2 Years	2-3 Years	More than 3 Years	Total
(i) Undisputed Other Receivables - considered good	-	3.88	-	-	-	-	3.88
(ii) Undisputed Other Receivables - which have significant increase in credit risk	-	-	-	-	-	-	-
(iii) Undisputed Other Receivables - Credit Impaired	-	-	-	-	-	-	-
(iv) Disputed Other Receivables - Considered Good	-	-	-	-	-	-	-
(v) Disputed Other Receivables - which have significant increase in credit risk	-	-	-	-	-	-	-
(vi) Disputed Other Receivables - credit impaired	-	-	-	-	-	-	-
Total	-	3.88	-	-	-	-	3.88

Other Receivables	Not Due	Outstan	Outstanding for following periods from due date of Payment			Rs. In Lakhs	
(for F.Y 2020-21)	Not Due	Less than 6 Months	6 Months - 1 Year	1-2 Years	2-3 Years	More than 3 Years	Total
(i) Undisputed Other Receivables - considered good	-	103.72	-	-	-	-	103.72
(ii) Undisputed Other Receivables - which have significant increase in credit risk	-	-	-	-	-	-	-
(iii) Undisputed Other Receivables - Credit Impaired	-	-	-	-	-	-	-
(iv) Disputed Other Receivables - Considered Good	-	-	-	-	-	-	-
(v) Disputed Other Receivables - which have significant increase in credit risk	-	-	-	-	-	-	-
(vi) Disputed Other Receivables - credit impaired	-	-	-	-	-	-	-
Total	-	103.72	-	-	-	-	103.72



Notes to the Financial Statements for the year ended March 31, 2022

7. Loans Rs. In Lakhs

Note		A	s at
no.	Particulars	March 31, 2022	March 31, 2021
	At amortised cost		
	Individual Loans	49,131.48	45,122.48
	Corporate bodies		-
	Total - Gross (A)	49,131.48	45,122.48
	Less: Impairment loss allowance (Expected Credit Loss)	(877.22)	(729.52)
	Total - Net (A)	48,254.26	44,392.96
	Secured by tangible assets	49,131.48	45,122.48
	Secured by intangible assets	-	-
	Covered by bank / Government gurantees	-	-
	Unsecured		-
	Total (B) - Gross	49,131.48	45,122.48
	Less: Impairment loss allowance (Expected Credit Loss)	(877.22)	(729.52)
	Total (B) - Net	48,254.26	44,392.96
	Loans in India		
	Public sector Other than public sector	49,131.48	45,122.48
	Total (C - I) - Gross	49,131.48	45,122.48
	Less: Impairment loss allowance (Expected Credit Loss)	(877.22)	(729.52)
	Total (C - I) - Net	48,254.26	44,392.96
	Loans outside India (C - II)	-	-
	Total C (I+II)	48,254.26	44,392.96

7.1 Lonas granted by the Company are secured by registered/equitable mortgage of property and Non disposal undertakings in respect of life insurance policies.

8 Investments

Rs. In Lakhs

Note	D 41 1	\mathbf{A}	As at			
no.	Particulars	March 31, 2022	March 31, 2021			
Α.	Fair value through profit or loss					
	Mutual funds	7,799.03	11,413.65			
	Total (A) - Gross	7,799.03	11,413.65			
В.	Investments in India	7,799.03	11,413.65			
	Investment outside India	-	-			
	Total (B) - Gross	7,799.03	11,413.65			
	Less: Allowance for impairment loss (C)	-	-			
	Total - Net D = (B) - (C)	7,799.03	11,413.65			



Notes to the Financial Statements for the year ended March 31, 2022

9. Other financial assets

Rs. In Lakhs

Note	As at			
Note Particulars	March 31, 2022	March 31, 2021		
Security Deposits	55.58	27.01		
Loan to employee	4.00	-		
Mutual fund redemption receivable	50.00	-		
Interest Accured But Not Due on Fixed Deposits	15.86	69.74		
Total	125.44	96.75		

9.1 Security deposits includes deposits placed as security against borrowings / regular deposits also.

10. Property, Plant and Equipment

Rs. In Lakhs

No.	Particulars	Leasehold improvements	Right of use - Assets	Computers	Furniture & Fixtures	Office Equipment	Motor Vehicle	Total
a.	Gross Block							
	Balance as at April 1, 2020	112.50	386.90	43.83	41.35	11.41	-	595.98
	Additions Deductions	-	- -	13.79	0.77 (0.57)	3.49	-	18.05 (0.57)
	Balance as at March 31, 2021	112.50	386.90	57.62	41.55	14.90	-	613.46
	Additions	42.90	543.29	40.98	26.31	18.00	21.44	692.92
	Deductions	-	(7.84)	-	(0.50)	-	-	(8.34)
	Balance as at March 31, 2022	155.40	922.35	98.60	67.36	32.90	21.44	1,298.04
b.	Accumulated Depreciation							
	Balance as at April 1, 2020	18.91	70.61	14.79	3.27	2.27	-	109.84
	Additions Deductions	19.10	76.35	16.49	4.00 (0.36)	2.72	-	118.66 (0.36)
	Balance as at March 31, 2021	38.01	146.96	31.28	6.91	4.98	-	228.14
	Additions	22.28	126.84	15.70	6.27	4.23	1.29	176.61
	Deductions		-	-	(0.16)	-	-	(0.16)
	Balance as at March 31, 2022	60.29	273.80	46.98	13.02	9.21	1.29	404.59
c.	Net Block							
	Balance as at March 31, 2021	74.48	239.93	26.34	34.64	9.92	-	385.32
	Balance as at March 31, 2022	95.11	648.54	51.62	54.34	23.69	20.15	893.45

- 10.1 During the Year, The Company has not revalued its plant, property and equipment (including Right of Use Assets).
- 10.2 There is No Capital Work in Progress as on March 31, 2022 & March 31, 2021

11. Other Intangible assets

No.	Particulars	Rs. In Lakhs
a.	Gross Block	
	Balance as at April 1, 2020	4.87
	Additions	-
	Deductions	
	Balance as at March 31, 2021	4.87
	Additions	38.04
	Deductions	
	Balance as at March 31, 2022	42.91
b.	Accumulated Amortisation	
	Balance as at April 1, 2020	1.14
	Additions	1.21
	Deductions	
	Balance as at March 31, 2021	2.35
	Additions	10.15
	Deductions Polariza as at March 21, 2022	10.50
	Balance as at March 31, 2022	12.50
c.	Net Block Release as at March 21, 2021	2.52
	Balance as at March 31, 2021	2.52
	Balance as at March 31, 2022	30.41



11.1 Intangible assets under development

Rs. In Lakhs

Note	As	s at
Note no. Particulars	March 31, 2022	March 31, 2021
Software	33.08	22.23
	33.08	22.23

Rs. In Lakhs

a. Intangible assets under development ageing schedule	Amou				
as at 31 March 2022	Less than 1 Year	1-2 Years	2-3 Years	More than 3 Years	Total
Projects in Progress	33.08	-	-	-	33.08
Projects temporarily suspended	-	-	-	-	-

Rs. In Lakhs

						NS. III Lakiis
b.	Intangible assets under development ageing schedule as at 31 March 2021	Amou				
		Less than 1 Year	1-2 Years	2-3 Years	More than 3 Years	Total
	Projects in Progress	22.23	-	-	-	22.23
	Projects temporarily suspended	-	-	-	-	-

11.2 During the Year, The Company has not revalued its Intangible Assets

Notes to the Financial Statements for the year ended March 31, 2022

Rs. In Lakhs

			TG: III Euriis
Note	Particulars	A	s at
no.	r ai ticulai s	March 31, 2022	March 31, 2021
12.	Other non-financial assets		
	Balance with Government Authorities	14.02	-
	Prepaid expense	64.57	52.47
	Advances to staff	3.58	4.43
	Advances to vendors	33.07	-
	Advances to others	3.85	63.48
	Capital advance	1.01	-
	Total	120.10	120.38
13.	Trade payables (Refer Note 13.2)		
	Dues to micro enterprises and small enterprises	1.03	-
	Due to creditors other than micro enterprises and small enterprises	183.71	316.16
	Total	184.74	316.16
13.1	Other Payables (Refer Note 13.2)		
1011	Dues to micro enterprises and small enterprises	_	_
	Due to creditors other than micro enterprises and small enterprises	4.29	4.63
	Total	4.29	4.63



1.03

13.2 Details of dues to micro and small enterprises as per Micro, Small and Medium Enterprises Development Act, 2006

i. The principal amount and the interest due thereon remaining unpaid to any supplier

ii. The interest amount remaining unpaid to any supplier

- iii. Interest paid in terms of section 16 of the Micro, Small and Medium Enterprises Development Act, 2006 along with the amounts of the payment made to the supplier beyond the appointed day during each accounting year
- iv. Interest due and payable for the period of delay in making payment (which have been paid but beyond the appointed day during the year) but without adding the interest specified under Micro Small and Medium Enterprise Development Act, 2006
- v. The amount of further interest remaining due and payable even in the succeeding years.
- 13.3 Dues to Micro and Small Enterprises have been determined to the extent such parties have been identified based on information collected by the Management. This has been relied upon by the auditors

Notes to the Financial Statements for the year ended March 31, 2022

13.4 Payables Aging Schedule

Trade Payables(F.Y 2021-22)	Not Due	Outstanding	Outstanding for following periods from due date of Payment					
		Less than 1 Year	1 -2 Years	2 -3 Years	More than 3 Years	Total		
(i) MSME	-	1.03	-	-	-	1.03		
(ii) Others	-	173.92	0.02	9.77	-	183.71		
(iii) Disputed Dues - MSME	-	-	-	-	-	-		
(iv) Disputed Dues - Others	-	-	-	-	-	-		
Total	-	174.95	0.02	9.77	-	184.74		

Other Payables(F.Y 2021-22)	Not Due	Outstanding	Outstanding for following periods from due date of Payment				
		Less than 1 Year	1 -2 Years	2 -3 Years	More than 3 Years	Total	
(I) MSME	-	-	-	-	-	-	
(ii) Others	-	4.27	-	0.02	-	4.29	
(iii) Disputed Dues - MSME	-	-	-	-	-	-	
(iv) Disputed Dues - Others	-	-	-	-	-	-	
Total	_	4.27	_	0.02	_	4.29	

Trade Payables(F.Y 2020-21)	Not Due	Outstanding	Outstanding for following periods from due date of Payment					
		Less than	1 -2 Years	2 -3 Years	More than	Total		
		1 Year			3 Years			
(I) MSME	-	-	-	-	-	-		
(ii) Others	-	300.70	10.09	5.37	-	316.16		
(iii) Disputed Dues - MSME	-	-	-	1	-	-		
(iv) Disputed Dues - Others	-	-	-	-	-	-		
Total	-	300.70	10.09	5.37	-	316.16		

Other Payables(F.Y 2020-21)	Not Due	Outstanding	Outstanding for following periods from due date of Payment				
		Less than 1 Year	1 -2 Years	2 -3 Years	More than 3 Years	Total	
(I) MSME	-	-	-	-	-	-	
(ii) Others	-	4.61	0.02	-	-	4.63	
(iii) Disputed Dues - MSME	-	-	-	-	-	-	
(iv) Disputed Dues - Others	-	-	-	-	-	-	
Total	-	4.61	0.02	-	-	4.63	



Notes to the Financial Statements for the year ended March 31, 2022

14. Debt Securities

Rs. In Lakhs

		A	s at
Sr. No.	Particulars	March 31, 2022	March 31, 2021
A			
i	At amortised cost		
	Non-Convertible Debentures		
	Secured	3,916.67	4,750.00
	Unsecured	-	-
	Less - Unamortised borrowing cost	(17.12)	(34.52)
	Total (A)	3,899.55	4,715.48
В			
i	Debt securities in India	3,916.67	4,750.00
	Less - Unamortised borrowing cost	(17.12)	(34.52)
	Total (B - i)	3,899.55	4,715.48
ii	Debt securities outside India	-	-
	Total (B - ii)	-	-
	Total B (i + ii)	3,899.55	4,715.48

14.1 Non Convertible Debentures

Rs. In Lakhs

Sr. No.	Particulars	Rate of interest	Date of allotment	Date of redemption	Outstanding as at March 31, 2022
1	9.81 % P.A. Kifs Housing Finance Limited/Series B/2020-21	9.81%	August 31, 2020	August 31, 2023	833.34
2	10.10% P.A. Kifs Housing Finance Limited/Series A/2020-21	10.10%	July 30, 2020	July 30, 2023	1,250.00
3	9.81 % P.A. Kifs Housing Finance Limited/Series B/2020-21	9.81%	August 31, 2020	August 31, 2023	833.33
4	10.05% P.A. Kifs Housing Finance Limited/Series C/2020-21	10.05%	November 10, 2020	May 10, 2022	1,000.00
	Total				3,916.67

Details of contractual repayment of debt securities (excluding interest accrued and unamortised issue cost) at March 31, 2022 is given below Rs. In Lakhs

No.	Interest rate	0-1 years	1-3 years	3-5 years	>5 years	Total
1	9 to 10%	833.33	833.34	-	-	1,666.67
2	10% to 11%	1,000.00	1,250.00	-	-	2,250.00
	Total	1,833.33	2,083.34			3,916.67



- 1. The Company has issued 125 Series A/2020-21 Non-convertible Debentures (NCDs) of a face value of Rs. 1,000,000/- to Canara Bank repayable in 3 years at a coupon rate of 10.10%. The same is listed on BSE on August 17, 2020. The principal amount is to be paid at the end of tenure and Interest is payable annually. The debentures are issued on security of hypothecations of receivables equivalent to 1.10 times. The Company has also provided Personal guarantee of Mr. Rajesh P. khandwala & Mr. Vimal P. Khandwala.
- 2. The Company has issued 250 Series B/2020-21 Non-convertible Debentures (NCDs) of a face value of Rs. 1,000,000/- to Bank of Baroda repayable in 3 years at a coupon rate of 9.81%p.a.. The same is listed on BSE on September 14, 2020. The principal and Interest is payable annually. The debentures are issued on security of hypothecations of receivables equivalent to 1.25 times. The Company has also provided Personal guarantee of Mr. Rajesh P. khandwala & Mr. Vimal P. Khandwala.
- 3. The Company has issued 100 Series C/2020-21 Non-convertible Debentures (NCDs) of a face value of Rs. 1,000,000/- to Punjab National Bank repayable in 18 Months at a coupon rate of 10.05%p.a.. The same is listed on BSE on November 25, 2020. The principal amount is to be paid at the end of tenure and Interest is payable annually. The debentures are issued on security of hypothecations of receivables equivalent to 1.10 times. The Company has also provided Personal guarantee of Mr. Rajesh P. khandwala & Mr. Vimal P Khandwala.

15 Borrowings (other than debt securities)

Rs. In Lakhs

Note		Α	s at
No.	Particulars	March 31, 2022	March 31, 2021
A			
	At amortised cost		
i	Term loan from banks - Secured	10,288.67	5,657.14
ii	Term loan from National Housing Bank - Secured	12,706.03	15,465.70
iii	Loans repayable on demand from banks - Secured	3,303.20	4,014.89
	Less - Unamortised borrowing cost	(153.82)	(79.08)
	Total borrowings	26,144.08	25,058.65
В			-1
i	Borrowings in India	26,297.90	25,137.73
	Less - Unamortised borrowing cost	(153.82)	(79.08)
	Total (B - i)	26,144.08	25,058.65
ii	Borrowings outside India	-	-
	Less - Unamortised borrowing cost	-	-
	Total (B - ii)	-	-
	Total B (i + ii)	26,144.08	25,058.65

15.1 There has not been any default in repayment of borrowings and interest during financial year ended March 31, 2022 and March 31, 2021



15.2 Terms of repayment

At March 31, 2022 Rs. In Lakhs

Sr. No. Interest rate	0-1 years	1-3 years	3-5 years	>5 years	Total
1 Term loans from banks					
8% - 9%	1,777.17	3,149.87	2,689.04	-	7,616.08
9%-10%	969.38	1,566.59	136.62	-	2,672.59
Total	2,746.55	4,716.46	2,825.66		10,288.67
2 Term loans from NHB					
6%-7%	1,856.21	4,524.00	3,970.00	2,355.82	12,706.03
Total	1,856.21	4,524.00	3,970.00	2,355.82	12,706.03

At March 31, 2021 Rs. In Lakhs

Sr. No. Interest rate	0-1 years	1-3 years	3-5 years	>5 years	Total
1 Term loans from banks					
8% - 9%	1,613.95	1,239.45	383.62	-	3,237.02
9%-10%	633.90	1,340.11	446.11	-	2,420.12
Total	2,247.85	2,579.56	829.73		5,657.14
2 Term loans from NHB					
5%-6%	463.90	410.40	410.40	674.80	1,959.50
6%-7%	1,305.60	3,481.60	3,481.60	3,974.40	12,243.20
7%-8%	237.00	632.00	394.00	-	1,263.00
Total	2,006.50	4,524.00	4,286.00	4,649.20	15,465.70

- **15.3 a)** The Company has taken term loan from Federal Bank Ltd (TL1) of Rs. 4.75 crores repayable in 60 monthly instalments starting from October 29, 2018 and carry Interest @8.80 % P.a. (PY: @8.80 % P.a.) (One year MCLR + 0.70 %) on security of cash margin of 10.00 % of loan amount and hypothecations of receivables equivalent to 1.10 times and letter of comfort by promoter entity i.e. KIFS International LLP.
 - b) The Company has taken term loan from South Indian Bank Ltd of Rs. 5 crores repayable in 60 monthly instalment starting from January 29, 2019 and carry Interest @8.75 % P.a. (PY: @8.75 % P.a.) (One year MCLR + 0.55 %). This facility is secured by cash margin equivalent to 10.00 % of term loan in form of fixed deposit and paripassu charge on all current assets, book debts, and housing loan assets both present and future of the company with minimum cover of 1.10 times. The Company has also provided corporate guarantee of KIFS International LLP (the holding enterprise) & Personal guarantee of Mr. Rajesh Pkhandwala & Mr. Vimal P. Khandwala.
 - c) The Company has taken term loan from AU Small Finance Bank Limited of Rs. 10 crores repayable in 60 monthly instalments starting from May 3, 2019 and carry interest @8.76 % p.a. (PY: @8.95 % P.a.)(12 months' average of one year T-Bill + 4.85 %). This facility is secured by hypothecations of present and future loan receivables equivalent to 1.20 times for the loan principal outstanding. The Company has also provided corporate guarantee of KIFS International LLP (the holding enterprise) & Personal guarantee of Mr. Rajesh P. khandwala & Mr. Vimal P. Khandwala.
 - d) The Company has taken term loan from Federal Bank Ltd (TL2) of Rs. 5.00 crores repayable in 60 monthly instalments starting from May 23, 2019 and carry Interest @9.25 % P.a. (PY: @9.95 % P.a.) (One year MCLR + 1.30 %) on security of cash marging of 10.00 % of loan amount and hypothecations of receivables equivalent to 1.10 times. The Company has also provided corporate guarantee of KIFS International LLP (the holding enterprise) & Personal guarantee of Mr. Rajesh P. Khandwala & Mr. Vimal P. Khandwala.



- e) The Company has taken term loan from Federal Bank Ltd (TL3) of Rs. 6.00 crores repayable in 60 monthly instalments starting from October 30, 2019 and carry Interest @9.10 % P.a. (PY: @10 % P.a.) (One year MCLR + 1.00 %) on security of cash marging of 5% of loan amount and hypothecations of receivables equivalent to 1.20 times. The Company has also provided corporate guarantee of KIFS International LLP (the holding enterprise) & Personal guarantee of Mr. Rajesh P khandwala & Mr. Vimal P Khandwala.
- f) The Company has taken term loan from State Bank of India of Rs.25 Crores repayable Quarterly. instalments and carry Interest @9.50 % P.a. (PY: @8.45 % P.a.) (One year MCLR + 1.00 %) on security of (Immovable property/cash collateral) equivalent to 18% of loan amount and hypothecations of receivables equivalent to 1.25 times. The Company has also provided corporate guarantee of KIFS International LLP (the holding enterprise) & Personal guarantee of Mr. Rajesh Pkhandwala & Mr. Vimal PKhandwala.
- g) The Company has taken term loan from Karur Vyasa Bank of Rs. 15.00 crores repayable in Quarterly instalments and carry Interest @9.45 % P.a. (PY: @9.45 % P.a.) (One year MCLR + 0.80 %) on security of hypothecations of receivables equivalent to 1.20 times. The Company has also provided corporate guarantee of KIFS International LLP (the holding enterprise) & Personal guarantee of Mr. Rajesh P khandwala & Mr. Vimal P Khandwala.
- h) The Company has taken refinance facility from National Housing Bank of Rs. 45.00 crores repayable in 10 years 2 months 12 days in quarterly instalments starting from January 15, 2020 carrying Interest @6.40 % (PY: @5.91 % P.a.). Security against this is hypothecation of receivables equivalent to 1.25 times and bank guarantee equivalent to 20.00 % of loan amount sanctioned. Further the Company has also provided Corporate guarantee of KIFS International LLP.
- i) The Company has taken term loan from Federal Bank Ltd (TL4) of Rs. 4.00 crores repayable in 60 monthly installments starting from February 29, 2020 and carry Interest @9.00 % P.a. (PY: @9.00 % P.a.) (One year MCLR + 1.00 %) on security of cash margin of 5% of loan amount and hypothecations of receivables equivalent to 1.20 times. The Company has also provided corporate guarantee of KIFS International LLP (the holding enterprise) & Personal guarantee of Mr. Rajesh P. Khandwala & Mr. Vimal P. Khandwala.
- j) The Company has taken term loan from Federal Bank Ltd (TL5) of Rs. 10 crores repayable in 60 monthly installments starting from January 31, 2021 and carry Interest @9.10 % P.a. (PY: @8.90 % P.a.) (One year MCLR + 1.00 %) on security of hypothecations of receivables equivalent to 1.20 times. The Company has also provided corporate guarantee of KIFS International LLP (the holding enterprise) & Personal guarantee of Mr. Rajesh P. khandwala & Mr. Vimal P. Khandwala.
- k) The Company has taken refinance facility under lift scheme from National Housing Bank of Rs. 15.00 crores repayable in 5 Years in quarterly instalments starting from July 1, 2020 carrying Interest @ 6.50 % (PY: @7.05 % P.a.). Security against this is hypothecation of receivables equivalent to 1.35 times. Further the Company has also provided Corporate guarantee of KIFS International LLP (the holding enterprise) & Personal guarantee of Mr. Rajesh P. khandwala & Mr. Vimal P. Khandwala.
- I) The Company has taken refinance facility under regular refinance scheme from National Housing Bank of Rs. 100.00 crores repayable in 7 Years in quarterly instalments starting from April 1, 2021 carrying Interest @ 6.55 % (PY: @6.10 % P.a.). Security against this is hypothecation of receivables equivalent to 1.20 times and bank guarantee equivalent to 10.00 % of loan amount sanctioned. Further the Company has also provided Corporate guarantee of KIFS International LLP (the holding enterprise) & Personal guarantee of Mr. Rajesh P. Khandwala & Mr. Vimal P. Khandwala.
- m) During the year, The Company has taken term loan from Federal Bank Ltd (TL6) of Rs. 10 crores repayable in 60 monthly installments starting from October 30, 2021 and carry Interest @8.30 % P.a. (One year MCLR + 0.20 %) on security of hypothecations of receivables equivalent to 1.10 times. The Company has also provided corporate guarantee of KIFS International LLP (the holding enterprise) & Personal guarantee of Mr. Rajesh P. Khandwala & Mr. Vimal P. Khandwala.



- n) During the year, The Company has taken term loan from IDBI Bank of Rs. 10.00 crores repayable in 60 monthly instalments starting from January 31, 2022 and carry Interest @8.50 % P.a. (One year MCLR + 0.85 %) on security of cash margin of 5.00 % of loan amount and hypothecations of receivables equivalent to 1.20 times. The Company has also provided corporate guarantee of KIFS International LLP (the holding enterprise) & Personal guarantee of Mr. Rajesh P. khandwala & Mr. Vimal P. Khandwala.
- o) During the year, The Company has taken term loan from State Bank of India of Rs.50 Crores repayable Quarterly. instalments and carry Interest @8.75 % P.a. (One year MCLR + 1.80 %) on security of (Immovable property/cash collateral) equivalent to 18% of loan amount and hypothecations of receivables equivalent to 1.25 times. The Company has also provided corporate guarantee of KIFS International LLP (the holding enterprise) & Personal guarantee of Mr. Rajesh P. khandwala & Mr. Vimal P. Khandwala.
- **(p)** The Company has filed statement of asset cover with security trustee & banks reconciling with books of Accounts.
- **15.3** The Company has not obtained borrowings from banks or financial institutions on the basis of security of Current Assets.
- **15.4** The Company has used the Borrowings from banks & financial institutions for the specific purpose for which it was taken.

Note		A	As at		
No.	Particulars	March 31, 2022	March 31, 2021		
16	Other financial liabilities		Rs. In Lakhs		
	Interest accrued but not due on borrowings and debt securities	224.30	275.97		
	Employee benefits payable	16.55	4.70		
	Payable to Customers	258.67	1,000.78		
	Lease liability	729.73	297.13		
	Total	1,229.25	1,578.58		
17	Provisions		Rs. In Lakhs		
	Provision for employee benefit	22.20	• • • • •		
	Gratuity	33.38	38.98		
	Compensated absence	64.75	75.36		
	Total	98.13	114.34		
18	Other non financial liabilities		Rs. In Lakhs		
	Statutory dues	146.54	97.82		
	Advance EMI	20.89	20.50		
	Advance from customers	13.59	4.35		
	Provision for expenses	193.80	182.91		
	Total	374.82	305.57		
19	Equity Share Capital		Rs. In Lakhs		
19.1	Authorised Capital		KS. III Lakiis		
	250,000,000 Equity Shares of Rs.10/- each				
	(P.Y 250,000,000 Equity Shares of Rs.10/- each)	25,000.00	25,000.00		
	Total	25,000.00	25,000.00		
19.2	Issued, Subscribed and Paid Up Capital		Rs. In Lakhs		
	249,986,452 Equity Shares of Rs.10/- each				
	(P.Y 249,986,452 Equity Shares of Rs.10/- each)	24,998.65	24,998.65		
	Less - Share issue cost	(47.51)	(47.51)		
	Total	24,951.14	24,951.14		



19.3 Rights, preferences and restrictions:

- i The Company has only one class of equity shares having a par value of Rs. 10/-. Each holder of equity share is entitled to one vote per share.
- ii Any dividend proposed by the Board of Directors is subject to the approval of the shareholders in the ensuing Annual General Meeting. Dividend declared and paid would be in Indian rupees.
- iii In the event of liquidation of the Company, the holders of equity shares shall be entitled to receive any of the remaining assets of the Company, after distribution of all preferential amounts. The amount distributed will be in proportion to the number of equity shares held by the shareholders.

19.4 Details of equity shareholders holding more than 5 per cent shares:

Rs. In Lakhs

	As at		
Name of the Shareholder	March 31, 2022 No. of shares %	March 31, 2021 No. of shares %	
KIFS International LLP	24,94,85,752	24,94,85,752	
	99.80%	99.80%	

19.5 Reconciliation of number of equity shares outstanding:

Rs. In Lakhs

David colour	2021-	2022	2020-2021	
Particulars	No. of shares	Amount	No. of shares	Amount
Equity Shares at the beginning of the year Changes in Equity share Capital during the Year	24,99,86,552	24,998.65	24,99,86,552	24,998.65
Equity Shares at the end of the period	24,99,86,552	24,998.65	24,99,86,552	24,998.65

- 19.6 The Company has not reserved any shares for issue under options and contracts/commitments for the sale
- **19.7** The Company has not allotted any shares pursuant to contracts without payment being received in cash or as bonus shares nor it has bought back any shares during the preceding 5 financial years.
- **19.8** The Company has not issued any convertible securities and has not issued any shares where calls are unpaid. The Company has not forfeited any shares

19.9 Details of shares held by the Promotors at the end of the year

As at March 31, 2022			As at I	% Change during	
Promotor Name	No. of Shares	% of Holding	No. of Shares	% of total Shares	the year
KIFS International LLP	24,94,85,752	99.80	24,94,85,752	99.80	-

Rs. In Lakhs

20 Other equity	As at		
	March 31, 2022	March 31, 2021	
Retained Earnings	3,567.76	2,582.30	
Statutory Reserve	1,307.73	1,010.18	
Other comprehensive - employee benefits	23.19	0.86	
Total	4,898.68	3,593.34	



Notes to the Financial Statements for the year ended March 31, 2022

Rs. In Lakhs

	to the Financial Statements for the year ended Waren 31, 202	<u> </u>	Ks. In Lakns
Note No.	Particulars	For the year March 31, 2022	ar Ended March 31, 2021
21	Interest Income		
	Interest on Financial Assets carried at Amortised Cost		
	Interest on Loans	5,761.19	5,100.49
	Total	5,761.19	5,100.49
22	Fees and Commission Income		
	Fees and commission income	67.73	159.03
	Total	67.73	159.03
23	Net gain on fair value changes		
	Net gain on financial instruments designated at fair value		
	through profit or loss	285.10	131.25
	Total	285.10	131.25
23.	1 Fair value changes		
	Realised	293.63	69.72
	Unrealised	(8.54)	61.53
	Total	285.10	131.25
24	Other operating revenue		
	Interest on fixed deposits with banks	219.80	195.30
	Other ancillary services	201.39	230.15
	Total	421.19	425.45
25	Finance Cost		
	25.1 Interest on financial liabilities measured at amortized co	st	
	Interest on borrowing	1,436.41	1,032.84
	Interest on debt securities	441.41	277.06
	Interest on lease liabilities	42.49	28.68
	Other borrowings cost	6.60	16.57
	Total	1,926.91	1,355.15
26	Impairment on financial instruments		
	On financial instruments measured at amortized cost	526.19	339.97
	Total	526.19	339.97
27	Employee Benefits Expense		
	Salaries and wages	1,760.99	1,407.39
	Contribution to Provident Fund and other funds	80.11	58.17
	Staff Welfare expenses	9.90	8.16
	Total	1,851.00	1,473.72



Note		For the ye	ear Ended
No.	Particulars	March 31, 2022	March 31, 2021
28	Other Expenses		
	Rent, taxes and energy costs	-	(4.72)
	Repair and Maintenance	83.91	57.74
	Communication cost	27.60	21.24
	Power & fuel	14.20	11.78
	Printing and Stationery	18.56	14.86
	Advertisement expenses	5.43	0.47
	Rates and Taxes	4.62	7.74
	Recruitment Expenses	0.11	1.38
	ROC & Filing Expenses	0.23	0.39
	Directors Sitting fees	5.12	5.12
	Auditors' fees and expenses	7.80	8.88
	Legal and Professional charges	77.31	48.65
	Business Promotion expenses	6.91	4.78
	Commission & Brokerage	2.34	1.17
	Travelling and Conveyance	67.97	55.52
	Insurance	30.27	26.95
	Membership & Subscription fees	3.90	2.50
	CSR Expenses	32.67	18.02
	Others	36.03	31.76
	Total	424.98	314.23
28.1	Payment to auditors		
	for statutory audit	4.73	4.20
	for Internal Control Over Financial Reporting	0.75	0.50
	for tax audit	0.79	0.40
	for Goods and Services tax audit	-	1.69
	for other services	1.50	2.06
	for out of pocket expenses	0.03	0.04
	Total	7.80	8.88



Notes to the financial statements for the year ended March 31, 2022

29. Current and non-current assets and liabilities

Balance sheet as at March 31, 2022

Rs. in Lakhs

Balance sneet as at Wiarch 31, 2022			KS. III Lak
Particulars	Current	Non-Current	Total
Assets			
Financial Assets			
Cash and cash equivalents	19.35	-	19.35
Bank balance other than other than cash & cash equivalents	998.76	3047.03	4,045.79
Derivative financial instruments	-	-	-
Receivables			
- Trade receivables	-	-	-
- Other receivables	3.88	-	3.88
Loans	4,844.03	43,410.23	48254.26
Investments	7799.03	-	7799.03
Other Financial Assets	54.00	71.44	125.44
Total financial assets	13,719.05	46,528.70	60,247.75
Non-Financial Assets			
Current tax assets (Net)	_	94.70	94.70
Deferred tax assets (Net)	_	365.19	365.19
Property, Plant and Equipment		893.45	893.45
Other intangible assets		30.41	30.41
Intangible assets under development	33.08	-	33.08
Other non-financial assets	120.10	_	120.10
Total Non-financial assets	153.18	1383.75	1536.93
Total Assets	13,872.23	47,912.45	61,784.68
LIABILITIES AND EQUITY			
LIABILITIES			
Financial liabilities			
Derivative financial instruments	-	-	-
Payables			
Trade Payables			
- total outstanding dues to micro enterprises and			
small enterprises	1.03	-	1.03
- total outstanding dues to creditors other than micro			
enterprises and small enterprises	183.71	-	183.71
Other Payables			
- total outstanding dues to micro enterprises and small			
enterprises	_	_	_
- total outstanding dues to creditors other than micro			
enterprises and small enterprises	4.29	_	4.29
Debt securities	1,820.53	2,079.02	3,899.55
Borrowings (other than debt securities)	7,853.47	18,290.61	26,144.08
Subordinated liabilities	-	10,270.01	20,177.00
Other financial liabilities	650.69	578.56	1,229.25
Total financial liabilities	10,513.72	20,948.19	31,461.91
	-,		
Non-Financial Liabilities			
Provisions	6.89	91.24	98.13
Other non - financial Liabilities	374.82	_	374.82
Total non-financial liabilities	381.71	91.24	472.95



Particulars	Current	Non-Current	Total
Equity			
Equity share capital	-	24,951.14	24,951.14
Other equity	-	4,898.68	4,898.68
Total equity	-	29,849.82	29,849.82
Total Liabilities and Equity	10,895.43	50,889.25	61,784.68

Balance sheet as at March 31, 2021

Particulars	Current	Non-Current	Total
Assets			
Financial Assets			
Cash and cash equivalents	7.32	-	7.32
Bank balance other than other than cash & cash equivalents	283.17	3510.41	3,793.58
Derivative financial instruments	-	-	-
Receivables			
- Trade receivables	_	_	_
- Other receivables	103.72	_	103.72
Loans	3,623.42	40,769.54	44,392.96
Investments	11,413.65	10,703.31	11,413.65
Other Financial Assets	-	96.75	96.75
Total financial assets	15,431.28	44,376.70	59,807.98
Total illialicial assets	13,431.20	44,370.70	39,007.90
Non-Financial Assets			
Deferred tax assets (Net)	-	313.49	313.49
Property, Plant and Equipment	-	385.32	385.32
Other intangible assets	-	2.52	2.52
Intangible assets under development	22.23	-	22.23
Other non-financial assets	120.38	-	120.38
Total Non-financial assets	142.61	701.33	843.94
Total Assets	15,573.89	45,078.03	60,651.92
LIABILITIES AND EQUITY			
LIABILITIES			
Financial liabilities			
Derivative financial instruments	_	-	-
Payables			
Trade Payables			
- total outstanding dues to micro enterprises and			
small enterprises	_	_	_
- total outstanding dues to creditors other than micro			
enterprises and small enterprises	316.16	-	316.16
Other Payables			
- total outstanding dues to micro enterprises and small			
enterprises	_	_	_
- total outstanding dues to creditors other than micro			
enterprises and small enterprises	4.63	_	4.63
Debt securities	827.27	3,888.21	4,715.48
Borrowings (other than debt securities)	8,243.23	16,815.42	25,058.65
Bollowings (other than deor securities)	0,473.43	10,013.42	23,030.03
Subordinated liabilities	-	-	-
Other financial liabilities	1,333.47	245.11	1,578.58
Total financial liabilities	10.724.76	20,948.74	31,673.50



Particulars	Current	Non-Current	Total
Non-Financial Liabilities			
Current tax liabilities (Net)	14.03	-	14.03
Provisions	7.62	106.72	114.34
Other non - financial Liabilities	305.57	-	305.57
Total non-financial liabilities	327.22	106.72	433.94
Equity			
Equity share capital	-	24,951.14	24,951.14
Other equity	-	3,593.34	3,593.34
Total equity	-	28,544.48	28,544.48
Total Liabilities and Equity	11,051.98	49,599.94	60,651.92

30. Earnings Per Share

Particulars	Year ended March 31, 2022	Year ended March 31, 2021
Basic		
Net profit as per statement of Profit & Loss	1,283.01	1,768.27
Profit available to equity shareholders	1,283.01	1,768.27
Weighted average number of equity shares		
outstanding during the year (in Nos.)	249,986,552	249,986,552
Basic earnings per share of face value of		
Rs. 10 each (Rs.)	0.51	0.71
Diluted earnings per share of face value of		
Rs. 10 each (Rs.)	0.51	0.71

The Company is not having any instruments, which are dilutive in nature.

There are no instruments outstanding that could potentially dilute basic earnings per share in the future and were not included in the calculation of diluted earnings per share because they are anti-dilutive for the period(s) presented.

There were no transactions that have occurred after the reporting date that would have changed significantly the number of ordinary shares outstanding or potential ordinary shares outstanding at the reporting date.

31. Segment Reporting

The Company is engaged in lending business. The Company provides mortgages loans (home loan, loan against properties, construction reality) and operates within India only. The Board of the Company reviews the Company's performance as a single business. There being only one segment, disclosure for segment is not applicable.

32. Standard issued but not effective

Ministry of Corporate Affairs (MCA) notifies new standard or amendments to the existing standards under Companies (Indian Accounting Standards) Rules as issued from time to time. On March 23, 2022, MCA amended the Companies (Indian Accounting Standards) Rules, 2022. The effective date for adoption of these amendments is annual period beginning on or after April 1, 2022. The amendments to IND AS are as below.

- (i) Ind AS 16 Property, Plant and Equipment
- (ii) Ind AS 37 Provisions, Contingent Liabilities and Contingent Assets
- (iii) Ind AS 103 Reference to Conceptual Framework
- (iv) Ind AS 109 Annual Improvements to Ind AS (2021)



33. Taxation

Income tax expense in the Statement of Profit and Loss Comprises of:

Rs. in Lakhs

Particulars	For the year ended March 31,		
	2022	2021	
Current Tax	397.69	525.00	
Current tax - excess provision of tax for earlier year	(2.10)	-	
Total current tax expenses	395.59	525.00	
Deferred tax in statement of profit and loss			
Relating to origination and reversal of temporary difference	(59.22)	(80.00)	
Total Deferred tax expenses/(income)	(59.22)	(80.00)	
Total Income tax expenses	336.37	445.00	

The tax expense and tax assets have been computed as per applicable tax laws and generally accepted tax computation policies and procedures. There is no uncertain tax treatment.

The details of income tax assets/(liabilities) and deferred tax assets/(liabilities):

Rs. in Lakhs

Particulars	As at March 31, 2022	As at March31, 2021
Net Income tax assets/(liabilities)	94.70	(14.03)
Deferred tax assets/(liabilities)	365.19	313.49

A reconciliation of the income tax provision to the amount computed by applying the statutory income tax rate to the income before income taxes is summarised below

Rs. in Lakhs

,		KS. III Lakii
Particulars	Year ended	Year ended
	March 31, 2022	March 31, 2021
Accounting profit before tax	1,619.38	2,213.27
Statutory tax rate	25.168%	25.168%
Tax liability on accounting profit	407.56	557.03
Tax effect of		
Expenses disallowed under Income Tax Act	8.43	5.04
Income tax deduction including for Special Reserve available		
to financial institutions	(74.89)	(110.01)
Tax expenses pertaining to previous year	(2.10)	-
Others	(2.63)	(7.06)
Income tax expenses as per books	336.37	445.00
Effective income tax rate	20.77%	20.11%

Details of each type of recognized temporary differences, unused tax losses and unused tax credits

Rs. in Lakhs

Particulars	As at March 31, 2022	As at March 31, 2021
Deferred tax related to Item recognised through profit or loss	1/141011 51, 2022	1,1111011011, 2021
Deferred tax liabilities		
Unrealised gain on investments	(13.99)	(15.49)
Unamortised expenses for borrowings	(43.02)	(28.59)
Total – Deferred tax liabilities	(57.01)	(44.08)
Deferred tax assets		
Unamortised income/expenses (net) on loans given	165.76	153.72
Expected credit losses	203.85	152.91
Employee benefits	24.70	28.78
Related to Property, Plant and Equipment and leases	27.89	22.16
Total- Deferred tax assets	422.20	357.57
Deferred tax assets/(liabilities)	365.19	313.49



Details of movement in deferred tax balances

Rs. in Lakhs

Particulars	As at April 1, 2021	(Charge)/credit to profit and loss account	As at March 31,2022
Unamortised income/expenses (net) on loans given	153.72	12.04	165.76
Unamortised expenses for borrowings	(28.59)	(14.43)	(43.02)
Unrealised gain on investments	(15.49)	1.50	(13.99)
Expected credit losses	152.91	50.94	203.85
Employee benefits	28.78	(4.08)	24.70
Property, plant and equipment and leases	22.16	5.73	27.89
Total	313.49	51.70	365.19

Rs. in Lakhs

Particulars	As at April 1, 2020	(Charge)/credit to profit and loss account	As at March 31,2021
Unamortised income/expenses (net) on loans given	125.37	28.35	153.72
Unamortised expenses for borrowings	(22.77)	(5.82)	(28.59)
Unrealised gain on investments	(0.65)	(14.84)	(15.49)
Expected credit losses	97.51	55.40	152.91
Employee benefits	16.92	11.86	28.78
Property, plant and equipment and leases	15.94	6.22	22.16
Others	1.17	(1.17)	-
Total	233.49	80.00	313.49

34. Capital management

The Company maintains an actively managed capital base to cover risks inherent to the business and is meeting the capital adequacy requirements of Reserve Bank of India (RBI). The adequacy of the Company capital is monitored using, among other measures, the regulations issued by regulators. The Company has complied in full with all its externally imposed capital requirements over the reported periods.

Rs. in Lakhs

Particulars	As at March 31, 2022	As at March31, 2021
Debt	30043.63	29,774.13
Equity	29849.82	28,544.48
Debt to equity ratio	1.01	1.04

Loan covenants

Under the terms of the major borrowing facilities, the Company has complied with the covenants throughout the reporting period.

35. Contingent liabilities and commitments

Management has assessed the possible obligations arising from claims against the Company in accordance with the requirements of Indian Accounting Standard (Ind AS) 37 and based on judicial precedents, consultation with lawyers and/or based on its historical experiences. Accordingly, management is of the view that based on currently available information, no provision in addition to that already recognised in its financial statements is considered necessary in respect of the above.

Loan commitments

The Company has outstanding undrawn commitments to provide loans to customers. These loan commitments aggregated to Rs. 5378.03 lakhs as at March 31, 2022 (March 31, 2021: Rs. 7,842.28 lakhs). Further, the commitments have fixed expiration dates and are contingent upon the borrower's ability to maintain specific credit standards.



Capital commitments

The Company is obligated under various capital contracts. Capital contracts are work/purchase orders of a capital nature, which have been committed. Amount of contracts remaining to be executed on property, plant and equipment aggregated to Nil as at March 31, 2022 (March 31, 2021: Rs. 4.76 lakhs).

36. Leases

The Company has taken various office premises under lease. The lease terms in respect of such premises are on the basis of individual agreements entered into with the respective landlords.

Movement in carrying value of right of use assets is given below.

Rs. in Lakhs

Particulars	Year ended March 31, 2022	Year ended March 31, 2021
Opening balance	239.93	316.29
Addition	543.29	-
Deletion	(7.84)	-
Depreciation for the year	(126.84)	(76.36)
Closing balance	648.54	239.93

Movement in carrying value of lease liability is given below.

Rs. in Lakhs

Particulars	Year ended March 31, 2022	Year ended March 31, 2021
Opening balance	297.15	364.12
Addition	543.29	-
Deletion	(7.74)	-
Finance cost accrued during the period	42.49	28.68
Payment	(145.46)	(95.65)
Closing balance	729.73	297.15
- Current	151.17	52.02
- Non-current	578.56	245.13

Contractual maturities of lease liability on an undiscounted basis is given below.

Rs. in Lakhs

Particulars	Year ended March 31, 2022	Year ended March 31, 2021
Less than 1 year	204.27	102.70
Between 1 and 2 years	185.46	91.93
Between 2 and 3 years	156.53	66.43
Between 3 and 4 years	144.75	58.28
Between 4 and 5 years	101.05	59.12
More than 5 years	116.94	47.80
Total	909.00	426.26

The Company does not face a significant liquidity risk with regard to its lease liabilities as the current assets are sufficient to meet the obligations related to lease liabilities as and when they fall due.

The Company does not have any variable lease payments and also has not sub-leased right of use assets. Further, the Company does not have any significant restrictions or covenants imposed under the leases.



37. Corporate Social Responsibility (CSR):

Rs. in Lakhs

Particulars	Year ended March 31, 2022	Year ended March 31, 2021
Gross amount required to be spent by the Company during the year	32.67	18.02
Amount spent during the year on purposes other than		
construction/ acquisition of any asset	32.67	18.02
Paid	32.67	18.02
Yet to be paid	-	-
Total	32.67	18.02

Shortfall in Payment:

There is no shortfall in the CSR amount required to be spent by the Company as per Section 135(5) of the Act for the financial year ended March 31, 2022 and March 31, 2021

Nature of CSR Activities:

For the year ended March 31, 2022:

Out of the total amount of Rs.32.67 Lakhs, the company:

- spent Rs.6.67 lakhs towards Hunger Free Palghar, an initiative by Govardhan Annakshetra, ISKCON;
- contributed Rs.18.00 lakhs to TATA Memorial Hospital for the treatment of the Cancer Patients;
- contributed Rs.8.00 lakhs to Bhaktivedanta Hospital & Research Institute, a project of Sri Chaitanya Seva Trust for purchase of medical equipments for treatment of patients

For the year ended March 31, 2021:

Out of the total amount of Rs.18.02 Lakhs, the company:

- contributed Rs.13.02 lakhs to Tata Memorial Hospital for purchasing of necessary medical equipments for the treatment of Cancer Patients, and
- spent Rs.5.00 lakhs towards Hunger Free Palghar, an initiative by Govardhan Annakshetra, ISKCON.

Related Party Transactions & Provision

The Company has neither made any CSR contribution towards its related parties nor has recorded any provision for CSR expenditure during the financial years ended March 31, 2022 and March 31, 2021.

38. Offsetting financial assets and financial liabilities

Financial assets and financial liabilities are subject to offsetting where there is a legally enforceable right to set-off recognised amounts and the Company intends to either settle on a net basis or to realise the asset and settle the liability simultaneously. As at March 31, 2022 and March 31, 2021, there was no offsetting of financial assets and financial liabilities.

39. Financial Risk Management

Financial Instruments Risk management objectives and Policies

Liquidity Risk

The table below provide details regarding the contractual maturities of financial liabilities as at March 31, 2022 Rs. in Lakhs

Particulars	Upto 1 year	1-3 year	3-5 year	Over 5 years	Total
Borrowings	4,416.32	9,180.12	6,746.72	2,497.72	22,840.88
Debt securities	1,825.32	2,074.23	-	-	3,899.55
Total	6,241.64	11,254.35	6,746.72	2,497.72	26,740.43

The table below provide details regarding the contractual maturities of financial liabilities as at March 31, 2021 Rs. in Lakhs

Particulars	Upto 1 year	1-3 year	3-5 year	Over 5 years	Total
Borrowings	4,238.41	7,076.97	5,096.58	4,631.80	21,043.76
Debt securities	827.28	3,888.20	-	-	4715.48
Total	5,065.69	10,965.17	5,096.58	4,631.80	25,759.24



Credit Risk

Credit risk is the risk that one party to a financial instrument will cause a financial loss for the other party by failing to discharge an obligation. Credit risk encompasses both, the direct risk of default and the risk of deterioration of credit worthiness.

The maximum exposure to the credit risk is as follows:

Rs. in Lakhs

Particulars	As at March 31, 2022	As at March31, 2021
Other Receivables	3.88	103.72
Loans	48,254.26	44,392.96
Other Financial Assets	125.44	96.75

For the loan portfolio, an impairment analysis is performed at each reporting date based on the facts and circumstances existing on that date to identify expected losses on account of credit risk. For the purposes of this analysis, the loan portfolio is categorised into groups based on days past due. Each group is then assessed for impairment using the ECL model as per the provisions of Ind AS 109 - financial instruments. The impairment assessment is also carried out in accordance with the regulations prescribed by RBI. The provision for impairment is considered at higher of the amount worked out as per Ind AS 109 and as per RBI Regulations.

Reconciliation of gross carrying amount of loan portfolio

Rs. in Lakhs

Particulars	Stage 1	Stage 2	Stage 3	Total
Gross carrying amount balance as at April 1, 2020	33,227.72	197.78	157.32	33,582.81
New asset originated	21,944.79	13.48	-	21,958.27
Assets derecognised or repaid	(10,376.94)	(41.66)	-	(10,418.07)
Transfers from Stage 1	(467.67)	312.68	154.99	-
Transfers from Stage 2	61.39	(113.80)	52.41	-
Transfers from Stage 3	-	-	-	-
Gross carrying amount balance as at March 31, 2021	44,389.29	368.47	364.72	45,122.48
New asset originated	13,491.39	1.79	-	13,493.18
Assets derecognised or repaid	(9,034.00)	(93.24)	(356.94)	(9,484.18)
Transfers from Stage 1	(1,587.30)	1,174.82	412.48	-
Transfers from Stage 2	77.28	(185.61)	108.33	-
Transfers from Stage 3	-	-	-	-
Gross carrying amount balance as at March 31, 2022	47,336.66	1,266.23	528.59	49,131.48

Reconciliation of ECL Balance

Rs. in Lakhs

Particulars	Stage 1	Stage 2	Stage 3	Total
ECL Allowance as at April 1, 2020	286.47	33.24	65.07	384.77
New assets originated	227.33	2.29	-	229.62
Assets derecognised or repaid	(129.96)	(6.12)	-	(136.08)
Due to changes in assumptions	(138.57)	59.00	82.75	3.18
Transfers from Stage 1	(4.34)	2.89	1.45	-
Transfers from Stage 2	10.78	(20.37)	9.59	-
Transfers from Stage 3	-	-	-	-
ECL Allowance as at March 31, 2021	251.70	70.93	158.86	481.49
New assets originated	89.70	0.36	-	90.06
Assets derecognised or repaid	(51.25)	(16.64)	(155.47)	(223.36)
Due to changes in assumptions	11.85	195.05	198.07	404.97
Transfers from Stage 1	(10.46)	7.66	2.80	-
Transfers from Stage 2	16.28	(38.13)	21.85	-
Transfers from Stage 3	-	-	-	-
ECL Allowance as at March 31, 2022	307.82	219.23	226.11	753.16

The Company is having additional provision of Rs.36 lakhs for loan losses, provision of Rs.77.37 lakhs for restructured loans and Rs.10.34 lakhs for loan commitments.



40. Fair valuation Rs. in Lakhs

Particulars	FVTPL	FVPCI	Amortised cost	Total carrying value	Fair value
Financial assets					
Cash and cash equivalents	-	-	19.35	19.35	19.35
Bank balance other than above	-	-	4,045.79	4,045.79	4,045.79
Other receivable	-	-	3.88	3.88	3.88
Loans	-	-	48,254.26	48,254.26	48,254.26
Investments	7,799.03	-	-	7,799.03	7,799.03
Other financial assets	-	_	125.44	125.44	125.44
Total financial assets	7,799.03	-	52,448.72	60,247.75	60,247.75
Financial liabilities					
Trade payables	-	-	184.74	184.74	184.74
Other payables	-	-	4.29	4.29	4.29
Debt securities	-	-	3,899.55	3,899.55	3,899.55
Borrowings	-	-	26,144.08	26,144.08	26,144.08
Other financial liabilities	-	-	1,229.25	1,229.25	1,229.25
Total financial liabilities	-	-	31,461.91	31,461.91	31,461.91

Carrying value and fair value of financial instruments by categories as at March 31, 2021.

Rs. in Lakhs

Particulars	FVTPL	FVPCI	Amortised cost	Total carrying value	Fair value
Financial assets	1,112	1 1 1 01		10001 con 1 jing voice	1 0011 001010
Cash and cash equivalents	-	-	7.32	7.32	7.32
Bank balance other than cash					
and cash equivalents	-	-	3,793.58	3,793.58	3,793.58
Other receivable	-	-	103.72	103.72	103.72
Loans	-	-	44,392.96	44,392.96	44,392.96
Investments	11,413.65	-	-	11,413.65	11,413.65
Other financial assets	-	_	96.75	96.75	96.75
Total financial assets	11,413.65	_	48,394.33	59,807.98	59,807.98
Financial liabilities					
Trade payables	-	-	316.16	316.16	316.16
Other payables	-	-	4.63	4.63	4.63
Debt securities	-	-	4,715.48	4,715.48	4,715.48
Borrowings	-	-	25,058.65	25,058.65	25,058.65
Other financial liabilities	-	-	1,578.58	1,578.58	1,578.58
Total financial liabilities	-	-	31,673.50	31,673.50	31,673.50

Fair value measurement of financial assets and financial liabilities

The Fair value of loan given and funds borrowed approximates the carrying value as the respective interest rates of the said instruments are at the prevailing market rate of interest.

The carrying amount of other financial assets and other financial liabilities measured at amortised cost in the financial statements are a reasonable approximation of their fair values since the Company does not anticipate that the carrying amounts would be significantly different from the values that would eventually be received or settled.

During financial year ended March 31, 2022 and March 31, 2021, the Company has not reclassified any of financial assets from one category to another category. Hence, fair value hierarchy is not given for the same.



An analysis of financial instruments grouped into Level 1, 2 and 3 as at March 31, 2022.

Rs. in Lakhs

Particulars	Stage 1	Stage 2	Stage 3	Total
Financial assets				
Loans	-	-	48,254.26	48,254.26
Investments	7,799.03	-	-	7,799.03
Total financial assets	7,799.03	-	48,254.26	56,053.29
Financial liabilities				
Debt securities	-	-	3,899.55	3,899.55
Borrowings	-	-	26,144.08	26,144.08
Total financial liabilities			30,043.63	30,043.63

An analysis of financial instruments grouped into Level 1, 2 and 3 as at March 31, 2021.

Rs. in Lakhs

Particulars	Stage 1	Stage 2	Stage 3	Total
Financial assets				
Loans	-	-	44,392.96	44,392.96
Investments	11,413.65	-	-	11,413.65
Total financial assets	11,413.65	-	44,392.96	55,806.61
Financial liabilities				
Debt securities	-	-	4,715.48	4,715.48
Borrowings	-	-	25,058.65	25,058.65
Total financial liabilities			29,774.13	29,774.13

41. Related Party Disclosures:

Related party	Name of related parties	
Holding enterprises	KIFS International LLP	
Key Managerial person		
Managing Director	Rajesh P Khandwala	
Managing Director	Vimal P Khandwala	
Company Secretary	Tejal Gunjan Gala	
Chief Financial Officer	Deepak Kumar Ajmera (till March 21, 2022)	
Enterprises over which Key Managerial person have control		
	KIFS Trade Capital Private Limited	
	Khandwala Finstock Private Limited	
	KIFS Financial Services Limited	
	Khandwala Commercial Private Limited	
	KIFS Motors Private Limited	
	Amoureux Enterprise Private Limited	
	Endroit Enterprise Private Limited	
	KIFS Bullion Private Limited	
	KIFS (IFSC) Private Limited	
	Khandwala Tradelink Co. (Partnership Firm)	
	KIFS Enterprise (Partnership Firm)	
	KIFS Commercial (Partnership Firm)	
	KIFS Dealers (Partnership Firm)	
	KIFS Infrastructure LLP	
	KIFS Estate LLP	
Independent / Non-executive Directors		
	Padmanabh Vora	
	Bhavna Desai	
	Purvi Bhavsar	
	Kartik Mehta	



Particulars of transactions with related parties. The transactions are disclosed in aggregate value.

Rs. in Lakhs

Transactions	Name of related party	Holding enterprises	Enterprises over which KMP have control	KMP/ relatives of KMP	Independent / Non-Executive Directors
Managerial remunaration#	Tejal Gunjan Gala	-	-	9.00	-
		-	-	(7.89)	-
	Deepak Kumar Ajmera	-	-	61.29	-
		-	-	(49.40)	-
Reimbursement of expenses (paid/payable)	Tejal Gunjan Gala	-	-	0.04	-
		=	-	-	-
	Deepak Kumar Ajmera	-	-	4.69	-
		-	-	(4.48)	-
Sitting Fees	Padmanabh Vora	-	-	-	2.60
		-	-	-	(2.90)
	Bhavna Desai	-	-	-	0.90
		=	-	=	(0.40)
	Purvi Bhavsar	-	-	-	0.70
		-	-	-	(0.80)
	Kartik Mehta	-	-	-	0.50
		-	-	-	(0.60)
Total Expenses		-	-	75.02	4.70
		-	-	(61.77)	(4.70)

Note – Previous year figures are given in bracket.

Note – The company has not granted any loans to promotors, directors, KMP's & related parties during the financial year 2021-2022 & 2020-2021.

For Continuing employees, expenses towards gratuity and leave encashment provisions are determined actuarially on overall Company basis as at the end of each year and accordingly, have not been considered in the above information.

Balances outstanding at the end of the year

Rs. in Lakhs

Sr. No.	Particulars	As at March 31, 2022	As at March31, 2021
	Equity share capital		
	- KIFS International LLP	24,948.58	24,948.58

42. Retirement Benefits

Defined benefit plan:

Through its defined benefit plans, the Company is exposed to a number of risks, the most significant of which are detailed below:

Asset volatility:

The plan liabilities are calculated using a discount rate set with references to government bond yields; this may carry volatility and associated risk.



Inflation risk:

The present value of some of the defined benefit plan obligations are calculated with reference to the future salaries of plan participants. As such, an increase in the salary of the plan participants will increase the plan's liability. The post retirement medical benefit obligation is sensitive to medical inflation and accordingly, an increase in medical inflation rate would increase the plan's liability.

Life expectancy:

The present value of defined benefit plan obligation is calculated by reference to the best estimate of the mortality of plan participants, both during and after the employment. An increase in the life expectancy of the plan participants will increase the plan's liability.

Gratuity benefit liabilities of the company are unfunded.

The following tables set out the status of the gratuity plan as required under Ind AS 19.

Rs. in Lakhs

	X7 1 1	X7 1 1
Particulars	Year ended	Year ended
	March 31, 2022	March 31, 2021
Employee benefit expense recognized in Statement		
of Profit & Loss:		
Current Service Cost	21.58	16.53
Net Interest Cost	2.67	1.51
Net Benefit Expense	24.25	18.04
Employee benefit expense recognized in Other		
comprehensive income (OCI):		
Actuarial (gain)/losses on obligation for the period	(29.84)	(1.15)
Actual Returns on Plan Assets excluding Interest Income		-
Net expense recognized in OCI for the period	(29.84)	(1.15)
Changes in the present value of the defined benefit		
obligation are as follows:		
Opening defined benefit obligation	38.97	22.08
Interest cost	2.67	1.51
Current service cost	21.58	16.53
Actuarial (gains)/losses	(29.84)	(1.15)
Closing defined benefit obligation	33.38	38.97
Amount Recognised in Balance Sheet		
Defined benefit obligation	33.38	38.97
Fair value of plan assets		-
Plan asset/(liability)	33.38	38.97

The principal assumptions used in determining gratuity obligation for the company's plans are shown below:

Particulars	Year ended March 31, 2022	Year ended March 31, 2021
Discount rate per annum	7.25% p.a	6.85% p.a
Rate of Salary increment	7.00% p.a	7.00% p.a
Employee turnover rate	15.00% p.a. at younger ages reducing to 2.00% p.a.% at older ages	15.00% p.a. at younger ages reducing to 2.00% p.a.% at older ages
Mortality Rate	Indian Assured Lives Mortality (2012-14)	Indian Assured Lives Mortality (2012-14)



Projection Risks:

Interest Risk - A decrease in the bond interest rate will increase the plan liability.

Longevity Risk - The present value of the defined benefit plan liability is calculated by reference to the best estimate of the mortality of plan participants both during and after their employment. An increase in the life expectancy of the plan participants will increase the plan's liability.

Salary Risk -The present value of the defined benefit plan liability is calculated by reference to the future salaries of plan participants. As such, an increase in the salary of the plan participants will increase the plan's liability.

Maturity profile of defined benefit obligations

Rs. in Lakhs

Particulars	As at March 31, 2022	As at March 31, 2021
Maturity benefits payable in future years from the date of reporting		
1st following year	0.55	0.09
2nd following year	1.43	1.32
3rd following year	1.85	2.33
4th following year	2.18	2.84
5th following year	2.34	3.16
Sum of years 6 to 10	13.06	16.23
After 10 years	11.97	13.00
Total	33.38	38.97

Quantitative sensitivity analysis for significant assumption

Rs. in Lakhs

	KS. III LAKII
March 31, 2022	March 31, 2021
(12 Months)	(12 Months)
31.45	36.73
-5.78%	-5.77%
35.49	41.44
6.32%	6.31%
35.10	40.76
5.16%	4.57%
31.70	37.24
-5.02%	-4.47%
32.88	38.37
-1.49%	-1.57%
33.87	39.59
1.47%	1.57%
	31.45 -5.78% 35.49 6.32% 35.10 5.16% 31.70 -5.02% 32.88 -1.49% 33.87

Compensated absence

Cost for compensated absence is included in the line item 'Employee benefits expenses' in the statement of profit and loss. Details for compensated absence are as given below.

		TOO III LIGHTIII
Particulars	Year ended March 31, 2022	Year ended March 31, 2021
Cost	47.89	36.32
Discount rate used	7.25%	6.85%
Salary escalation rate used	7.00%	7.00%



Details of the company's contribution to defined contribution plan is given below

Rs. in Lakhs

Particulars	Year ended March 31, 2022	Year ended March 31, 2021
Provident fund	75.36	52.46
Employee State Insurance Scheme	4.70	5.60

43. Events after reporting date

There have been no significant events after the reporting date that require disclosure in these financial statements.

Disclosures as required by Reserve Bank of India

44. Capital to Risk Assets ratio (CRAR) (Computed as per method prescribed by RBI)

Rs. in Lakhs

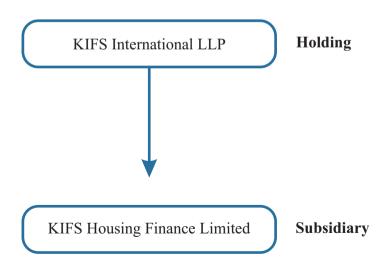
Sr. No.	Particulars	Year ended March 31, 2022	Year ended March 31, 2021
(i)	CRAR (%)[(ii) + (iii)]	90.54%	81.60%
(ii)	CRAR- Tier I Capital (%)	89.59%	80.87%
(iii)	CRAR- Tier II Capital (%)	0.95%	0.73%
(iv)	Amount of subordinated debt considered as Tier-II capital (In Rs)	Nil	Nil
(v)	Amount raised by issue of Perpetual Debt Instruments	Nil	Nil

45. Principal business criteria

Rs. in Lakhs

n (* 1	Year ended	Year ended
Particulars	March 31, 2022	March 31, 2021
Percentage (%) of housing loans to total assets les		
intangibal assets	69.18%	65.72%
Percentage (%) of housing loans to individuals to total		
assets less intangible assets	69.18%	65.72%

46. Group Structure





47. Statutory reserve

The Company creates a reserve fund as required by section 29C of National Housing Bank Act, 1987, wherein a sum equal to twenty percent of its profits derived from eligible business (business of providing long term finance for the construction or purchase of houses in india for residential purposes) every year, and before any dividend is declared, is transferred. The Special Reserve qualifies for deduction as specified u/s 36 (1) (viii) of the Income Tax Act, 1961 and accordingly, the Company has been availing tax benefit for such transfers.

Rs. in Lakhs

27			
Particulars	As at	As at	
	March 31, 2022	March 31, 2021	
Opening balance			
- Statutory Reserve u/s 29C of National Housing Bank, Act 1987	926.73	573.08	
- Amount of Special Reserve u/s 36(1)(viii) of Income Tax			
Act, 1961 taken into account for the purpose of Statutory	83.45	_	
Reserve under section 29C of the NHB Act, 1987			
Total	1010.18	573.08	
Addition/withdrawal during the year			
Add:			
- Amount transferred u/s 29C of the NHB Act, 1987	256.60	353.65	
- Amount of Special Reserve u/s 36(1)(viii) of Income Tax			
Act, 1961 taken into account for the purpose of Statutory	40.95	83.45	
Reserve under section 29C of the NHB Act, 1987			
Less:			
- Amount appropriated from the Statutory Reserve u/s 29C of the	_	_	
NHB Act, 1987	_	_	
- Amount withdrawn from the special reserve u/s 36(1)(viii) of			
Income Tax Act, 1961 taken into account for the purpose of	-	-	
provision u/s 29C of the NHB Act, 1987			
Closing balance	1307.73	1010.18	
- Statutory Reserve u/s 29C of National Housing Bank, Act 1987	1183.33	926.73	
- Amount of Special Reserve u/s 36(1)(viii) of Income Tax			
Act, 1961 taken into account for the purpose of Statutory	124.40	83.45	
Reserve under section 29C of the NHB Act, 1987			
Total	1307.73	1,010.18	

There has been no draw down from reserves during the year ended March 31, 2022 and during the year ended March 31, 2021.

48. Investments

Particulars	As at March 31, 2022	As at March 31, 2021
a) Value of Investment	Í	
I) Gross value of Investments		
a) In India	7,799.03	11,413.65
b) Outside India	-	-
II) Provision for depreciation		
a) In India	-	-
b) Outside India	-	-
III) Net value of investments		
a) In India	7,799.03	11,413.65
b) Outside India	-	-
b) Movements of provisions held towards depreciation		
in investments		
I) Opening balance	-	-
II) Add: Provisions made during the year	-	-
III) Less: Write off/write back of excess provisions during the year	-	-
IV) Closing balance	-	-



49. Provisions and contingencies

Rs. in Lakhs

Particulars	Year ended March 31, 2022	Year ended March 31, 2021
Provisions for depreciation on investments	-	-
Provisions made towards income tax (net of reversal of tax of earlier year)	395.59	525.00
Provisions towards NPAs	67.25	93.80
Provisions for standard assets	244.11	39.43
Additional floating provision on loan assets	0.00	200.00
Other provisions and contingencies		
- Gratuity	(5.60)	16.89
- Compensated absences	(10.61)	30.23
- Provision for expenses	193.80	182.91

50. Concentration of NPAs

Rs. in Lakhs

Particulars	As at March 31, 2022	As at March 31, 2021
Total exposure to top ten NPA accounts	162.51	155.98

51. Sector wise NPAs provisions and contingencies

Rs. in Lakhs

Particulars	As at March 31, 2022	As at March 31, 2021
A. Housing Loan		
(I) Individual (out of total advances in that sector)	187.84	138.93
Individual (in %) (out of total advances in that sector)	0.44%	0.35%
B. Non-Housing Loan		
(I) Individual (out of total advances in that sector)	38.27	19.93
Individual (in %) (out of total advances in that sector)	0.56%	0.38%

52. Movement of NPAs

Rs. in Lakhs

Particulars	Year ended March 31, 2022	Year ended March 31, 2021
(I) Net NPAs to net advances (%)	0.62%	0.46%
(II) Movement of gross NPAs		
a) Opening balance	364.72	157.32
b) Addition during the year	163.87	207.40
c) Closing balance	528.59	364.72
(III) Movement of net NPAs		
a) Opening balance	205.86	92.25
b) Addition during the year	96.62	113.61
c) Closing balance	302.48	205.86
(iv) Movement of provisions for NPAs (excluding provisions on		
standard assets)		
a) Opening balance	158.86	65.07
b) Addition during the year	67.25	93.80
c) Closing balance	226.11	158.86

53. Customer complaints

Particulars	As at March 31, 2022	As at March 31, 2021
(a) No. of complaints pending at the beginning of the year	-	2
(b) No. of complaints received during the year	68	59
(c) No. of complaints resolved during the year	68	61
(d) No. of complaints pending at the end of the year	-	-



54. Concentration of public deposits

The company is a non-deposit taking housing finance company. Hence, this disclosure is not applicable.

55. Concentration of loans and advances

Rs. in Lakhs

Particulars	As at March 31, 2022	As at March 31, 2021
Total loans of twenty largest borrowers	716.26	587.60
Percentage of exposure to twenty largest borrowers/customers to total exposure of the HFC on borrowers/customers	1.46%	1.30%

56. Concentration of all exposures (including off balance sheet exposure)

Rs. in Lakhs

Particulars	As at March 31, 2022	As at March 31, 2021
Total loans of twenty largest borrowers/customers	745.41	646.57
Percentage of exposure to twenty largest borrowers/customers to total exposure of the HFC on borrowers/customers	1.37%	1.22%

57. Rating assigned by rating agencies during the year

Rs. in Lakhs

Instruments	F.Y. 2021-22	F.Y. 2020-21
Long term bank facilities		
-Acuite	A- Stable outlook	A- Stable outlook
Non-convertible debentures		
-Acuite	A- Stable outlook	A- Stable outlook
-Brickworks	BBB + Stable outlook	BBB + Stable outlook

58. Break-up of loans and advances and provisions thereon

		1
Particulars	Housing Loan	Non-Housing Loan
As at March 31, 2022		
Standard assets		
Principal outstanding	41,804.35	6,746.73
EMI/PEMI-interest/fee debtors	-	51.81
Provisions	491.66	97.54
Sub-standard assets		
Principal outstanding	329.08	83.91
Provisions	151.09	40.79
Doubtful assets – Category I		
Principal outstanding	110.04	5.56
Provisions	47.07	2.38
Doubtful assets – Category II		
Principal outstanding	-	-
Provisions	-	-
Total		
Principal outstanding	42,243.47	6,836.20
EMI/PEMI-interest/fee debtors	-	51.81
Provisions	689.82	140.71



Particulars	Housing Loan	Non-Housing Loan
As at March 31, 2021		
Standard assets		
Principal outstanding	39,525.34	5,193.26
EMI/PEMI-interest/fee debtors	-	39.68
Provisions	298.57	63.54
Sub-standard assets		
Principal outstanding	204.13	32.65
Provisions	88.91	14.22
Doubtful assets – Category I		
Principal outstanding	93.72	12.31
Provisions	40.82	5.36
Doubtful assets – Category II		
Principal outstanding	21.12	0.79
Provisions	9.20	0.34
Total		
Principal outstanding	39,844.31	5,239.01
EMI/PEMI-interest/fee debtors	-	39.68
Provisions	437.50	83.47

59. Disclosure required as per Circular DOR (NBFC).CC.PD.No.109/22.10.106/2019-20 - Implementation of Indian Accounting Standards as at March 31, 2022.

Asset classification as per RBI norms	Asset classification as per Ind AS 109	Gross carrying amount as per Ind AS	Loss allowances required under Ind AS 109	Net carrying amount	Provisions required as per IRACP norms	Difference between Ind AS 109 provisions and IRACP norms
(1)	(2)	(3)	(4)	(5)=(3)-(4)	(6)	(7)=(4)-(6)
Performing assets						
Standard	Stage 1	47,336.67	307.82	47,028.85	128.98	178.84
	Stage 2	1,266.22	219.23	1,046.99	3.41	215.82
Subtotal		48,602.89	527.05	48,075.84	132.39	394.66
Non-performing						
assets (NPA)						
Substandard	Stage 3	412.99	176.66	236.33	62.80	113.86
Doubtful - up to						
1 year	Stage 3	115.60	49.45	66.15	29.30	20.15
1 to 3 Years	Stage 3	_	-	-	-	-
More Than 3 year	Stage 3	-	-	-	-	-
Subtotal for						
doubtful		115.60	49.45	66.15	29.30	20.15
Loss	Stage 3	-	-	-	-	-
Subtotal for NPA		528.59	226.11	302.48	92.10	134.01



Asset classification as per RBI norms	Asset classification as per Ind AS 109	Gross carrying amount as per Ind AS	Loss allowances required under Ind AS 109	Net carrying amount	Provisions required as per IRACP norms	Difference between Ind AS 109 provisions and IRACP norms
(1)	(2)	(3)	(4)	(5)=(3)-(4)	(6)	(7)=(4)-(6)
Other items such as guarantees, loan commitments, etc. which are in	Stage 1	5,361.22	10.34	5,350.88	-	10.34
the scope of Ind AS 109 but not covered under current Income Recognition, Asset Classification and	Stage 2	13.49	-	13.49	-	-
Provisioning (IRACP) norms	Stage 3	3.33	-	3.33	-	-
Subtotal		5,378.04	10.34	5,367.70	-	10.34
Total	Stage 1	52,697.89	318.16	52,379.73	128.98	189.18
	Stage 2	1,279.71	219.23	1,060.48	3.41	215.82
	Stage 3	531.92	226.11	305.81	92.10	134.01
	Total	54,509.52	763.50	53,746.02	224.49	539.01

In addition to above, the Company has made additional provision of Rs.36.35 lakhs for loan losses and Rs. 77.37 lakhs for restructuring cases.

60. Maturity pattern of certain items of assets and liabilities

Rs. in Lakhs

	As at March 31, 2022					
	Loans	Bank borrowings#	Market borrowings	Investments		
1 - 7 days	339.97	16.56	-	7,799.03		
8 - 14 days	187.85	-	-	-		
15 - 1 month	155.34	199.58	-	-		
1 - 2 months	364.03	437.02	995.63	-		
2 - 3 months	365.17	106.52	-	-		
3 - 6 months	1,102.50	1,214.56	829.69	-		
6 -1 year	2,329.16	2,442.08	-	-		
1 - 3 years	7,009.55	9,180.12	2,074.23	-		
3 - 5 years	6,716.68	6,746.72	-	-		
5 years	29,684.01	2,497.72	-	-		
Total	48,254.26	22,840.88	3,899.55	7,799.03		

[#] Excluding loans repayable on demand from banks.



	As at March 31, 2021					
	Loans	Bank borrowings#	Market borrowings	Investments		
1 - 7 days	313.81	-	-	11,413.65		
8 - 14 days	181.71	-	-	-		
15 - 1 month	106.54	317.48	-	-		
1 - 2 months	265.49	462.88	-	-		
2 - 3 months	266.45	71.67	-	-		
3 - 6 months	805.17	1,125.66	827.28	-		
6 -1 year	1,684.78	2,260.72	-	-		
1 - 3 years	5,556.25	7,076.97	3,888.20	-		
3 - 5 years	5,527.09	5,096.58	-	-		
5 years	29,685.67	4,631.80	-	-		
Total	44,392.96	21,043.76	4,715.48	11,413.65		

[#] Excluding loans repayable on demand from banks.

- 1. The Company does not have foreign currency liabilities, deposits and foreign currency assets as at March 31, 2022 and March 31, 2021.
- 2. Classification of assets and liabilities under different maturity buckets is based on the same estimates and assumptions as used by the Company for compiling the return submitted to NHB.

61. Exposure to real estate sector

Rs. in Lakhs

Particulars	F.Y. 2021-22	F.Y. 2020-21
Category		
a)Direct exposure		
i) Residential mortgage:		
Lending fully secured by mortgage on residential property		
that is or will be occupied by the borrower or that is rented;		
Housing loan up to Rs. 15 Lakhs	36,759.64	34,862.83
Housing loan more than Rs. 15 Lakhs	5,483.83	4,981.48
ii) Commercial real estate:		
Lending secured by mortgages on commercial real estates		
(Office, building, retail space, multipurpose commercial		
premises, multi-family residential buildings, multi tenanted		
premises, industrial or ware house space, hotels, land		
acquisitions, development and construction, etc.). Exposure		
would also include non-fund based (NBF) limits.	-	-
iii) Investment in mortgage backed securities (MBS) and		
other securitized exposures:		
a) Residential	-	-
b) Commercial real estate	-	-
b) Indirect exposure		
Fund based and non-fund based exposures on National		
Housing Bank (NHB) and Housing Finance Companies		
(HFCs)	-	-

62. Exposure to group companies engaged in real estate activities

The Company does not have any exposure to group companies engaged in real estate activities.

63. Consolidated Financial Statements

The Company does not have investments in any entities. Hence, the Company is not required to prepare consolidated financial statements.



64. Disclosure pursuant to circular no. RBI/2020-21/16/ DOR.No.BP.BC /3/21.04.048/2020-21 dated August 6, 2020 issued by RBI

Type of borrower	Number of accounts where resolution plan has been implemented under this window	Exposure to accounts mentioned at (A) before implementation of the plan (Rs. In Lakhs)	Of (B), aggregate amount of debt that was converted into other securities	Additional funding sanctioned, if any, including between invocation of the plan and implementation	Increase in provisions on account of the implementation of the resolution plan (Rs. In Lakhs)
	(A)	(B)	(C)		
Personal loan	40	384.03	-	-	39.49
Total	40	384.03	-	-	39.49

65. Disclosure as required under RBI Circular No. RBI/2021-22/31 DOR.STR.REC.11/21.04.048/2021-22 dated May 5, 2021 in relation to the Resolution Framework 2.0 for COVID-19-related Stress of Individuals and Small Businesses as at 30th September, 2021.

	Description	Individua	Small	
		Personal loans	Business loans	businesses
A	Number of requests received for invoking resolution process under Part A	47	-	-
В	Number of accounts where resolution plan has been implemented under this window	47	-	-
С	Exposure to accounts mentioned at (B) before implementation of the plan (Rs. In lakhs)	387.77	-	-
D	of (C), aggregate amount of debt that was converted into other securities	-	-	-
Е	Additional funding sanctioned, if any, including between invocation of the plan and implementation	-	-	-
F	Increase in provisions on account of the implementation of the resolution plan (Rs. In lakhs)	39.98	-	-

- 66. The Company has not undertaken assignments of loans during the financial year ended March 31, 2022 and March 31, 2021.
- 67. The Company has not undertaken securitisation of loans during the financial year ended March 31, 2022 and March 31, 2021. The Company has not sponsored any SPVs during the current and previous year, and there is no outstanding amount of securitised assets as a result of any such sponsorships.
- 68. The company has not disbursed any loans against security of gold.
- 69. The Company has no exposure in capital market in the current financial year and previous financial year.
- 70. The Company has no transactions/exposures in forward rate agreement/interest rate swap in the current financial year and previous financial year.
- 71. The Company has no transactions/exposures in derivatives in the current financial year and previous financial year.
- 72. The company has not witnessed/reported any instances of fraud in the current financial year and previous financial year.



- 73. The company has not purchased/sold non performing financial assets from other Housing Finance Companies in the current financial year and previous financial year.
- 74. The Company has not sold any financial assets to Securitisation/Reconstruction Company for assets reconstruction in the current financial year and previous financial year.
- 75. The Company has not exceeded single borrower limit and group borrower limit as set by regulator during current financial year and previous financial year.
- 76. The Company has not made advances against intangible collaterals in the current financial year and previous financial year.
- 77. The Company is not registered with any other financial regulator.
- 78. There is no financing of the parent company's products during the current financial year and previous financial year.
- 79. The Company did not have any overseas assets as at March 31, 2022 and as at March 31, 2021.

80. Penalties

Rs. in Lakhs

Particulars	Year ended March 31, 2022	Year ended March 31, 2021
National Housing Bank	-	0.06

National Housing Bank, through its letter dated July 20, 2020, levied a penalty of Rs. 5,000 plus Goods and Service tax of Rs. 900 on the Company for non-compliance of Para 27(A) of Housing Finance Companies (NHB) Direction 2010.

- 81. No adverse remarks were levied by National Housing Bank and Reserve Bank of India during current financial year and previous financial year.
- 82. The accounting policies regarding key areas of operations are disclosed as note 3 to the financial statements.
- 83. There have been no instances except for interest on non-performing loans in which revenue recognition is postponed pending the resolution of significant uncertainties.
- 84. Details of all material transactions with related parties are disclosed in note 42 of financial statements.
- 85. Refer to the Management Discussion and Analysis report for the management related disclosures.
- 86. No Remuneration to Directors has been paid during the current financial year and previous financial year.
- 87. There are no prior period items that have impact on the current financial year's and previous financial year's profit and loss.
- 88. The Company does not have any benami property in its name. No proceedings have been initiated or are pending against the company for holding any benami property under the Benami Transactions (Prohibition) Act, 1988 (45 of 1988) and rules made thereunder.
- 89. The Company has not been declared as wilful defaulter by any bank, financial institution, government, any government authority or any other lender during the current financial year and previous financial year.



- 90. The Company has not undertaken any transactions with companies struck off under section 248 of Companies Act, 2013 or section 560 of the Companies Act, 1956.
- 91. No charges or satisfaction are pending to be registered with ROC beyond the statutory period.
- 92. Compliance with number of layers of companies is not applicable since the Company does not have any subsidiary.

93. Disclosure of Ratios:

S.No	Particulars	Numerato	r (Rs. In L	akhs)	Denominat	or (Rs. In]	Lakhs)	Rat	io
		Particulars	2021-22	2020-21	Particulars	2021-22	2020-21	2021-22	2020-21
(a)	Liquidity coverage ratio	High Liquid Assets	97.96	121.43	High Liquid Liabilities	43.59	62.30	2.25	1.95
(b)	Debt –Equity Ratio	Total Debt (Borrowing + Debentures)	30043.63	29774.13	Shareholder's Equity	29849.82	28544.48	1.01	1.04
(c)	Total debts to total assets	Total Debt (Borrowing + Debentures)	30043.63	29774.13	Total Assets	61784.68	60651.92	0.49	0.49
(d)	Operating margin	Profit before tax	1619.38	2213.27	Total Income	6535.21	5816.22	24.78%	38.05%
(e)	Net profit margin	Profit after tax	1283.01	1768.27	Total Income	6535.21	5816.22	19.63%	30.40%
(f)	Gross stage 3 loans to gross loans	Gross stage 3 loans	528.59	364.72	Gross Loans outstanding	49131.28	45122.48	1.08%	0.81%
(g)	Net stage 3 loans to net loans	Gross NPA less NPA Provision	302.48	205.86	Sum of Stage 1,2,3 Loans Less Stage 3 Provision	48905.37	44964.15	0.62%	0.46%

Reason for change in ratios by more than 25%:

(a) Operating margin (% change: 34.88%):

Due to prevailing COVID-19 situations & nationwide lockdown throughout the country in earlier months of F.Y 2021-22, there has been a temporary impact on the repayment ability of the customers which has impacted income. Further, due to expansion of business at several new locations (within India), there has been an increase in total expenses made by the company which has resulted in decrease of profit.

(b) Net profit margin (% change : 35.43%)

Due to prevailing COVID-19 situations & nationwide lockdown throughout the country in earlier months of F.Y 2021-22, there has been a temporary impact on the repayment ability of the customers which has impacted income. Further, due to expansion of business at several new locations (within India), there has been an increase in total expenses made by the company which has resulted in decrease of profit.

(c) Gross stage 3 loans to gross loans (% change: 33.33%):

Due to prevailing COVID-19 situations & nationwide lockdown throughout the country in earlier months of F.Y 2021-22, there has been a temporary impact on the repayment ability of the customers which has resulted in increase of the Gross non-performing assets.

(d) Net stage 3 loans to net loans (% change : 34.78%)

Due to prevailing COVID-19 situations & nationwide lockdown throughout the country in earlier months of F.Y 2021-22, there has been a temporary impact on the repayment ability of the customers which has resulted in increase of the Gross non-performing assets.



- 94. No Scheme of Arrangements has been approved by the Competent Authority in terms of sections 230 to 237 of the Companies Act, 2013
- 95. (i) The Company has not advanced or loaned or invested funds (either borrowed funds or share premium or any other sources or kind of funds) to any other person(s) or entity(ies) including foreign entities (intermediaries) with the understanding that the intermediary shall:
 - (a) Directly or indirectly lend or invest in other persons or entities identified in any manner whatsoever by or on behalf of the company (Ultimate Beneficiaries) or
 - (b) Provide any guarantee, security or the like to or on behalf of the ultimate beneficiaries
- (ii) The Company has not received any fund from any person(s) or entities (ies), including foreign entities (Funding Party) with the understanding (whether recorded in writing or otherwise) that the company shall
 - (a) Directly or indirectly lend or invest in other persons or entities identified in any manner whatsoever by or on behalf of the company (Ultimate Beneficiaries) or
 - (b) Provide any guarantee, security or the like to or on behalf of the ultimate beneficiaries
- 96. There is no income surrendered or disclosed as income during the year in tax assessments under the Income Tax Act, 1961(such as search or survey), that has not been recorded in the books of account.
- 97. The Company has not traded or invested in Crypto or Virtual Currency during the year.
- 98. Previous financial year figures have been reclassified/regrouped/restated to conform to current financial year's classification.

As per our report of even date For Manubhai & Shah LLP Chartered Accountants ICAI Firm Reg. No. 106041W/W100136 For and on behalf of the Board of Directors of KIFS Housing Finance Limited

sd/-CA. Laxminarayan P. Yekkali Partner M. No. 114753

Rajesh P. KhandwalaChairman and Managing Director
DIN: 00477673

sd/-

Padmanabh Vora Director DIN: 00003192

sd/-

sd/-

Tejal Gala

Company Secretary M. No. ACS-54456

Place: Mumbai Date: May 27, 2022 Place: Mumbai Date: May 27, 2022



Annexure -1

Schedule to the Balance Sheet of the Housing Finance Company as required under Master Direction – Non-Banking Financial Company – Housing Finance Company (Reserve Bank) Directions, 2021

Liabilities side

Rs. in Lakhs

Sr. No	Particulars	Total Amount Outstanding	Amount Overdue
1)	Loans and Advances availed by the non- banking financial company inclusive of interest accrued thereon but not due	Outstanding	Overdue
a)	Debentures:		
	- Secured	3,899.55	-
	- Unsecured	-	-
	(other than falling within the meaning of public deposits*)		
b)	Deferred Credits	-	-
c)	Term Loans	22,840.88	-
d)	Inter-corporate loans and borrowing	-	-
e)	Commercial Paper	-	-
f)	Loans repayable on demand from banks	3,303.20	-
g)	Sub ordinate debt	-	-
h)	Working capital facility	-	-

Assets side Rs. in Lakhs

-		Rs. in Lakh
Sr.	Particulars	Amount
No	Break-up of Loans and Advances including bills receivables [other than those	Overdue
2)	included in (4) below]:	
a)	Secured	48,254.26
b)	Unsecured	-
3)	Break up of Leased Assets and stock on hire and other assets counting towards	
•	AFC activities:	
I)	Lease assets including lease rentals under sundry debtors :	
	a) Financial Lease	-
	b) Operating Lease	-
II)	Stock on hire including hire charges under sundry debtors:	
	a) Assets on hire	-
	b) Repossessed Assets	-
III)	Other loans counting towards AFC activities:	
	a) Loans where assets have been repossessed	-
	b) Loans other than (a) above	-
4)	Break- up of Investments:	
	Current Investments	
I)	Quoted	
I)	Shares	
	a) Equity	-
	b) Preference	-
II)	Debenture and Bonds	-
III)	Units of Mutual Funds	7,799.03
IV)	Government Securities	-
V)	Others	-
II)	Unquoted	
I)	Shares	
	c) Equity	-
	d) Preference	-
II)	Debenture and Bonds	-
III)	Units of Mutual Funds	-
IV)	Government Securities	-
V)	Others	-



Sr. No	Particulars	Amount Overdue
	Long Term Investments	
I)	Quoted	
I)	Shares	
	e) Equity	-
	f) Preference	-
II)	Debenture and Bonds	-
III)	Units of Mutual Funds	-
IV)	Government Securities	-
V)	Others	-
II)	Unquoted	
I)	Shares	
	g) Equity	-
	h) Preference	-
II)	Debenture and Bonds	-
III)	Units of Mutual Funds	-
IV)	Government Securities	-
V)	Others	-

Borrower group-wise classification of assets financed as in (2) and (3) above:

Rs. in Lakhs

Category	Amount of Net Provision			
Category	Secured	Unsecured	Total	
Related Parties				
a) Subsidiaries	-	-	-	
b) Companies in the same group	-	-	-	
c) Other Related Parties	-	-	-	
Other than related parties	48,254.26	-	48,254.26	
Total	48,254.26	-	48,254.26	

Investor group-wise classification of all investments (current and long term) in shares and securities (both quoted and unquoted): $_{ m Rs.\ in\ Lakhs}$

Category	Market Value/Break up or Fair Value or NAV	Book Value (Net of Provisions)
Related Parties		
a) Subsidiaries	-	-
b) Companies in the same group	-	-
c) Other Related Parties	-	-
Other than related parties	7,799.03	7,799.03
Total	7,799.03	7,799.03

Other Information Rs. in Lakhs

Particulars	
Gross Non- Performing Assets	
a) Related Parties	-
b) Other than related parties	528.59
Net Non- Performing Assets	
c) Related Parties	-
d) Other than related parties	302.48
Assets acquired in satisfaction of Debts	-



5. To provide security by way of Pledge, Hypothecation, Mortgage, Lien and/or charge in such form or manner on all or any movable or immovable property of the Company under Section 180 (1) (a)

To consider and, if thought fit, to pass the following resolution as a Special Resolution:-

"RESOLVED THAT pursuant to Section 180 (1) (a) of the Companies Act, 2013 and Rules made there under (including any statutory modification(s) or re-enactment(s) thereof, for the time being in force), the consent of the members of the Company is hereby accorded to the Board of Directors of the Company to provide security by way of pledge, hypothecation, mortgage, lien and/or charge in such form and manner and with such ranking and at such time and on such terms as the Board of Directors may determine, on all or any of the immovable and/or movable properties of the Company (including but not limited to fixed assets, current assets, shares and other investments held by the Company, all intangible property, rights and benefits under all contracts and agreements entered into by the Company and the monies of, long term receivables of and the loans and advances made by the Company, both present and future, and/or the whole or substantially the whole of the undertaking or any part of the properties of the Company wheresoever situated, together with the power to takeover the management of the business and the concern of the Company, on such terms and conditions and at such time or times and in such form or manner as the Board of Directors may deem fit, to or in favour of national/international financial institutions or banks or trustees for the bond/debenture holders (in case of issue of bonds or debentures) etc. (herein after referred as "the Lenders" to secure any term loans or cash credit facilities or debentures or bond or such other credit facilities obtained/to be obtained from any of the Lenders together with interest, compound interest, additional interest, liquidated damage(s), commitment charges, premia on prepayment or on redemption, cost, charge(s), expenses and all other monies payable by the Company to such Lenders subject to aggregate amount of such credit facilities not exceeding Rs. 1000 crore.

RESOLVED FURTHER THAT the Board of Directors, Chief Financial Officer and Company SecretaryoftheCompanybeandareherebyauthorizedseverallytodoallsuchacts,deeds,mattersand things as may be considered necessary, desirable or expedient to give effect to this Resolution."

6. To consider and approve conversion of Loan into Equity under Section 62(3).

To consider and, if thought fit, to pass the following resolution as a Special Resolution:-

"RESOLVED THAT pursuant to the provisions of Section 62(3) and other applicable provisions, if any,oftheCompaniesAct,2013(including any statutory modification or re-enactment thereof, for the time being in force), the rules framed thereunder and in accordance with the Memorandum of Association and Articles of Association of the Company, the consent of the members of the Company be and is hereby accorded to the Lender(s) to convert all or part of outstanding amounts under the Facility to be extended, into fully paid-up equity shares (carrying voting rights) of the Company at a permissions and sanctions of appropriate authorities, wherever required, and (iii) applicable laws subject to the approval of members of the Company.



NOTICE IS HEREBY GIVEN THAT THE 7TH ANNUAL GENERAL MEETING (AGM) OF THE MEMBERS OF KIFS HOUSING FINANCE LIMITED WILL BE HELD AT A SHORTER NOTICE ON WEDNESDAY, AUGUST 10, 2022 AT 3.30 PM AT THE CORPORATE OFFICE OF THE COMPANY AT C - 902, LOTUS CORPORATE PARK, GRAHAM FIRTH COMPOUND, WESTERN EXPRESS HIGHWAY, GOREGAON (EAST), MUMBAI – 400063., TO TRANSACT THE FOLLOWING BUSINESS

ORDINARY BUSINESS:

- 1. To receive, consider, approve and adopt the Audited Financial Statements of the Company for the quarter and year ended March 31, 2022, including the Audited Balance Sheet as at March 31, 2022 and the Statement of Profit and Loss for the year ended on that date and the Reports of the Board of Directors and Auditors thereon.
- 2. <u>To consider re-appointment of Smt. Purvi Bhavsar (DIN: 02102740), Non-Executive Director who</u> retires by rotation and, being eligible, offers herself for re-appointment.
- 3. To fix remuneration of Statutory Auditor of the Company for the FY 2022-23

To consider and, if thought fit, to pass the following resolution as an Ordinary Resolution:-

"RESOLVED THAT, in accordance with the provisions of Section 142 of the Companies Act, 2013, the remuneration payable to M/s. Manubhai & Shah LLP, Chartered Accountants, having Firm Registration No. 106041W/W100136, Statutory Auditors of the Company, for conducting the statutory audit, tax audit and audit of internal financial controls of the Company for the financial year 2022-23 shall be fixed by the Board of Directors and mutually agreed by the Statutory Auditors of the Company."

SPECIAL BUSINESS:

4. To approve borrowing limits under Section 180(1)(c) of the Companies Act, 2013

To consider and, if thought fit, to pass the following resolution as a **Special Resolution:-**

"RESOLVED THAT pursuant to Section 180(1)(c) of the Companies Act, 2013 and Rules made there under (including any statutory modification(s) or re-enactment(s) thereof, for the time being in force), consent of the members of the Company be and is hereby accorded to the Board of Directors of the Company for borrowing by way of loans or debentures (whether secured or unsecured), bonds, deposits, fund based, non-fund based or in any other manner for the purpose of business of the Company any sums or sums of money whether in Indian or foreign currency from time to time from any bank(s) or any financial institutions or any other institution(s), firm(s), body corporate(s) or other person(s) or from any other source in India or outside India whomsoever from time to time with or without security and upon such terms and conditions as the Board of Directors of the Company may deem fit and expedient for the purpose of the business of the Company, notwithstanding, that the monies to be borrowed, together with the monies already borrowed by the Company and remaining undischarged at any given time (apart from the temporary loans obtained from the Company's bankers in the ordinary course of business) may exceed the aggregate of the Company's paid-up share capital, free reserves and securities premium, provided that the total amount so borrowed/to be borrowed by the Company (apart from the temporary loans obtained from the Company's bankers in the ordinary course of business) and outstanding at any given time shall not at any time exceed Rs. 1000 crore (Rupees One Thousand crore Only).

RESOLVED FURTHER THAT the Board of Directors, Chief Financial Officer and Company Secretary of the Company be and are hereby severally authorized to do all such acts, deeds, matters and things as may be considered necessary, desirable or expedient to give effect to this Resolution."



RESOLVED FURTHER THAT the board of directors (the "**Board**") be and is hereby authorized to offer, issue and allot fully paid-up equity shares (carrying voting rights) of the Company to the Lender(s), in accordance with applicable laws, in furtherance of the aforesaid resolution.

RESOLVED FURTHER THAT for the purpose of giving effect to the aforesaid resolutions and the conversion rights of the Lender(s) pursuant to the proposed Facility Agreement to be executed by the Company, the Board, be and is hereby authorised to do all such acts, deeds, matters and things as the Boardmayinitsabsolutediscretiondeemnecessary,properordesirable,tocreate,offer,issueandallot the aforesaid shares of the Company, to dematerialize the said shares, to convert the outstanding obligations of the Company into fully paid-up equity shares (carrying voting rights) of the Company, and to resolve and settle any question, difficulty or doubt that may arise in this regard and to do all such other acts, deeds, matters and things in connection or incidental thereto as the Board in its absolute discretion may deem fit, without be in grequired to seek any further consent or approval of the members or otherwise, and to that end and intent the members shall be deemed to have given their approval thereto expressly by the authority of this resolution.

RESOLVED FURTHER THAT the Company do file this resolution and make any other filings required under the Companies Act, 2013 (or Companies Act, 1956, wherever applicable), with the concerned Registrar of Companies and other statutory/governmental authorities as may be required within the time prescribed by law therefore and undertake any other registration requirements (as may be required).

RESOLVED FURTHER THAT a certified true copy of this resolution be furnished to the Lender/its agents / its trustee, as may be required, under the signatures of any one of the Directors of the Company, Chief Financial Officer or Company Secretary of the Company."

By Order of the Board of Directors for KIFS Housing Finance Limited,

sd/-

Rajesh khandwala Chairman & Managing director DIN:00477673

Place: Mumbai

Date: August 05, 2022



NOTES:

- 1. The Explanatory Statement as required under section 102 of the Companies Act, 2013 in respect of items of Special Business is annexed hereto and forms part of this notice. Further, additional information with respect to item no. 2 as required under Secretarial Standards-2 on General Meetings, is annexed hereto and forms part of this notice.
- 2. Members are requested to produce/handover the enclosed attendance slip duly signed as per the specimen signature recorded with the Company for admission to the meeting venue. In all correspondences with the Company, Members are requested to quote their account/folio numbers.
- 3. A MEMBER ENTITLED TO ATTEND AND VOTE AT THE MEETING IS ENTITLED TO APPOINT A PROXY TO ATTEND AND VOTE ON A POLL INSTEAD OF HIMSELF/HERSELF AND THE PROXY NEED NOT BE A MEMBER OF THE COMPANY. The instrument appointing the proxy in Form MGT-11 annexed hereto, in order to be effective, should reach the registered office of the Company duly filled, stamped and signed at least 48 hours before the time of commencement of the meeting.
- 4. A person can act as a proxy on behalf of Members not exceeding fifty and holding in the aggregate not more than ten percent of the total share capital of the Company carrying voting rights. A Member holding more than ten percent of the total share capital of the Company carrying voting rights may appoint a single person as proxy and such person shall not act as a proxy for any other Member. Proxies submitted on behalf of limited companies, societies, etc., must be supported by an appropriate resolution/ authority as applicable. The Proxy-holder shall prove his identity at the time of attending the Meeting.
- 5. A member desirous of inspecting the proxies received by the Company is requested to forward his/her request in writing at least three days before the commencement of the meeting. The proxy register will be made available for inspection by the member entitled to vote, during the period beginning twenty-four hours before the time fixed for the commencement of the meeting and ending with the conclusion of the Meeting i.e. between 09.00 a.m. to 06.00 p.m. during such period.
- 6. Members are requested to notify immediately any change in their contact details and address to the Company by emailing at secretarial@kifshousing.com
- 7. Register of Directors and Key Managerial Personnel and their Shareholding maintained under Section 170 of the Companies Act, 2013 as well as the Register of Contracts or Arrangements in which Directors are interested maintained under Section 189 of the Companies Act, 2013 will be made available for inspection by the Members at AGM.
- 8. The Members will be allowed to pose questions during the course of the Meeting. The queries can also be given in advance at secretarial@kifshousing.com
- 9. Corporate members intending to appoint their authorized representatives to attend the Meeting are requested to submit to the Company a certified copy of the Board Resolution authorizing their representatives to attend and vote on their behalf at the AGM.
- 10. All the documents referred to the in Notice and Explanatory Statement are open for inspection by the members at the registered office of the Company on all working days during business hours and will also be available at the request by a member of the Company.
- 11. The Notice calling the AGM has been uploaded on the website of the Company at https://www.kifshousing.com/.



EXPLANATORY STATEMENT IN RESPECT OF THE SPECIAL BUSINESS PURSUANT TO SECTION 102 OF THE COMPANIES ACT, 2013:

Agenda Item No. 4 & 5

The members of the Company at its previous Annual general Meeting held on July 01, 2021, had approved by way of a Special Resolution under Section 180(1)(c) of the Companies Act, 2013, borrowing limits over and above the aggregate of paid up share capital and free reserves of the Company provided that the total amount of such borrowings together with the amounts already borrowed and outstanding at any point of time shall not be in excess of Rs. 1000 crore (Rupees One Thousand crore) for the FY 2021-2022.

However the borrowings of the Company for the FY 2021-2022 has yet not reached the limit and the Company would continue to borrow funds to meet the increased business volumes and growth of the Company, thus it is necessary that the borrowing powers shall remain same so as to match the business targets.

The Board of Directors of a Company shall not, except with the consent of Company by Special Resolution borrow money together with the money already borrowed, if any (apart from temporary loans obtained from the Company's bankers in the ordinary course of business), exceeding the aggregate of the paid up capital and its free reserves as per the provisions of Section 180(1)(c) of the Companies Act, 2013 ("the Act") and its rules thereunder.

Hence, the consent of the Members is therefore sought to pass Special Resolution under Section 180(1) (c) of the Act, as set out in item no. 4 of the notice, to enable the Board of Directors to borrow monies and inter alia, authorized the Board to secure its borrowing by way of mortgage / charge on the assets of the Company, which shall not exceed the maximum limit prescribed by Reserve Bank of India i.e. 12 times of Net Owned Fund or a sum of Rs. 1000 crore, whichever is less, subject to RBI Directions for the FY 2022 - 2023.

In order to facilitate securing the borrowing made by the Company, it would be necessary to create charge on the assets or whole or part of the undertaking of the Company. Section 180(1)(a) of the Companies Act, 2013 provides for the power to sell, lease or otherwise dispose of the whole or substantially the whole of the undertaking of the Company subject to the approval of members in the General Meeting.

None of the Directors, Key Managerial Personnel or their relatives are interested, except to the extent of their equity shareholding in the company or has any concern or interest in respect of the above mentioned Special Resolution.

The Board recommends the **Special Resolution** as per the accompanying Notice, for approval by the Members of the Company.

Agenda Item No. 6

The Company will be granted a Loan by the Lenders enabling the company run its operation besides restructuring the existing debt in line with the debt repayment capability of the Company.

A Facility Agreement will be executed with the lender, which, inter alia, contains a clause that in case of default of payment of any dues to the Lenders in accordance with the terms of the above Agreement or failure by the promoters for timely payment of moneys and continuance of the same, the Lenders can exercise various rights as a consequence of event of default including exercise of their rights of conversion of debt into equity called as 'Conversion Right'. It is also agreed that the Lenders shall reserve the right to sell equity shares to any person without limitation, under applicable laws.

By Order of the Board of Directors for KIFS Housing Finance Limited,

sd/-

Rajesh khandwala Chairman & Managing director DIN:00477673

Place: Mumbai Date: August 05, 2022



ADDITIO

ADDITIONAL INFORMATION AS REQUIRED UNDER SECRETARIAL STANDARDS-2

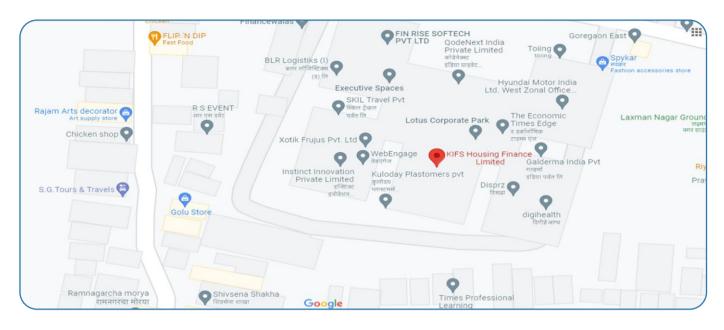
Agenda Item No. 2

Name of the Director	Smt. Purvi Bhavsar		
Designation	Non-Executive Director		
Date of Birth/Age	09-06-1973/ 48 years		
DIN	02102740		
Date of First appointment on the Board	March 4, 2016 as a Non-Executive Director of the Company		
Qualification	Bachelor of Commerce		
Experience	 Career banker with more than 27 years of experience in banking and financial services, Has worked across various functions including corporate finance, treasury management, Retail banking and distribution, agriculture credit and priority sector and microfinance during his banking career, Has been associated as a microfinance practitioner and also been involved with some pioneering work in the banking correspondent space, Chartered Accountant, Cost Accountant and a qualified Certified Financial Planner (CFP). 		
Shareholding in the Company	0.10001 %		
Number of Board Meetings attended during the year	04		
Chairperson/ Membership of Committees of other Company	Pahal Financial Services Limited		
	Audit Committee, Member		
	Finance Committee, Member		
	Stakeholder Relationship Committee, Member		
Directorships held in other Company as on date	Pahal Financial Services Private Limited		
	Suyash Advisory LLP		
	Sprinkle Advisors LLP		
Terms and conditions of appointment/re-appointment	Appointed as a Non-Executive of the Company w.e.f. March 04, 2016, liable to retire by rotation.		
	Remuneration sought to be paid: Sitting fees INR 10,000/-Board Meeting and per Committee Meeting.		
	Sitting fees for attending Board Meetings and Committee Meetings during the Financial Year 2021-22 - INR 70,000/-		



ROUTE MAP FOR ANNUAL GENERAL MEETING

Address: C - 902, Lotus Corporate Park, Graham Firth Compound, Western Express Highway, Goregaon (East), Mumbai – 400063





ATTENDANCE SLIP

KIFS HOUSING FINANCE LIMITED

CIN: U65922GJ2015PLC085079

Registered office: B-81, Pariseema Complex, C. G. Road, Ellisbridge, Ahmedabad – 380006, Gujarat

7th Annual General Meeting

Registered Folio No. / DP ID No. Client ID No.:	
Number of Shares held:	
I certify that I am a member / proxy for the member(s) of	the Company.
I hereby record my presence at the 7 th Annual G Wednesday, August 10, 2022 at 3.30 pm at the cor Corporate Park, Graham Firth Compound, Wester 400063.	porate office of the Company at C - 902, Lotus
Name of the Member / Proxy	Signature of the Member / Proxy



Form No. MGT-11

Proxy form

[Pursuant to Section 105(6) of the Companies Act, 2013 and Rule 19(3) of the Companies (Management and Administration) Rules, 2014]

KIFS HOUSING FINANCE LIMITED

CIN: U65922GJ2015PLC085079

Registered office: B-81, Pariseema Complex, C. G. Road, Ellisbridge, Ahmedabad – 380006, Gujarat

Name of the Member(s):	
Registered address:	
E-mail Id:	
Folio No/ Clint Id:	
DP ID:	
I/ We being the member of, holdingshares, hereby appoint 1. Name:, Address: E-mail Id: Signature:, or failing him 2. Name:,	
Address: E-mail Id: Signature:,	

as my/our proxy to attend and vote (on a poll) for me/us and on my/our behalf at 7th Annual General Meeting of members of the Company, to be held on Wednesday, August 10, 2022 at 3.30 pm at the corporate office of the Company at C - 902, Lotus Corporate Park, Graham Firth Compound, Western Express Highway, Goregaon (East), Mumbai – 400063 and at any adjournment thereof in respect of such resolutions as are indicated below:

Resolution No.

Sr. No	No Nature of Resolutions	
	ORDINARY RESOLUTIONS	
1.	To receive, consider, approve and adopt the Audited Financial Statements of the Company for the quarter and year ended March 31, 2022, including the Audited Balance Sheet as at March 31, 2022 and the Statement of Profit and Loss for the year ended on that date and the Reports of the Board of Directors and Auditors thereon.	
2.	To consider re-appointment of Smt. Purvi Bhavsar (DIN: 02102740), Non-Executive Director who retires by rotation and, being eligible, offers herself for re-appointment.	
3.	To fix remuneration of Statutory Auditor of the Company for the FY 2022-23	



Sr. No	Nature of Resolutions	Voting (Asset or Dissent)
SPECIA	L RESOLUTIONS:	
4.	To approve borrowing limits under Section 180(1)(c) of the Companies Act, 2013.	
5.	To provide security by way of Pledge, Hypothecation, Mortgage, Lien and/or charge in such form or manner on all or any movable or immovable property of the Company under Section 180 (1) (a).	
6.	To consider and approve conversion of Loan into Equity under Section 62(3).	

Signed this.	 day of	 2022

Affix Revenue Stamp

Signature of Shareholder

Signature of Proxy holder(s)

Note:

- This form of proxy in order to be effective should be duly completed, signed, stamped & deposited at the Registered Office of the Company, not later than FORTY-EIGHT HOURS before the commencement of the aforesaid meeting.
- It is optional to indicate your preference. If you leave the 'for', 'against' and 'abstain' column blank on all/any resolutions, your Proxy(ies) will be entitled to vote on Poll (if taken) in the manner as he/she thinks fit.